




YOUR TOUGHEST OPPONENT SHOULDN'T BE THE RULEBOOK



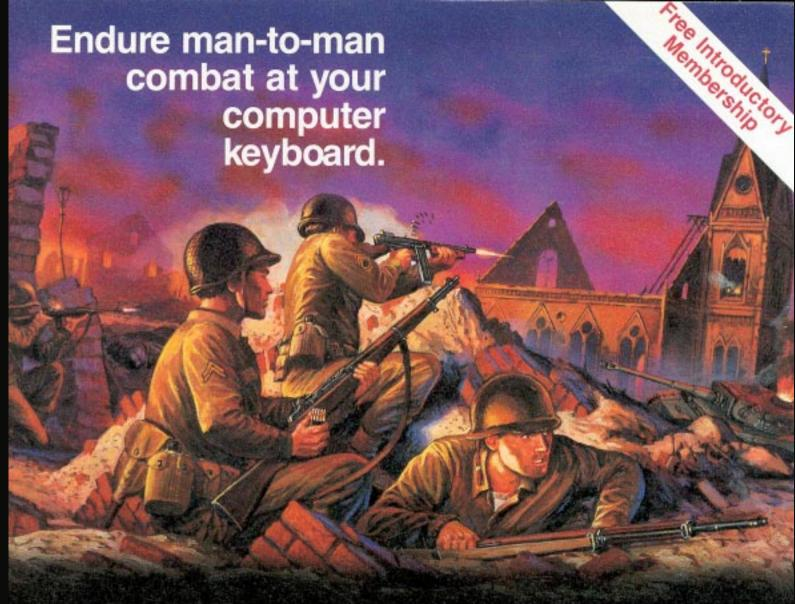
were on your side. Introducing
ADVANCED DUNGEONS & DRAGONS*
2nd Edition game system, the revised.
player-friendly edition of the world's most popular role-playing game.

After 15,000 letters, years of research, and many hours of playtesting, the game system you've been waiting for is here. We've revised our handbooks to be more concise and better indexed. Awkward mechanics have been cleaned up, and rule changes have been made to improve play. Revised tables, charts, and stats make for a smoother game, and powerful new graphics create vivid images for campaign play. In short, the best just got better.

But fear not, AD&D® 2nd Edition products are designed to improve your game. All AD&D 2nd Edition products are compatible with existing AD&D products.

So arm yourself with the new AD&D® 2nd Edition Player's Handbook. With what's in store for you on your journey, the last thing you need is another opponent.

The AD&D 2nd Edition Player's Handbook is available at your local toy, book, or hobby shop. Pick up your copy today!



Play the SNIPER!™ multi-player war game on CompuServe. Now you can defend territory from enemy siege through an electronic version of TSR's SNIPER!™ war game, on the CompuServe Information Service.

Whether you're an unprotected American under German sniper fire, or a French squad leader advancing men through an enemy-held village, you'll demonstrate the most sophisticated military tactics through your computer.

Witness war from a foxhole level.

Recreate the unpredictable, explosive flow of combat in World War II. Choose one of several scenarios for each simulation. All you need is a personal computer with a modern.

Right now, you can become a CompuServe member through this special introductory offer. You'll get a \$15 usage credit to explore the SNIPER! Multi-Player War Game, along with CompuServe's other online services.

Just call 800-848-8199, ask for Representative 94, and request your free Introductory Membership. If you're already a CompuServe member, just enter GO SNIPER at any ! prompt.



SNIPERI and the TSR logo are trademarks owned by and used under license from TSR. Inc. The SNIPER! product on CompuServe is copyright. 1989, CompuServe Incorporated and copyright. 1989 TSR, Inc. All Rights Reserved.



FANNTIASY BYATTILE



WARHAMMER FANTASY BATTLE is the world's most popular fantasy tabletop game. This profusely-illustrated hardback book tells you everything you need to assemble armies of 28mm scale miniatures and fight fantasy battles with them including magic, Orcs, Elves, Dwarfs and the terrible forces of Chaos. A battle can be as large or as small as you like - from small skirmishes with thirty or so per side to epic campaigns featuring thousands of troops and fought over several days.

Warhammer Fantasy Battle is more than just a game; it is a range of connected hobbies. Aside from the challenges and tensions of the battles themselves, there is the fascination and satisfaction of collecting and painting armies of Citadel miniatures, modelling and conversion, constructing buildings and other terrain features for battlefields, and running campaigns and competitive leagues with fellow Warhammer Fantasy Battle gamers. Most areas now have clubs where Warhammer Fantasy Battle is played, and further information is available from all Games Workshop shops.





WARHAMMER ARMIES is one of our most popular publications. This hardback book contains the official army lists for Worhammer Fantasy Battle, from which players can choose the component elements of armies for all the major races in the game. Each illustrated list is carefully designed to reflect the nature of a particular race, its style of flighting and the type of allies and mercenaries on which it can draw.







WARHAMMER SIEGE adds an extra dimension to Werhammer Fentasy Bettle and Werhammer 40,000 games with its detailed rules for fortifications and sieges. It is fully compatible with Citade's Mighty Fortsess, and has an extensive section on castle layouts and modelling. Siege machines, seppers, supplies, stanvation and room-to-room fighting are all cowered, as well as distinctively fantasy elements such as magic and flying creatures. There is also a complete, ready-to-play siege battle to get you started.

CITADEL MINIATURES

CITADEL MINIATURES produce over a hundred finely-crafted new figures each month, both for Werhammer Fantasy Battle and for Games Workshop's other hobby games. Citadel's range of many thousands of figures are universally used for all roleplay and combet games, but each model is specifically designed to be compatible with

the Warhammer Fantasy Battle, Warhammer Fantasy Rolepley and Warhammer 40,000 game systems.

Citadel's blister pack ranges include

- * Fighters * Elves * Dwarfs
- * Orcs * Goblins * Undead * Monsters * Realm of Chace
- * Skaven










PLASTIC MINIATURES, moulded in high-impact styrene to the same high standards as Citadel's metal ministrates, are an economical and popular way to build up the rankaged and a Warhammer Fastasy Battle army. When painted, these fine quality plastic miniatures are indistinguishable from their metal counterparts, and they offer enormous scope for conversion and modelling work. Massive expansions are planned to the ranges of plastic miniatures.









BOXED SETS ofter a winderlange of 'special' units for Werhammer Partising Petrils entries, se well as larger monations such as Dragons and Wyseen. The Machinese of Destruction range ofters a variety of war machines and crews, while Registering of Rendews are complete highling units. The major races of Werhammer Fernsary Battle are fully represented in each range.



WARHAMMER TOWNSCAPE contains 38 full-colour card building lists designed for use in Warhammer Fentasy Battle games. There is a wide range of buildings of all sizes, from tonts to a town hall and from a wooden bridge to a watermil.



THE MIGHTY FORTRESS is a detailed model fortification specially designed for use with the Warhammer Slege rules. Moulded in high-density expended polystyrene with a full complement of plastic gates, doors and other accessories, it can be laid out in a number of ways for a variety of slege battles, and offers almost endless possibilities for conversion and modelling.



WHITE DWARF is Games Workshop's monthly magazine, containing a wealth of information on Warhamose Feature Battle and Games Workshop's other holds game systems. As well as full details of the literal Clades Ministrator releases, White Dwarf features supplementary rules, hints on modelling and pointing, and news and previews of forthcoming supplements.



THE CITADEL CATALOGUE, packed with a vast selection of Citadel Ministrees' enormous range, comes in a series of volume punched for storage in a ring-binder. Monthly update sheets are shellable by post or in White Dwarf mapagine. IN THE WORKS - Games Workshop's fentasy worlds are constantly expanding and developing, and Werhammer Fentasy Bettle is no exception. At the time of writing, Games Workshop staff are working on the following products of particular interest to Warhammer Fentasy Bettle games:

Empires - a complete campaign system in which players build their own fantasy armies and empires.

Plastic Miniatures - further sets of plastic fantasy miniatures are currently being tooled. The first set - Warriors of Chaos - is expected to be available soon.

Epic Battles - a completely new system for fighting immense battles in the Warhammer Fantasy world. This will be a major release in 1989. Warhammer Fantasy Battle products are available from all Games Workshop shops and specialist stockists, and from better toy and hobby shops everywhere. In the event of difficulty, or for further details of our latest releases, send a stamped, self-addressed envelope to the appropriate address below:

Games Workshop Ltd. Chewton Street, Hiltop, Eastwood, Nottingham NG16 3HY.

US customers please write to:

Games Workshop US. 1220 Key Highway, Baltimore. Maryland 21230.



Copyright © 1968 Genes Workshop Ltd. All rights reserved.



Issue # 145 Vol. XIII, No. 12 May 1989

> Publisher Mike Cook

Editor Roger E. Moore

Associate editor Robin Jenkins Fiction editor Barbara G. Young

Editorial assistant Kimberly J. Walter

> Art director Lori Svikel


Paul Hanchette Betty Elmore Gaye O'Keefe Angelika Lokotz

Subscriptions Usanet L. Winters S

U.S. Advertising Sheila Gailloreto

U.K. correspondent Christopher Christou

U.K. advertisingKris Starr Jane Johnson





SPECIAL ATTRACTION

- 13 Halls of Glory:
 Building castles up—and tearing them down.
- **14** A Castle Here, A Castle There Daniel Salas
 If you have five minutes and some dice, you can have a new castle, too.
- **18** Holding Down the Fort Matt Iden "On Monday, all of your guards catch the flu. Some orcs show up on Tuesday just as your wizard resigns, and. . . ."
- **22** Strongholds Three Arthur Collins Why elven castles look like hills, and other details on fantasy forts.
- **28** Your Home Is Your Castle Patricia Cunningham-Reid Castles are hard enough to attack, but have you ever tried living in one?
- **36** Bazaar of the Bizarre J. Jasper Owens
 Call on a deva or 200 berserk quaggoths—all in the defense of your home!

OTHER FEATURES

- **44** The Role of Computers Hartley, Patricia, and Kirk Lesser Panning for gold is never easy (especially on your home computer).
- **60** The Role of Books John C. Bunnell Someone is killing the vampires, and the vampires want you to stop him.
- **68** Role-playing Reviews Jim Bambra It's A.D. 2301, and humanity has become an endangered species.
- **76** Through the Looking Glass Zoe Bell Hurst With a little color, you can turn lead into flesh and blood.
- **86** Cornwoman fiction by Steve Rasnic Tem
 Pride and arrogance, even in the Keeper of Death, go before a fall.

DEPARTMENTS

5 Letters 54 Gamers Guide 96 Dragonmirth 6 Forum 58 TSR Previews 102 SnarfQuest 10 Sage Advice 92 Convention Calendar

COVER

Among the many nice things about owning a fantasy castle is that you can decorate your driveway in any manner you like. Ken Widing's cover art for this issue shows a subtle "keep away!" message being displayed by one particularly reclusive castellan—and a knight brave enough to ring the doorbell anyway.



What did you think of this issue? Do you have a question about an article or have an idea for a new feature you'd like to see? In the United States and Canada, write to: Letters, DRAGON® Magazine, PO. Box 111, Lake Geneva WI 53147, U.S.A. In Europe, write to: Letters, DRAGON Magazine, TSR Ltd., 120 Church End, Cherry Hinton, Cambridge CB1 3LD, United Kingdom.

Designer shamans

Dear Dragon:

I would like to commend Joseph Clay on his excellent work on the article, "Hey, Wanna Be a Kobold?" in issue #141. But I have a question: What armor and weapons may a shaman and witch doctor use?

Vu Pham Costa Mesa CA

Shamans, as noted on page 42 of that article, use the same armor and weapons used by their deities and by their tribes. Thus an orcish shaman of Gruumsh (using the information on pages 97 and 125 in Legends & Lore) would wear black plate mail and would use a spear for the most part, but could also wear any other armor and weapon used by the tribe, as determined by the DM.

Witch doctors and tribal magic-users, however, must abide by the restrictions of the regular magic-user class regarding armor (i.e., no armor is allowed in order to cast magic-user spells). There may be no harm in allowing these spell-casters to use all the weapons normally allowed to humanoids within their tribes, however; as the level limits are generally quite low. This option is left to the DM.

Dear Dragon:

I was very pleased to see my article, "Orcs Throw Spells, Too!" in issue #141. I didn't realize it would be that long in print! The drawings were superb, especially the fire giant on page 28; Mr. Harper understood my conception of the silver-sword mark perfectly. Please thank him for his excellent illustrations.

Upon rereading the article, there are a few points I would like to address:

- 1. I didn't reiterate the information from Legends & Lore [page 90] addressing additional hit points for shamans and witch doctors. . . . Shamans gain 1-4 hp per level above the first; witch doctors gain 2-5 hp per level above 1/1, so long as their levels rise equally, and 1-4 hp per level when their shaman abilities surpass their magic-user sides.
- 2. On page 27, the first sentence of the last paragraph of the first column reads: "When gaining levels, these shamans must sacrifice the levels or hit dice of foes. . . ." It should read: "When gaining levels, these shamans must sacrifice 10 levels or hit dice of foes . . ."
- 3. On page 33, in the central column, someone started to number the few common rules that

apply to all witch doctors, but he didn't go past number 1. I can guess where the missing numbers might have gone: "2. These entities take a great deal of interest in their witch doctors. . . ." and "3. Finally, witch doctors may call upon divine aid from their deities. . . ."

These are minor points, but they might alleviate some confusion for readers.

Randal S. Doering San Francisco CA

Save the savant

Dear Dragon:

I loved the way the savant came out. Some errors got through, though:

On the first page, under "Explanation of skills," the text in the third sentence should read: "If the savant also possesses a specialty category in languages, he is then able to decipher the manuscript. . . . "

Regarding the sixth-level spell recall spell, the text in the first sentence of the Explanation/ Description should read: "This spell allows the savant to recast any previously cast savant spell of equal or lesser level." As an alternative, DMs can make this a seventh-level spell under the same parameters.

DMs concerned about the low cost for material transmutation in the alchemy skill (on page 20 of that issue) may increase the cost factor by 10 or even 100 in cases where the transmutation may increase the value of the original material by too much.

Vince Garcia Fresno CA

Lost miniatures

Dear Dragon:

In the "Coming Attractions" section of DRAGON issue #91, you told about upcoming DRAGONLANCE® metal miniatures (Set I). In the issues since then, there hasn't been any word about this or subsequent sets. I am unable to find these in any of the catalogs from miniatures companies and was wondering if you could tell me which company produces these miniature figures,

Michael Bimbo Kilmarnock VA

TSR, Inc., cancelled its plans to produce those particular miniatures; a few castings and prototypes of these figures exist, but they are rare in the extreme. David Sutherland and Dennis Kauth were the sculptors. However, Ral Partha Enterprises, Inc., now has the license for this line of figures. You can contact this company for further information by writing to it at: 5938 Carthage Court, Cincinnati OH 45212; or calling: (800) 543-0272 toll-free.

Rolls & roles

One of the criticisms of DRAGON® Magazine that we sometimes hear makes the point that there are too many "roll-playing" articles, as opposed to "role-playing" articles. In other words, many of the articles herein focus on basic game mechanics-new magical items, new monsters, new character classes, new spells, new rules, and so on. To that charge, I say, sure, we use a lot of "roll-playing" material. It's readily available from our contributors, and it's easily dropped into an ongoing game campaign. Everyone has a use for "roll-playing" articles.

However, "role-playing" articles—those that tell how to role-play characters well, how to be a game master, how to solve problems with players or game masters, and how to set up a believable campaign background—are hard to come by. We get a few good articles of this kind every year, and when we do, we buy them and print them.

But "role-playing" articles are also hard to write. The author must first have lots of gaming experience and knowledge, then be able to sort out some good ideas and techniques from all that, and *then* be able to write a useful and entertaining article. Creating a well-crafted magical item is a challenge, but it is not quite the same as writing an article on how you can become a popular and effective game master.

If you recall a "role-playing" article from DRAGON Magazine that you felt was especially good, write-down the name of that article and the issue from which it came, and send it to us. The more feedback we get about what our readers like, the harder we search for articles that keep your interest—and keeping your interest is the name of the game.

Last notes: I would like to thank Betsy Goodrich, of Atlanta, Ga., whose letter in *Gateways Magazine*, issue #7, sparked my editorial in DRAGON issue #137 (and this month's "Forum" letters on handicapped gamers).

And the entire DRAGON Magazine staff would like to wish Larry Elmore, whose "SnarfQuest" comic concludes this month, the very best. The Elmores are moving back to Kentucky, and they (and Snarf) will be greatly missed.



FORUM

"Forum" welcomes your comments and opinions on role-playing games. In the United States and Canada, write to: Forum, DRAGON® Magazine, P.O. Box 111, Lake Geneva WI 53147, U.S.A. In Europe, write to: Forum, DRAGON Magazine, TSR Ltd., 120 Church End, Cherry Hinton, Cambridge CB1 3LB, United Kingdom. We ask that material submitted to "Forum" be either neatly written by hand or typed with a fresh ribbon and clean keys so we can read and understand your comments.

I've been involved with several different roleplaying games for many years. I'm currently a 25-year-old pilot for the U.S. Army, flying AH-64 Apache helicopters at Port Hood, Texas.

In early October, I attended a middle-size gaming convention in Georgia. Having missed the last two GEN CON® game fairs due to Army commitments, I was eager to participate in some good tournament-level gaming. Regrettably, despite a wide range of guests and excellent facilities, the convention was a total fiasco for the gaming attendee. Of the four events for which my wife and I preregistered, none occurred as advertised, if at all. Cheating in some events was blatantly obvious yet was ignored by officials. The "security personnel" of the convention staff were more concerned with checking everyone's registration badges than dealing with the group of marijuana-smoking conventioneers who were clouding up an entire floor of the hotel (despite my repeated complaints) or the intoxicated imbecile who was screaming obscenities from the elevators. I eventually became so angry and disgusted that I simply went to my room and tried to ignore the constant caterwauling of the animals this convention allowed to harass the honest gamer. Speaking of harassment, even some of the convention staff thought it was fun to roam around and make all sorts of idiotic comments to the paying members.

During my college years, I supplemented my income by teaching the AD&D® game to groups of gifted children all over southeast Tennessee. Because of responsible behavior and constant mindfulness of the image of the D&D® games, both the children and parents I dealt with were very enthusiastic about the game. I was regularly contacted by new schools to teach more children. But despite my efforts to establish a positive image for role-playing games, the TV movie Mazes and Monsters crushed this interest in gaming, and parents withdrew their children to save them from the "danger" of the D&D games. In a matter of months, gaming in my hometown went from a rising hobby to a pastime for "weird" people. A two-hour movie devastated a positive program that I had developed for over a year. Why? Bad image.

In the years since, the image of the D&D games has taken a pounding. It seems nearly every discussion on Satan worship has some ill-informed individual pointing a finger at the DUNGEONS & DRAGONS® game. How many more hatchet jobs will the media need to totally

destroy the game? Take it from me, John Q. Public will probably believe anything that a "reputable" reporter says. The public opinion on D&D games is abominable and is getting worse.

Back to the October convention: I was very disturbed to see the local news media observing the irresponsible behavior of what I'm sure they thought were "D&D game players." What bothered me the most, however, were the looks of shock on some parents' faces as they observed the type of environment their children are exposed to when attending such conventions. I have to say I was shocked as well.

I've attended several GEN CON game fairs and have greatly enjoyed each one. The behaviors of the staff and the attendees have nearly always been courteous and professional However, is the level of maturity and responsibility that this convention displays a rarity, or is it even unique? I would hope not. A convention should be a forum of events to stimulate interests and enthusiasm in gaming, not a freak show where social deviants are allowed free reign, and programmed events fall to pieces in the hands of incompetent or apathetic organizers.

While there is little excuse for the slipshod organization of the convention I attended, the staff cannot be held entirely to blame for the behavior of the attendees. Folks, please remember that a convention is a high-visibility situation for the gaming community. Running around acting like a moron in front of TV cameras is a mistake. Parading around in restaurants near the convention dressed like a psychopath will only hurt the image of all gamers. With public opinion turning against us, responsible behavior is a must.

It's my understanding that GAMA's 1990 ORIGINS™ convention will be held in the same city of this unfortunate convention. I can only hope that the organizers of this last convention are either not involved in any way or have learned from their numerous mistakes. Most of all, every gamer involved needs to contribute to the convention with behavior befitting a nationally recognized event such as this one.

Bryan A. Walker Copperas Cove TX

I recently bought a copy of DRAGON Magazine, issue #127 (yes, I know this is a bit late, but DRAGON issues are either six months late in this country, [South Africa] or they don't arrive at all; incidentally, the cost was about 40 times what the average newspaper costs here). I have had nearly six years of intensive AD&D game experience, and in that time I have completely revised the game's weapons system for my own purposes about 12 times. I am also a member of a small group called the Medieval Weapons Society, all the members of which are avid AD&D game players. We found a weaponsmith (Mr. P. Weissnar of Phidag Arts & Crafts) who has been making exact replicas of ancient and medieval weapons and armor all his life. We, of course, bought as many weapons as our finances would allow and have been using them

DRAGON® Magazine (ISSN 0279-6848) is published monthly by TSR. Inc., P.O. Box 756, Lake Geneva WI 53147, United States of America. The postal address for all materials from the United States and Canada except subscription orders is: DRAGON Magazine, P.O. Box 111, Lake Geneva WI 53147, U.S.A., telephone: (414) 248-3625. The postal address for all materials from Europe is: DRAGON Magazine, TSR Ltd., 120 Church End, Cherry Hinton, Cambridge CB1 3LD, United Kingdom, telephone: (0223) 212517 (U.K.), 44-223-212517 (international), telex: 818761, fax: (0223) 248066 (U.K.), 44-223-248066 (international). Distribution: DRAGON Magazine is available from

Distribution: DRAGON Magazine is available from games and hobby shops throughout the United States, Canada, the United Kingdom, and through a limited number of other overseas outlets. Distribution to the book trade in the United States is by Random House, Inc., and in Canada by Random House of Canada, Ltd. Send orders to: Random House, Inc., Order Entry Department, Westminster MD 21157, U.S.A., telephone: (800) 638-6460 toll-free except Alaska (call (800) 492-0782 toll-free in Maryland). Newsstand distribution throughout the United Kingdom is by Seymour Press Ltd., 334 Brixton Road, London SW9 7AG, United Kingdom, telephone: 01-733-4445.

Subscriptions: Subscription rates via second-class mail are as follows: \$30 in U.S. funds for 12 issues sent to an address in the U.S. or Canada. £18 for 12 issues sent to an address within the United Kingdom, \$50 in U.S. funds for 12 issues sent by surface mail to any other address, or \$90 in U.S. funds for 12 issues sent airmail to any other address. Payment in full must accompany all subscription orders. In the U.S. and Canada, methods of payment include checks or money orders made payable to TSR, Inc., or charges to valid MasterCard or VISA credit cards; send subscription orders with payments to TSR, Inc., P.O. Box 72089, Chicago IL 60678, U.S.A. In the United Kingdom, methods of payment include cheques and money orders made payable to TSR Ltd., or charges to a valid ACCESS credit card; send subscrition orders with payments to TSR Ltd., as per the above address. Prices are subject to change without prior notice. The issue of expiration of each subscription is printed on the mailing label of each subscriber's copy of the magazine. Changes of address for the delivery of subscription copies must be received at least six weeks prior to the effective date of the change in order to assure uninterrupted delivery.

Back issues: A limited quantity of back issues is available from either the TSR Mail Order Hobby Shop (P.O. Box 756, Lake Geneva WI 53147, U.S.A.) or from TSR Ltd. For a copy of the current catalog that lists available back issues, write to either of the above addresses

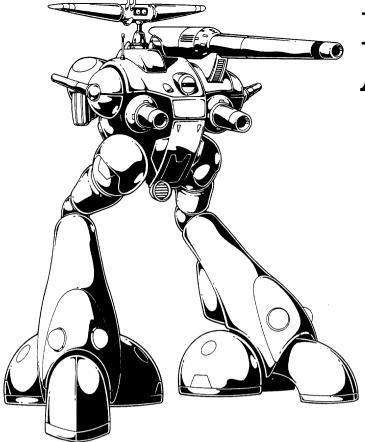
Submissions: All material published in DRAGON Magazine becomes the exclusive property of the publisher unless special arrangements to the contrary are made prior to publication. DRAGON Magazine welcomes unsolicited submissions of written material and artwork; however, no responsibility for such submissions can be assumed by the publisher in any event. Any submission accompanied by a self-addressed, stamped envelope of sufficient size will be returned if it cannot be published. We strongly recommend that prospective authors write for our writers' guidelines before sending an article to us. In the United States and Canada, send a self-addressed, stamped envelope (9½" long preferred) to: Wnters' Guidelines, c/o DRAGON Magazine, as per the above address; include sufficient American postage or International Reply Coupons with the return envelope. In Europe, write to Writers' Guidelines, c/o DRAGON Magazine, TSR Ltd.; include sufficient return postage or IRCs with your SASE.

Advertising: For information on placing advertisements in DRAGON Magazine, ask for our rate card. In the United States and Canada, contact: Advertising Coordinator, TSR, Inc., P.O. Box 756, 201 Sheridan Springs Road, Lake Geneva WI 53147, U.S.A. In Europe, contact: Advertising Coordinators, TSR Ltd.

DRAGON is a registered trademark of TSR, Inc. Registration applied for in the United Kingdom. All rights to the contents of this publication are reserved, and nothing may be reproduced from it in whole or in part without first obtaining permission in writing from the publisher.

® designates registered trademarks owned by TSR, Inc. ™ designates trademarks owned by TSR, Inc. Most other product names are trademarks owned by the companies publishing those products. Use of the name of any product without mention of trademark status should not be construed as a challenge to such status.

©1989 TSR, Inc. All Rights Reserved.
Second-class postage paid at Lake Geneva, Wis.,
U.S.A., and additional mailing offices. Postmaster: Send
address changes to TSR, Inc., P.O. Box 111, Lake
Geneva WI 53147, U.S.A. USPS 318-790, ISSN 0279-6848.



ROBOTECH the Adventure Begins

Since the publication of ROBOTECH II: The SentinelsTM, we have been deluged by inquiries asking if this will be the last of the RobotechTM RPG books. *Absolutely NOT!!*

We have three Robotech™ books in production at this very moment and all three will be out by summer. The first is the **REF** Field Guide (available now), there are also **Return of the Masters** (Invid/Sentinels setting) and **Lancer's Oddessy** (working title subject to change). Watch for 'em!

NEW!! The REF Field Guide

The REF Field Guide is a technical journal and adventure book.

As a technical journal it presents valuable data and diagrams available only to REF soldiers. How to suit up in CVR-3 body armor, REF Bases complete with floor plans, the transformation sequences for the Cyclone, Alpha, and Beta, and much, much more. Depicted by original model sheet artwork most of which has never seen print anywhere.

The RPG adventure portion presents nearly 20 characters from the T.V. series, a look inside a Robotech Factory (including new robot defense drones), adventures, adventure ideas and surprises. Over 140 pages! \$14.95 plus \$1.50 for postage.

ROBOTECH™ The Role-Playing Game Book One: Macross: Bring to life the wonder and adventure of the famous T.V. series. Book One: Macross provides all the game rules for the entire series. A complete game in itself, ROBOTECH™ offers a wealth of information on giant Mecha, equipment and characters from the first segment of the trilogy. Never before has a game captured the awesome power, super high-technology and fever pitch action of ROBOTECH™.

\$9.95 plus \$1.50 for postage (price is increasing to \$11.95 by the middle of summer).

ROBOTECH™ Book II: The RDF Manual. More combat vehicles, more data, high-tech bandits, wastelands, character sheets, and floorplans for the Prometheus II and the Daedalus II. Sourcebook: \$7.95. Please add \$1.00 for postage.

ROBOTECH ** Book III: The Zentraedi. An in depth look at the menacing Zentraedi with more vehicles, characters and spacecraft, complete with floorplans. Sourcebook: \$6.95. Please add \$1.00 for postage.

ROBOTECH™ Book IV: Southern Cross presents an army of new mecha, high-powered personal battle armor, energy weapons, vehicles, and the insidious Robotech Masters with their army of Bioroids! Much of this material is published here for the first time. A 112 page sourcebook. \$9.95. Please add \$1.50 for postage.

ROBOTECH™ Book V: The Invid Invasion. Earth is decimated. Its survivors enslaved by the conquering Invid. Only scattered groups of freedom fighters, armed with the most advanced Mecha (the Cyclone and Mospeada Battle-Bikes, Alpha and Beta Fighters) and raw courage, dare to strike at the insidious Invid.

This lavishly illustrated book has it all; the Invid, Invid hives, new mecha, new weapons and vehicles, new character classes, T.V. characters, random encounter tables, adventure and more. \$11.95 Please add \$1.50 for postage.

ROBOTECH II: The Sentinels™ Book VI: The Sentinels. Rick, Lisa, the SDF III, and thousands of troops carry their struggle for freedom to the home galaxy of the Robotech Masters.

Includes the famous Cyclone, Alpha, and Beta, plus new, more powerful destroids, spacecraft, alien playing characters, new vehicles, the invid inorganics and a universe of adventure. A complete game in itself. \$14.95. Please add \$1.50 for postage.

SENTINELS The Video Tape! Now, for the very first time, you can see the only existing episodes of the ill-fated Sentinels T.V. series in one, long, 76 minute color feature. See the invasion of the Robotech Masters' homeworld by invid and inorganics, the marriage of Rick and Lisa and other tid bits to tantilize fans. VHS Only! \$24.95, postage included.

ROBOTECH Adventures: Ghost Ship: Several spacecraft have recently disappeared during standard flights between the Moon and Mars. Now a derelict Zentraedi Cruiser has drifted out of the debris ring that orbits Earth. Sensor probes register no signs of life, nor any energy readings. Convincing data, but hardly conclusive. Is it just a Ghost Ship from the First Robotech War? Or is it more? Suitable for all Macross and/or Southern Cross mecha. Available now! \$7.95, please add \$1.00 for postage.

ROBOTECH™ Adventures: RDF Accelerated Training Program:

Your team has been accepted into the Robotech Defense Force Advanced, Accelerated Training Program. Newly developed holographic simulations pit cadets against all types of encounters/environments: underwater, space, wastelands, urban and so on. Best of all, combat exercises will add to a character's experience levels. A super-whammy book of adventures (simulated and real), dozens of encounter tables, scenario ideas and other data. \$7.95, add \$1.00 for postage.

Palladium Books Dept. D 5926 Lonyo Detroit, MI 48210

Complete 1987-1988 Catalog

Send 50¢ postage and handling to receive the complete catalog of our fantasy, superhero, and science fiction role-playing games and supplements.

Copyright © 1983, 1984, 1985, 1986, 1987. 1988 Kevin Siembieda.
Palladium Books is a registered trademark owned by Kevin Siembieda.
Characters copyright © 1985 Harmony Gold USA, Inc./Tatsunoko Production Co., Ltd. All Rights Reserved. "ROBOTECH" is a Trademark Owned and Licensed by Harmony Gold U.S.A., Inc.

Available at Hobby Stores and Comic Book Shops Everywhere

in combat against each other (being careful, of course, though naturally we have all suffered several minor injuries).

Therefore, when I opened issue #127, I was pleased to see all the articles on combat in it. I found most of these to be outstanding articles, with two exceptions.

"No Quarter!" by Arn Ashleigh Parker was sort of confusing. I mean, I am accustomed to rolling ability checks on 1d26, but here we have ability and level checks on 1d30, 3d10, 2d12, and 3d8 variously. I also would have thought that fighters would be trained how to parry in their normal training. And don't cavaliers ever learn combat maneuvers, or are they expected to hack and slash their way through life?

[Regarding] the second article, "Two Hands Are Better Than One," by Donald D. Miller: I regularly use some of the weapons he discusses. My favorite weapon is a 5lb. bastard sword, which I can use easily in one hand, while holding either a shield, a dagger, a short sword, a 3'2" long sword, or nothing in the other. (I am partially ambidextrous, so it doesn't bother me which hand holds which weapon, although I do tend to favor the right as a primary; I write lefthanded.) A bastard sword in each hand requires a bit more coordination, but using them is still easy. Just so people don't get the wrong ideas, I am 20, stand 5'11", and weigh 155 lbs. If the average person of today is taken as a yardstick, I have an AD&D game strength of 11-12 and a dexterity of about 13 (if 101/2 is average).

I also don't see why the article discriminates against demi-humans; a friend of mine is 4'11", weighs 115 lbs., has only mild difficulty in using a bastard sword in one hand, and has no problems with a long sword in one and a short sword in the other. Perhaps there was a misinterpretation of available data: Contrary to the [1st Edition] Players Handbook figures, the average length for a long or broad sword was about 3', and for a bastard sword 31/2' (Weapons, MacMillan: 1980, and Weapons Through the Ages, by W. Reid, Crescent Books: 1986). I would suggest that DMs treat the Players Handbook figures for all weapon sizes as maximums, the minimum being the maximum size of the weapon one step below (e.g., knife, dagger, short sword, long/broad sword, bastard sword, two-handed sword). Also, weight and height (the latter to only a small extent) should be the determinants of whether a weapon is used single- or double-handedly. Only halflings should have to use a long sword with two hands; all other races are heavy enough for one.

As a matter of interest, I have tried both an 11-lb. Bidenhander and a 7-lb. battle-axe. The two-hander I could handle (very clumsily, though), but the axe was really difficult to handle —I found it virtually impossible to recover from a chop. By the way, the encumbrance figure for the two-hander given in the *Players Handbook* does not reflect weight; a heavy two-handed sword weighs about 14 lbs. (like the 6' Flamberge I have also tried). The only reason a two-handed sword can be recovered after a swing is because of its 20" hilt.

Graeme Adamson Germiston, South Africa

Although I do not agree with bettering the hit points and armor classes of 1st-level mages, I do believe mages should be able to memorize more than one spell at 1st level. Therefore, I suggest the following simple and certainly not unbalancing modification: 1st-level magic-users may memorize cantrips in addition to their one each first-level spells.

Experience	No. Of additional
points	cantrips
O-833	1
834-1666	2
1667-2500	3

Of course, four cantrips may still be substituted for a first-level spell, in which case the additional cantrip rule above still applies.

Zach Miller Naples FL

I would like to commend Roger Moore on his excellent editorial about handicapped gamers in issue #137. Since I am physically disabled, I was glad to see the concern for those gamers who are either learning or physically disabled. Coping with a disability is much easier if you know there are people who share the same interests on your side.

When I was in junior high school, I did not have many friends because I was bussed to a school other than the high school in my local area which was not accessible to the handicapped. Since I could not take gym class, I spent a lot of time, in the library and developed an interest in reading fantasy and science-fiction novels. Reading helped me escape from some of the loneliness. That summer, I met a friend at camp who introduced me to the D&D game, which we played whenever we had a chance. After that summer, I never saw my friend again, but I had found an activity in which I could participate. After camp, I purchased the D&D Basic Set. I acted as DM for some friends from my neighborhood for two years after purchasing the D&D Expert Set. When I entered high school, I joined a war-gaming club in which I was introduced to the AD&D game. For the next 21/2 years, I was a player, but during my senior year, the school banned the playing of the DUNGEONS & DRAGONS game.

Two years ago, I entered community college and have never really played the D&D game since. All my neighborhood friends either went away to college or moved. Now I don't have many friends since most people my age do not much bother with me at the college. I have gotten back into fantasy novels again, and I am interested in the D&D game again. I have decided to try to get a role-playing group together, but I do not know where to begin to get people interested in role-playing. If anyone has any ideas, you should send them to "Forum" so they can be shared with everyone.

Michael Townsend White Hall MD

There are no "rule" changes that have to be made to accomodate the "handicapped." In most AD&D game campaigns and dungeons, once the rules are explained, and the DM's quirks stated (I am a DM with *a lot* of quirks), nothing else is required except common courtesy, a willingness to help (if asked or if necessary), a sense of humor, and patience.

A member of our group (who has since died) once thanked us for allowing her to join. She was overjoyed at being able to walk, run, and fight, not to mention have the magic she could use (she had a 6th-level fighter-mage). We never had a chance to thank her for enriching our campaign.

I've been classified as totally disabled, although (luckily for me) I'm not in a wheelchair – yet.

Just a small reminder: The "handicapped" are people first.

Dave Timmons Philadelphia PA Having just finished reading the editorial in issue #137 (again), I want to share my comments on handicapped gamers. I have played with blind, deaf, hearing-impaired, learning-disabled, physically impaired, and multihandicapped players, and am myself hearing impaired. I have worn hearing aids for almost 17 years.

Despite having a 45-50 dB hearing loss, I do not really think of myself as being handicapped. I played role-playing games for about six years before I encountered another atypical player, a blind man. It was at this point that I became interested in ways to facilitate the inclusion of players with disabilities into "normal" gaming circles, an interest meshing quite nicely with my pursuit of a career in special education.

It has been my experience that blind players are easily integrated into gaming groups, the primary difficulty being a matter of transportation, which is easily resolved when the group consists of adults. Public transportation is also an alternative, though not a feasible one for the group that plays well into the evening or morning. Perhaps the most difficult thing for the naive player encountering a blind player, particularly one blind from birth or a very young age, is the disconcerting habit some such people have of not "looking" at the person being spoken to. It is important for the seeing players to remember that it is not a good idea to rearrange furniture - it can be very frightening and painful to fall over a chair that was somewhere else earlier. It is my preference, when a blind gamer is part of the group, to have the gaming sessions at the blind player's home, thereby eliminating the difficulties of getting the blind player to the session and the problem of becoming accustomed to a new environment. It will not take long for the group to notice that the blind player might have a slightly different way of approaching things in the game setting; a friend of mine always wanted to know what his character smelled, something not many sighted players would think to ask.

It is also relatively easy to integrate into the group a person who is hearing impaired but speaks well. It will help to use a round table or arrange the group in a circle on the floor so that the hearing-impaired person can easily see everyone. Also, good overhead lighting is nice, so the players' faces are not shadowed or silhouetted. When the hearing-impaired person is having trouble hearing, repeat yourself once, and if that does not do the trick, rephrase what is being said. Try to avoid talking with something in your mouth, and remember to keep objects away from your face. Avoid exaggerated mouth movements and the inclination to shout some hearing-impaired people are painfully sensitive to loud noise.

It is harder if the hearing-impaired or deaf person relies on sign language for his communicative needs. Sign language can vary a lot from region to region - like verbal dialects, only more so. The problem is also compounded by the fact that there are several signing systems in use throughout the country. Once a person gets around these difficulties, there is the problem of vocabulary. There are only a few thousand signs used for the more common words. After that, the signer has to rely on finger spelling or signs invented on the spot. Using sign language tends to be a bit slower than speaking, and finger spelling is slower yet, for obvious reasons. If the signer is an atrocious speller, it can lead to further difficulty. The game setting also has a direct impact on the use of sign language. I have

Continued on page 98

You're Cordially Invited

... To Experience
THE GREAT
KHAN GAME!




The Great Khan Game is another wacko boardgame from fantasy game designer Tom Wham!

(Mertwig's MazeTM game, August 1988).

The Great Khan Game is a guffawing good time in which players battle each other in might, wit, and cunning to see who will be the greatest khan of them all.

Look for *The Great Khan Game* in at your local toy, book, or hobby store.





ADVANCED DUNGEONS & DRAGONS, FORGOTTEN REALMS, MERTWIG'S MAZE, and the TSR logo are trademarks owned by TSR, Inc. ®1989 TSR, Inc. All Rights Reserved.



Illustration by Jeff Easley

by Skip Williams

If you have any questions on the games produced by TSR, Inc., "Sage Advice" will answer them. In the United States and Canada, write to: Sage Advice, DRAGON® Magazine, P.O. Box 111, Lake Geneva WI 53147, U.S.A. In Europe, write to: Sage Advice, DRAGON Magazine, TSR Ltd., 120 Church End, Cherry Hinton, Cambridge CB1 3LD, United Kingdom.

This month, the magical spells for spell-casters in the AD&D® 1st Edition game books are put to the sage's test.

Clerical spells

The description of the silence 15' radius spell says that if the spell is cast on an unwilling creature and the creature makes its saving throw the spell lands one foot behind the creature. Is this the center of the effect or the edge?

The center of the effect lands one foot

behind the creature, silencing it until it can move out of the area of effect.

What level does an AD&D cleric have to be in order to cast a glyph of warding that drains a level?

Since this glyph duplicates the effects of a reversed restoration spell, the caster must be at least a 16th-level cleric.

Does a tongues spell work like a universal translator, automatically translating a specified language into a second language when the specified language is spoken within the area of effect? Can the direction of the translation be reversed? Who hears the translation?

The spell acts like a selective translator. The caster picks one creature within the area of effect. Then he speaks to that creature in any language that he knows; the target creature magically understands what is said. Any creature who understands the language that the caster is using can understand what the caster says if it can hear him. No creature who does not understand the language that the caster is using can understand what the caster says

-except the target creature.

The reverse holds true when the creature replies. It uses a language that it knows. The caster, and any other creature within earshot who speaks the language that the creature is using, can understand what the creature says.

The caster can freely shift the spell's target from one creature to another for as long as the spell lasts.

If a character casts find the path and wind walk, would he he able to find a portable hole?

No. A *find the path* spell can find a way into or out of a location; it can't be used to locate objects. The purpose of the spell is to help the caster when he is lost or to determine what actions to take so that he can get from place to place — it is not a treasure-finder. *Wind walk* can be used in conjunction with *find the path*, but it won't help the caster find an object.

A dust devil is dispelled when it contacts a creature with magic resistance. Will an elf, who is resistant to sleep and charm, dispel a dust devil?



Coming this summer from



Look for a booklet describing ShadowRun at your local game store, or write for a copy. ShadowRun c/o FASA P.O. Box 6930, Chicago, IL 60680. No; elves have a unique resistance to sleep and charm spells, not innate magic resistance. Only creatures with resistance to all spells will dispel a dust devil. Daemons, with their graduated magic resistance, will dispel dust devils; will o' wisps, which are simply immune to most spells, will not.

How many spells can my 124th-level cleric cast per day? The spell list only goes up to 29th level.

A cleric gains a seventh-level spell at 30th level, and another seventh-level spell at 31st level, giving the cleric nine spells of each level.

At 32nd level, the cleric gains one each first-, second-, and third-level spell, giving the cleric 10 first- to third-level spells and nine fourth- to seventh-level spells.

At 33rd level, the cleric gains one each fourth-, fifth-, and sixth-level spell, giving the cleric 10 first- to sixth-level spells and nine seventh-level spells.

At 34th level, the cleric gains a seventh-level spell, giving the cleric 10 spells of each level.

When the cleric reaches 35th level, he gains one each first-, second-, and third-level spell, just like at 32nd level. The progression from 32nd to 34th level continues to repeat itself thereafter.

You will have to work out the spell list for your 124th-level cleric yourself. It may be easier just to start a new character.

Illusionist spells

Will a second shadow walk spell help an illusionist who has gotten lost on the plane of Shadow? Where can I get information on the plane of Shadow?

A second **shadow walk** spell will not help an illusionist who has gotten lost on the demi-plane of Shadow. The spell only works near the boundary between the demi-plane of Shadow and the rest of the multiverse, and a lost illusionist has somehow wandered away from that area. The demi-plane of Shadow is briefly described in the *Manual of the Planes*, on page 21.

My DM says that my 14th-level illusionist casts magic missiles (gained from the seventh-level spell first-level magic-user spell) as though he were a 1st-level magic-user. Is he right?

Your DM is right, but your illusionist does get to cast four first-level magic-user spells for each seventh-level spell he gives up. Note that illusionists cast their magic-user spells at one level higher for each level beyond 14th, so that a 20th-level illusionist casts *magic missiles* at 7th level.

Can an illusionist also change his equipment with an *alter self* spell?

The alter self spell allows clothing and equipment to be altered just as the first-

eve1 change self spell allows.

Can an illusionist use an *alter self* spell to make functional plate armor?

The alter self and change self spells can create the appearance of any sort of equipment, but they do not change the caster's armor class, nor do they create usable equipment..

Can an illusionist use the wraithform spell to fly?

No; the *wraithform* spell does not bestow the power of flight.

Creatures with a 19 intelligence are immune to first-level illusions. Exactly which spells from which classes are first-level illusions?

Illusion/phantasm spells from the illusionist's first-level spell list are first-level illusions, even when several classes can cast them. *Phantasmal force,* for example, is a first-level illusion/phantasm, even though it is a third-level spell for magicusers.

When a *permanency* is applied to a spell cast upon a creature, who loses the constitution point: the caster or the recipient creature?

The casting of a *permanency* causes the constitution loss, so the loss (if any) always applies to the caster.

Is the turning of creatures into trees the only function of a *mass-morph* spell?

Yes, and it can be handy, too.

Shouldn't a saving throw be allowed for the *remove fear* spell? With no save, the reverse is a potent spell.

There is no save vs. *remove fear* or its reverse, though either spell requires contact with the recipient (meaning a "to hit" roll against an unwilling victim). You might choose to allow a save against *cause fear* at a substantial penalty (I suggest -4), since *remove fear* requires a save of sorts if applied after the fact (see the spell's description on page 44 of the *Players Handbook*).

There is a contradiction in the description of the spell *color spray*. How can the illusionist affect creatures with more hit dice than he has if he is only able to affect as many hit dice of creatures as he has levels?

Delete the third sentence from the spell's description on page 94 in the *Players Handbook*.

Magic-user spells

If a character turns into a fish with a *polymorph self* spell or

potion, can he breathe underwater?

A polymorph self spell can provide the caster with functional gills, just as it can provide the caster with functional wings.

What is the "small specimen" required for the fifth-level animate dead monsters spell?

The "small specimen" is the same as the material component for an *animate dead* spell. That is: a drop of blood, a piece of flesh, and a pinch of bone powder or shard of bone from the type of creature to be animated. This material component is consumed in the casting of the spell.

The first line in the description of the second-level *preserve* spell says that it will keep an item fresh until it's needed for a spell. The second line, however, says that the spell won't work on mistletoe or related items. Isn't this a contradiction?

Not at all. This spell is useful for keeping material components fresh. Mistletoe and related items (as used by druids in spell-casting) are *not* merely material components but holy symbols. Part of their potency comes from the ritual act of gathering them, and their period of usefulness cannot be magically extended using this spell.

The whip spell does not affect creatures with an intelligence above 3 or giant animals above bear-size. How then can the spell be used to disarm characters?

This immunity is only to the *whip's* ability to make creatures retreat. The *whip's* secondary function is to disarm weapon-using creatures of any sort.


What would happen if an *Otiluke's* resilient sphere were cast at a victim on a beach or on a ship, and was then shoved into the water?

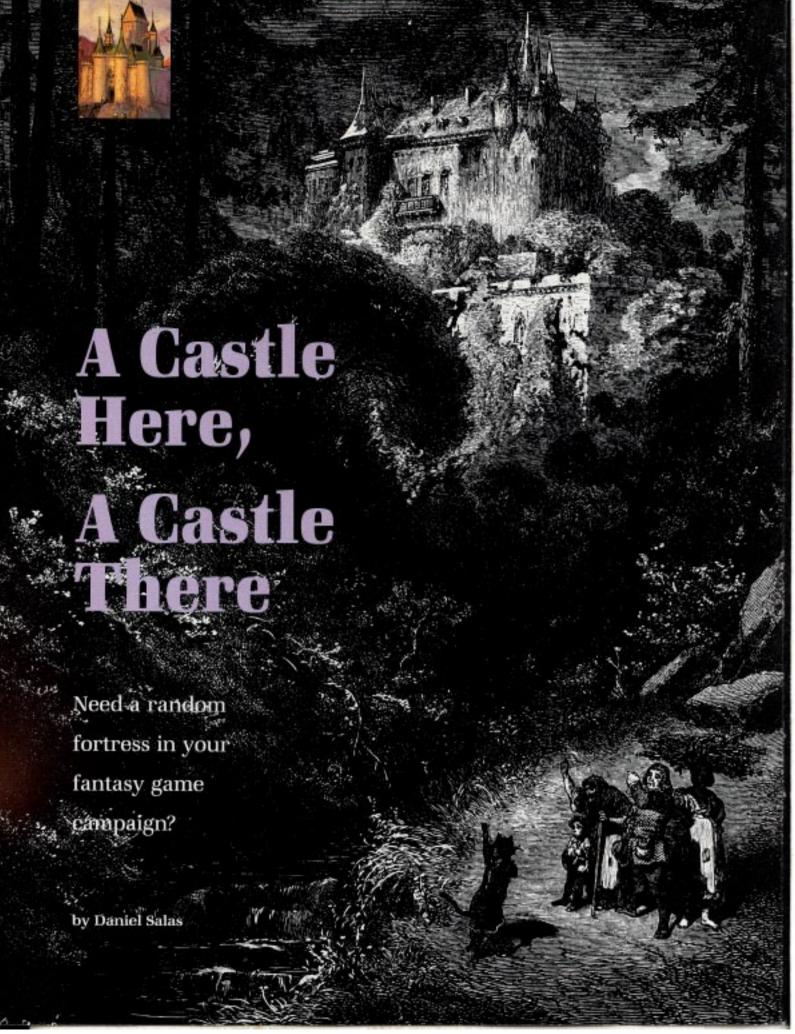
An Otiluke's resilient sphere cast upon an object which is then pushed into the water will float, unless the spells area of effect contains more dead weight than empty air, in which case it sinks. A floating sphere could be pushed along like a beach ball; a sinking sphere will eventually strike bottom, but it could be deflected on its way down or even carried by swimmers of sufficient strength, like divers carrying a rock.

The description of the forcecage spell says that a creature with magic resistance can make only one attempt to get out. Is such a creature limited to one attempt to pass through the bars in either direction, or can it force its way into the cage and then try to get out again?

A creature with magic resistance can try to force its way into a *forcecage* once only

Continued on page 56





hen the AD&D® 1st Edition Dungeon Master's Guide indicates that a randomly generated fortress is encountered, the players' attention is undoubtedly boosted. How does the DM deal with their curiosity? Appendix C of the DMG helps, but new tables are needed to add more detail to such encounters and to include new character classes from Unearthed Arcana and Oriental Adventures.

Castle Table I (*DMG*, page 182) needs the following change. For the sake of simplicity, the fortress types are classified herein using letters: type A (small shell keep), B (tower), C (moat house or friary), D (large shell keep), E (small walled castle with keep), F (medium walled castle with keep), G (concentric castle), H (large walled castle with keep), and I (fortress complex).

Castle Table II and Sub-Table II.A. (DMG, 182-183) can be left unchanged. However, Sub-Table II.B. is out of date; instead of using it, roll on Table 1 or Table 2 of this article to determine a stronghold's master.

For the social class of a castle's master in non-Oriental settings, refer to the "Typical members of a class" chart on page 82 of *Unearthed Arcana*. The master's class and level determine the character's social rank. Add one social level if the master rules a medium-size castle, or add two social levels if the character rules a large-size castle.

For the birth rank of an Oriental master, roll 2d8 + 4 on Table 38 in Oriental Adventures, page 31. Samurai NPCs receive an additional + 10 bonus. Also add + 1 if the master rules a medium-size castle, or +2 if he rules a large-size castle.

Castle characteristics

Table 3 herein deals with the major physical characteristics of the fortress. Each listing is described as follows.

Moat: In coastal and swampy areas, add 10% to the chance of a castle having a moat. In deserts and mountains, no castle has a moat because of the scarcity of water (unless magic is used, of course). Across each moat is placed a permanent bridge or a movable drawbridge, either of which leads to the main gate of the castle. The bridge is usually guarded by the castle's artillery weapons. The specifics of the moat (width, depth, inhabitants, etc.) must be chosen by the DM.

Wooden: This is the percentage chance that the fortress is constructed of wood, rather than stone. If wood is more abundant in the area than stone (such as in a forest), add 10% to this chance. If stone is more abundant (such as in the mountains), subtract 10%.

Walls: This column gives the number of curtain walls that completely encircle the castle. The innermost curtain wall can enclose an open space between itself and

the innermost buildings, or it can contain rooms like a single fortified building.

Towers: This column gives the number of tall structures that serve as watch posts and strategic promontories during battles. Castle type B is a tower, with no other heavily fortified structures except for the curtain wall and possibly a gatehouse. For castle types E through I, the number of towers listed applies to each curtain wall. A castle with flat sides has its towers at its corners, so that the towers project out from the sides of the castle. A castle with curved walls has towers placed at regular intervals along its walls. This arrangement increases the surface area of the wall that can be covered by missile-firing troops and artillery. At least one tower overlooks the main gate of the fortress.

Gatehouse: This column gives the percentage chance that there is a small building at the main entrance of the outermost curtain wall. Here, guards inspect visitors and defend the main gate against unwanted intrusions. For a castle with a moat, the gatehouse is located outside the 'moat and is connected to the outermost curtain wall by a bridge (either a permanent one or a drawbridge).

Tunnels: This column gives the percentage chance that there is an underground tunnel system beneath the castle. In swampy areas, subtract 20% from this chance. The random dungeon generation system (DMG, pages 169-172) can be used to determine the arrangement of the tunnel system. Small castles have 1-4 dungeon levels, medium castles have 2-8 levels, and large castles have 2-12 levels. At the lowest dungeon level, consider downward-leading passageways to be dead ends. If the tables indicate that the dungeon extends into an impossible area (such as aboveground or out the side of a cliff), place a concealed door at the end of an apparent dead end. This door opens to the outside wilderness.

Castles inhabited by characters do not normally have any monsters in their dungeons. Exceptions include the family "pet" or an unwanted or secret intruder. Dungeons that are not shrouded in secrecy often have guards at regular intervals, especially near prison cells and treasure chambers.

Table 1*
Castle Masters
(Non-Oriental Settings)

1d100	Class	Level
01-15	Cavalier	9th-12th
16-20	Paladin	9th-10th
21-35	Cleric	9th-12th
36-37	Druid	12th-15th
38-65	Fighter	9th-12th
66-70	Barbarian	8th-13th
71-72	Ranger	10th-13th
73-80	Magic-user	11th-14th
81-85	Illusionist	10th-13th
86-90	Thief	10th-14th
91-93	Thief-Acrobat	9th-12th
94-97	Assassin	14th
98-99	Monk * *	9th-12th
00	Bard	23rd

^{*} Use Table 1 in place of the *DMG*'s Sub-Table II.B. for non-Oriental campaigns.

Table 2 * Castle Masters (Oriental Settings)

1d100	Class	Level
01-30	Bushi	9th-12th
31-40	Kensai	9th-12th
41-50	Monk * *	8th-13th
51-55	Ninja/bushi	9th/9th-
		12th/12th
56-60	Ninja/sohei	9th/9th-
		10th/10th
61-80	Samurai	9th-14th
81-90	Shukenja	9th-12th
91-00	Sohei	9th-12th

^{*} Use Table 2 in place of the *DMG*'s Sub-Table II.B. for *Oriental Adventures*

campaigns.

Table 3 Physical Characteristics of a Castle

Filysical Characteristics of a Castle						
Туре	Moat	Wooden	Walls	Towers	Gatehouse	Tunnels
A	5%	40%	1	-	-	5%
В	5%	30%	1	1	10%	5%
C	100%	20%	1	-	10%	3%
D	15%	10%	1	-	15%	10%
E	20%	-	1	2-5	30%	15%
F	25%	-	1	3-6	55%	20%
G	35%	-	2-5	4-7	100%	30%
Н	40%	-	1	3-6	80%	30%
I	45%	-	3-6	5-8	100%	40%

^{* *} As per the AD&D 1st Edition *Players Handbook.*

^{* *} As per Oriental Adventures.

Table 4 Settlement Adjacent to Castle					
Type	None	Hamlet	Village	Town	City
A	01-10	11-90	91-00	-	
В	01-05	06-85	86-00	-	-
C	01-05	06-85	86-00	-	-
D	-	01-60	61-00	-	-
E	-	01-50	51-00	-	-
F	-	01-30	31-90	91-00	-
G	-	01-10	11-80	81-00	•

01 - 75

01-70

Table 5 **Political Position** of Castle

Туре	Indep.	Allies	Under	In com.
A	10%	20%	80%	5%
В	10%	20%	80%	5%
C	10%	20%	80%	5%
D	15%	25%	65%	15%
E	20%	30%	50%	30%
F	25%	35%	35%	45%
G	30%	20%	20%	60%
Н	30%	20%	20%	60%
I	35%	10%	10%	75%

Local settlements

Η

Table 4 determines the type of settlement that stands within one mile of the fortress. Because of the difficulties in establishing civilized life in certain terrain types, use a - 20% modifier in swamps, - 15% in deserts, and - 15% in mountains. In coastal areas, add 10% to the roll, since the possibilities of a steady food supply (fish, shellfish, etc.) and a shipping port affect the size of the community.

If the castle is deserted, or inhabited by unfriendly or isolated bands of monsters or humans (as defined by Castle Table II and Sub-Table II.A. on pages 182-183 of the DMG), the settlement might be in a similar situation. In this case, roll on Castle Table II for the settlement's inhabitants. For this table, consider a hamlet to be "small," a village to be "medium," and a town to be "large." A city is also considered to be "large," and it receives an extra 10% bonus to the die roll. If humans or charactertypes are indicated, consider the settlement to be occupied by typical members of that type of settlement (farmers for a village, townspeople for a town, etc.).

The "Inhabitation" chart on page 173 of the DMG gives the population of each settlement type. Use this chart for a settlement that is not deserted or does not contain monsters. Also note that you do not have to place new major cities in the campaign if you have not planned for them; these results can be rerolled.

The relationship between a characterruled fortress and the settlement must be chosen by the DM. Perhaps the castle's master rules over the people of the settlement, which is most likely where hamlets and villages are concerned. Perhaps the castle serves as a protector of the settlement, such as for a city. The castle and settlement might even be locked in an unofficial conflict, such as when a warlord and a civilian governor are competing for political power.

76-95

71-90

96-00

91-00

Local politics

Table 5 determines the political position of a fortress inhabited by character-types. Few castles are independent and unknown to the rest of the world, especially those that are large and militarily powerful. To use Table 5, roll under the first column for the chance of independence. If the number rolled is over this chance, then roll on the other three columns; the results of these three may all apply at once. If none of the four columns indicate a political position, then start again in the first column until a position is found. The columns are explained below.

Independent: Except for an adjacent settlement, this fortress stands alone politically. Its inhabitants are naturally suspicious of strangers (-10% reaction modifier).

Allies: The master of this castle holds

treaties with 1-4 other castle masters, each of whom rules a castle of the same type (A, B, C, etc.). A treaty can include a promise of peace, mutual protection, political support, or anything else the DM chooses.

Under command: The master of this castle is the vassal of another lord, who rules a fortress that is up to four types larger on the DMG's Castle Table I scale than this one (maximum of type I). The relationship between the two masters is similar to the relationship between allies, though the lord in the smaller castle must take orders from and pay taxes to the lord in the larger castle. The larger castle is placed 1-12 miles from the smaller one.

In command: The master of this castle rules over 2-5 vassals, each of whom commands a castle that is up to four types smaller than this one (minimum of type A). These extra castles are placed in the campaign by the DM, each within 1-12 miles of the major castle.

These tables are intended to clarify, not complicate, the DM's job of creating a random castle. Obviously, they can only serve as general guidelines; the DM must be able to put together the jumble of information which this article and the DMG's tables will provide. It might take some time and effort, but the final outcome should provide a setting to interest (and challenge) PCs for many hours. Ω

Have You Resubscribed?

If you subscribe to DRAGON® Maaazine, check the brown mailing wrapper in which this issue arrived. If the wrapper has a subscription warning on it, send your mailing label, and a check or money order to: DRAGON Magazine Subscriptions, TSR, Inc., P.O. Box 72089, Chicago IL 60678.

DRAGON is a trademark of TSR, Inc. ©1989 TSR, Inc. All Rights Reserved.

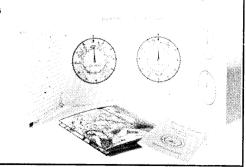
Elysian Field[®] Timetracker™

A Revolutionary New Product from Britton Designs

Now you can use seconds, minutes and hours instead of rounds in your role-playing game. Every character acts independently.

No More Rounds!

For a free brochure of Britton Designs products send a self-addressed stamped envelope to: Games Plus PO Box 126, Mt. Prospect Ill 60056 or call toll free: 800-336-2775



The heat is blistering, sweat pours down your back as you sit in full armour on your fretting war horse. It's five hours after dawn and the enemy still hasn't appeared.

Then you hear faint chanting 'Allahu Akbar, Allahu Akbar' Dust billows up and hangs in the

still desert air.

Quite suddenly, over the ridge the armies of Saladin appear, rank upon rank, waves of colour. harsh reflections, armoured knights like yourself, horse archers even now wheeling and fitting arrows to bow strings, ranks of Nubian spearsmen advancing at the trot.

But for a few minutes you have them where you want them; downhill, off balance and unpre-

Your commander, Gerard of Rideford, turns in his saddle

"Couch lances, prepare to charge" His eye sweeps along the line. He raises his lance. "We fight for Christ!"

Your horse starts at a trot, breaks to canter, then a full gallop; foot soldiers are swept aside, mounted turks pulling desperately at their reigns trying to face your charge, but it's too late as two hundred Hospitallar crusader knights crash into the Moslem

The most powerful weapon the world has seen to date unleashes itself onto the fanatical servants of Allah. Who will win?

Richard the Lionheart recreates the Crusades with all its diversity of warrior, tactics—and leader-ship. Using the step by step scenario system to introduce you to the rules, you will soon be able to simulate any tactic you wish to defeat the enemy. Never has such studied accuracy been combined with such blood and guts playability


Game Features Include:

- Dozens of troop types: Templars, Hospitillars, Turkoman, Arab, Mamluk, Royal Mamluk, Bedouin, Syrian Horse Archers, Numidian
- Troops fight in contingents, the as individually. Morale and com-bat effectiveness depend on contingent as well as individual factors.
- * The Charge is dealt with as a seperate combat activity and in realistic detail for the first time in a medieval boardgame.
- Rules for morale, heroics, Doit-Yourself scenarios and cam-paigns etc.

Published by

WOTAN GAMES. London. England. Àlan Faull & Wotan Games





RD THE I

A NEW MEDIEVAL SKIRMISH GAMES FROM ALAN PAULL.

From the world's finest designer of Medieval games, we bring you a brilliant new simulation of man-to-man combat. Arrow by arrow, sword blow by sword blow you will live out what it was like to serve in the Crusading armies of The Holy Land.

At your local games shop NOW £14.95.

DISTRIBUTED IN THE USA & CANADA BY: Iron Crown Enterprises. PO Box 1605. Charlottesville, VA 22902



Trade distribution in the UK by: CHRIS HARVEY Games TM Games

Chart House Littlehampton West Sussex

Bath Street Walsali WS1 3BY



by Matt Iden

Holding Down the Fort

Random events to enliven anyone's stronghold

hen a player character has reached the top of his profession, the first thing on his mind is often the building of a stronghold. Unfortunately, the AD&D® 1st Edition rules have few guidelines for this type of play. Finding a way to mix mundane events (such as monthly crop reports) and a few minor but troublesome occurrences (such as training accidents) with the more exciting adventures you have planned takes a great deal of time to create, let alone write out and present to the players. Yet without natural events surrounding your adventures, it's difficult for your players to appreciate what life in a fantasy fortress is like.

Use of the following table of events can add to the "realism" involved in owning land, especially a castle. Although the encounters are meant to serve mostly as filler material, several of them could be developed into adventures themselves (or, better yet, they might fit into an existing adventure that you've planned for your campaign). In general, the events are presented in order of increasing severity or local importance.

It is suggested that you use only three, at most, of these events per game month. Allow a 50% chance that an event from the accompanying table occurs each game week, and flesh out the event as you like. Note that these events are designed so that they should rarely produce disasters for the PC castle owner but demand some attention, nonetheless. Particular details about each event should, if possible, be tailored to the larger world environment (e.g., racial problems may involve kender or gully dwarves in Krynn-based DRAGONLANCE® campaigns, political problems may involve agents of the Great Kingdom in the WORLD OF GREYHAWK® setting, and so on). Tables giving weather effects, random monster encounters for patrols, and so forth may also be used in conjunction with this table.

Table results

Bad supplies: The castle has received bad supplies. The PC owner must pay an additional 10% of the castle's monthly upkeep to replace them (see the AD&D 1st Edition Dungeon Masters Guide, page 25).

Rotten food stores: The castle has received or developed rotten food stores. All who eat from the stores fall sick (a mild attack of a gastrointestinal disorder; see the *DMG*, pages 13-14). The water source (well, stream, lake, etc.) might become temporarily tainted as an alternative,

Fire: Some part of the castle catches fire (kitchen, -smithy, military stores, etc.). There are 1-8 injured soldiers or castle inhabitants who must be cared for, and the PC owner must pay an additional 5%

of the monthly upkeep to replace the lost equipment.

Excellent food stores: The castle steward makes a good deal. All food stores for one week are of excellent quality; morale (if used) is up 10% for that period.

Paining accident: While training or on a drill, 1-6 soldiers (65%) or 1-3 mounts (35%) are injured.

Minor incursion: One or more minor monsters, worth a total of 150 xp or less (several orcs, an ogre, or some wolves), enter the area controlled by the castle. If not chased off or slain, the monsters settle down and begin raiding farmlands.

Minor patrol accident: The weekly patrol suffers a minor accident (a rider is thrown from his horse, a soldier falls down a treacherous slope, etc.); 1-3 soldiers are hurt.

Disease check: Check for disease or parasitic infestation of random type, occurrence, and severity (refer to the DMG; pages 13-14).

Specialist: An expert hireling (not a mercenary) settles in the area.

Tax collector: The PC castle owner's staff gains a dishonest tax collector who embezzles funds; reduce tax income by 2-5% until the embezzler is caught.

Bard/caravan: A wandering bard visits for several weeks for a small nightly fee; he may have news of interest to the PC. An alternate possibility is to have a merchant caravan arrive with materials of particular interest to the PC.



Random Events for Castles

1d100 Event

01-04 Bad supplies

05-07 Rotten food stores

08-10 Fire

11-13 Excellent food stores

14-17 Training accident

18-20 Minor incursion

21-23 Minor patrol accident

24-26 Disease check

27-29 Specialist

30-32 Tax collector

33-34 Bard/caravan

35-37 Minor racial clash

38-40 Mine problems

41-43 Upkeep check

44-45 Spy appears

46-47 Dam needed

48-49 Duel, nonmagical

50-51 Duel, magical

52-53 Moderate incursion

54-55 Knight's challenge

56-57 Crime

58-59 Sanctuary

60-61 Severe patrol accident

62-63 Hunting accident

64-65 Moderate racial clash

66 Cleric leaves

67-68 Sage

69 Magic-user leaves

70-71 Rivalry

72-73 Obnoxious druid

74-75 Lycanthrope (town)

76-77 Expert hireling sickens

78-79 School

80-81 Alcoholic

82-83 Bard (spy)

84 New religion

85-86 Patrol attacked

87-88 Ambassador

89 Ambassador (spy)

90-91 Missing patrol

92-93 Major racial clash

94 Gray war

95-96 Lycanthrope (castle)

97-98 Assassin

99 Emissary

00 Major incursion

Minor racial clash: A minor racial clash occurs, such as a half-orc moving into a predominantly demi-human area or an elf and dwarf arguing over politics. Intervention by the PC to quell trouble will usually solve the problem. Otherwise, a fight may result in the near future.

Mine problems: If there is a mine in the region, it "plays out," floods, or develops other problems. If no mine exists, a small vein of valuable ore is discovered, suitable for mining.

Upkeep check: If the PC owner has not paid his castle upkeep fee, he pays for it in another way. For every 5% of the upkeep that is not paid, one minor accident occurs (stones from the walls give way, doors fall off hinges, etc.). To stop these accidents, the PC must pay double the upkeep fee next month. Note that this will never happen when a castellan is in charge.

Spy appears: A standard hireling becomes a spy for a neighboring (but not necessarily evil) local lord. The hireling avoids causing trouble and continues to do his job well.

Dam needed: If the stronghold is by a river, a dam is needed to prevent spring flooding. The cost is equal to a wooden building (DMG, page 107).

Duel, nonmagical: There is an unsanctioned duel between two soldiers, possibly between two officers of the castle guard. Subject to the DM's discretion, one combatant is killed or injured. How will the survivor(s) be punished? What will the relations be between the allies and underlings of each duelist? This situation could include any duel that does not involve spell-casters.

Duel, magical: A duel is fought between spell-casters who are not a part of the castle's staff. The duel takes place in the nearby town or countryside; at least one building is damaged, and some citizens may be injured. The locals cry for justice and vengeance. It is possible that other local spell-casters might band together to protect the duelists.

Moderate incursion: One or more monsters, worth a total of 500 xp or less, enter the area controlled by the castle. If not chased off or slain, these monsters will settle in and begin raiding the countryside, eventually attacking merchant traffic.

Knight's challenge: A knight errant (4th-level cavalier of exceptional abilities) challenges any fighter of equal level in the castle to a duel, to one-half total hit points. The knight will not leave until he is defeated or defeats 10 fighters. If defeated, he assists in the castle defenses for one month (but will not go on adventures with the PCs).

Crime: A fairly serious crime is committed in either the castle or in the nearby town. Those responsible may have to be tracked down or found by investigation. Possible crimes include robbery, forgery, fraud, murder, kidnapping, arson, or plotting to overthrow the PC's rulership.

Sanctuary: A local church gives sanctuary to a suspected spy, thief, or other suspected criminal and refuses to turn this person over to the PC castle owner.

Severe patrol accident: A castle patrol suffers a severe accident (rock slide, washed-out road, etc.); 1d4 - 1 soldiers are killed, 1-6 soldiers are injured, and 1-4 mounts are injured or slain. There is a 5% chance that this "accident" was a trap set up by an enemy.

Hunting accident: There is a hunting accident, and a guest or henchman of the character is hurt. Bad relations between the injured character and the PC may result

Moderate racial clash: A moderate racial clash is instigated, and the demi-humans of the town and castle take sides. Some of the local humans also take sides (miners with dwarves, foresters with elves, etc.), but most want the quarrel to end quickly. Intervention is necessary to end the feud.

Cleric leaves: If the highest-level cleric serving the castle owner is not a henchman, he is called away for religious duty. There will be no replacement for 6-8 weeks.

Sage: If the PC owner is a spell-caster, a sage is attracted to the area because of the character's academic reputation. This does not mean that the sage will take service; it just means that he will be in the area and available for consultation. The sage might also visit the castle frequently to talk with the character, to trade information, or to be part of the happenings of the court.

Magic-user leaves: If the highest-level magic-user in the castle is not a henchman, he leaves to further his career. No replacement is immediately forthcoming.

Rivalry: A stiff rivalry begins between the two highest-level NPC spell-casters at the PC's court. Both trade insults, attempt to embarrass the other, and may even attack each other. The servants and students of each defend their master, adding to the problem. Intervention by the PC is necessary to prevent an escalation of the problem.

Obnoxious druid: A mid- to high-level druid comes to the PC castle owner with severe demands to curtail deforestation, overgrazing, or magical tampering with the weather. He becomes a pest at court, but he may find sympathy with some residents in town.

Lycanthrope (town): A lycanthrope, posing as a town guard, normal merchant, or some other person in frequent contact with people, begins murdering townspeople. Paranoia and hysteria strike the town when the murderer cannot be found.

Expert hireling sickens: An expert hireling in the character's pay (such as an armorer) becomes seriously ill and cannot perform his normal duties. If not healed, the NPC will eventually die. The DM should select any serious disease from the AD&D 1st Edition DMG, pages 13-14.

School: An NPC henchman requests

permission to set up a school or guild within the castle. Greater interest could be added if the NPC is of an unusual NPC class (such as one found in the Best of DRAGON® Magazine anthologies).

Alcoholic: One of the character's expert hirelings is found to be an alcoholic, remaining in a stupor most of the time. This may be dangerous if the hireling is an officer or castellan.

Bard (spy): A bard entering the area is a spy. Through the use of his talents, he attempts to get important information from hirelings of the castle owner, otherwise appearing to be friendly.

New religion: Clerics and followers of a new religion request permission (or simply begin) to settle in the area.

Patrol attacked: A hit-and-run attack is made on one of the castle patrols by bandits, wolves, etc. The outcome of the fight and casualties are left up to the DM.

Ambassador: An ambassador from a neighboring lord approaches the character for one of the following reasons: to band together against a rival lord; to form a joint expedition to hunt down bandits or humanoid raiders; to form a trade agreement; to settle a border dispute; to look for a wanted criminal or monster; or to invite the character to a tourney, wedding, or festival.

Ambassador (spy): An ambassador from a neighboring lord feigns good intentions while actively spying on the character and undermining him in any way (such as secretly harming or killing hirelings or other diplomats, or spreading rumors and lies about the PC).

Missing patrol: An entire patrol is missing. The DM must decide what happened to it, though there is a 40% chance that the patrol is merely very late, having run into some sort of serious trouble on its

Major racial clash: There is a major racial clash, either resulting in a riot, murder, arson, or other serious crime. Intervention is required to prevent further bloodshed and fighting. As an alternative, a feared monster or character (such as a stone giant) attempts to move into the area to make a living for itself. This monster is not necessarily hostile.

Gray war: A gray war (a conflict between two rival thieves' or assassins' guilds or between two secret religious cults) begins. It may be well under way before the character is even aware of it. The secret war will eventually snowball and create numerous problems for the PC castle owner.

Lycanthrope (castle): A castle official, unaware of a hereditary disorder he possesses, begins monthly attacks on castle guards, valuable war horses, important guests – possibly even the PC owner. He reverts to his normal form by day, ignorant of the nightly attacks.

Assassin: If there is no assassins' guild, a free-lance assassin goes to work for the

best price. He should be very difficult to find or even reach. One of his first targets is a friend or ally of the PC owner.

Emissary: An emissary from a nearby race (demi-human or other) comes to court. Delicate diplomacy is called for; good role-playing may result in an alliance or other large gain. Bad role-playing may result in a major loss or even a war for the PC castle owner.

Major incursion: One or more powerful creatures, worth a total of 10,000 xp or less, enter the area controlled by the castle. If not immediately chased off or slain, these monsters will eventually attack the castle directly and attempt to loot it, either slaying or capturing all its inhabitants. As an alternative, the DM may substitute a major outbreak of plague, a devastating fire in the castle or nearby town (or in the surrounding lands), or a similar event. It is possible, too, that this event is helpful the monster that arrives may be of good alignment and be able to help the PC in some manner.

[Other sources on information on events for castle owners include: 'Meanwhile, Back at the Fief..." and "Armies From the Ground Up," in DRAGON® issue #125; "The Life and Death of a Castle," in issue #121; and the "Events and Encounters" chapter in Oriental Adventures.]



FIRST THE BOOK. NOW THE MODULE.

TSR introduces the module, Curse of the Azure Bonds based on the nationwide bookstore best-selling novel, Curse of the Azure Bonds.

Player-characters wake up to find bizarre magical sigils etched upon their arms. Far from a blessing. the azure-hued marks bind their destiny, and the player-characters must work their way through a wild adventure to get rid of their cause.

AND COMING SOON... THE OFFICIAL AD&D® COMPUTER MODULE. **CURSE OF THE** *AZURE BONDS.*

AD&D, ADVANCED DUNGEONS & DRAGONS, FORGOTTEN REALMS, and the TSR logo are registered trademarks owned by TSR, Inc. \$1989 TSR, Inc. All Rights Reserved.



hobby shop!



by Arthur Collins

Strongholds Three

Three ready-to-use castles for any fantasy campaign

Editor's introduction

What exactly might a fantasy castle look like? Most castle maps and diagrams created in fantasy role-playing games by players and game masters show improbable features such as a 1'-thick outer wall or an interior layout resembling an above-ground dungeon. However, Arthur Collins, contributing editor for DRAGON® Magazine, has created several fantasy castles that bear the ring of authenticity. We present some of his designs in this article. These castle plans may be dropped into any fantasy game campaign; perhaps player characters will even gain these castles for their own in time — or decide to invade them.

Littlefang

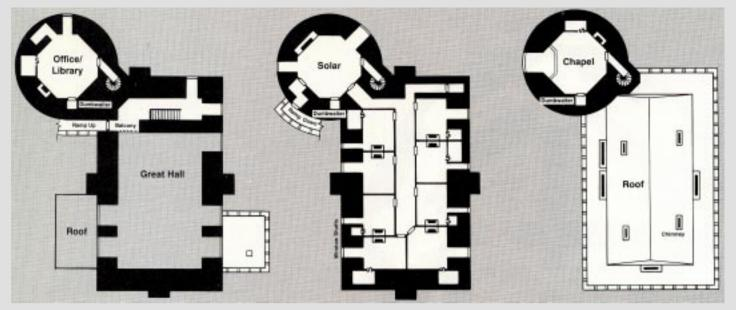
Castle Map Illustrations by Diesel

Littlefang is a very small castle, but as its name implies, it has teeth with which to bite those who come within striking distance. It was designed to be placed in a strategic location in mountainous country, such as overlooking a pass or on a rocky ridge above a mountain valley. It is the sort of castle that a small band of nasties might occupy, perhaps a bandit or brigand gang. On the other hand, there is nothing sinister about its layout, in and of itself. Littlefang might suit itself well to a mountainous (and often ignored) outpost, a toll-collecting stronghold, a magic-user's retreat, and many other purposes.

Littlefang's walls are not very formidable, but in steep terrain, they need not be massive ones. The gatehouse is a double set of barred double doors with a portcullis between and a murder hole above. Beyond the gatehouse is a walled ramp, leading up to the castle gate proper.

The barred double doors of the castle gate are flanked by the rectangular gate tower (beneath which is the dungeon) and the castle's forebuilding. The bailey wall stretches between U-shaped towers, each of which is crossed by a wooden plank. In case part of the wall is actually taken, kicking out the plank or withdrawing it hinders the attackers in their attempt to overrun the rest of the wall. Open stairways lead up to each section of the wall. A smithy and a stable (both one-story buildings) are found here. Built up against the





SECOND LEVEL

THIRD LEVEL

FOURTH LEVEL

donjon's wall are a two-story barn and a one-story mews (for falcons and hawks trained as message-carriers).

The rectangular donjon rises three stories and is crowned with a pitched timber roof. Slanted window shafts let light and air down into the basement level, and great window shafts in the upper reaches of the great hall perform the same function. The keep tower sits upon a raised mound of earth (called a motte), giving an odd, split-level appearance to the castle.

Access to the castle is gained through the forebuilding, a rectangular, enclosed

stairway leading up to the gallery of the great hall. Access to the upper stories of the castle is gained only by ascending to the balcony above the great hall, then exiting the donjon onto a ramp above the postern gate leading up to the next level (the third story), where entry to the keep tower is gained. A spiral staircase winds from basement to topmost turret, where the master of the castle might have his study (reached by a trapdoor). Note that access to this stair is also possible from the cellar, where it is hindered by a locked gate of wrought iron.





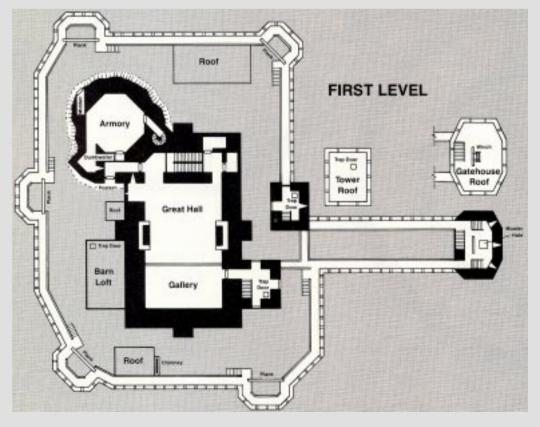
SIXTH LEVEL




SEVENTH LEVEL



ROOF





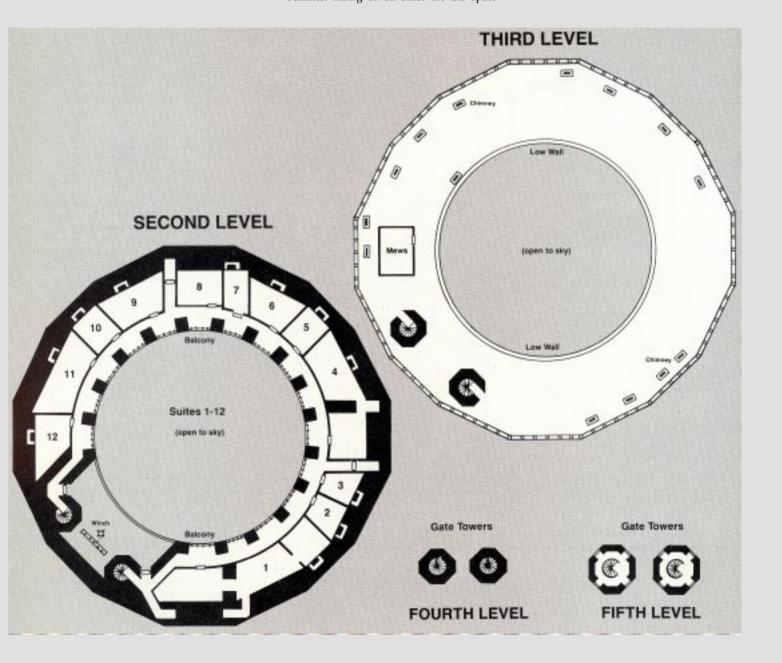
with a flat top, with two trees on top of it. The illusions affect all within sight of the castle, and those within 100 yards of the place are also affected in such a way as to think they are actually climbing a hill and looking out from its summit, while all the time they are walking around the castle's outskirts,

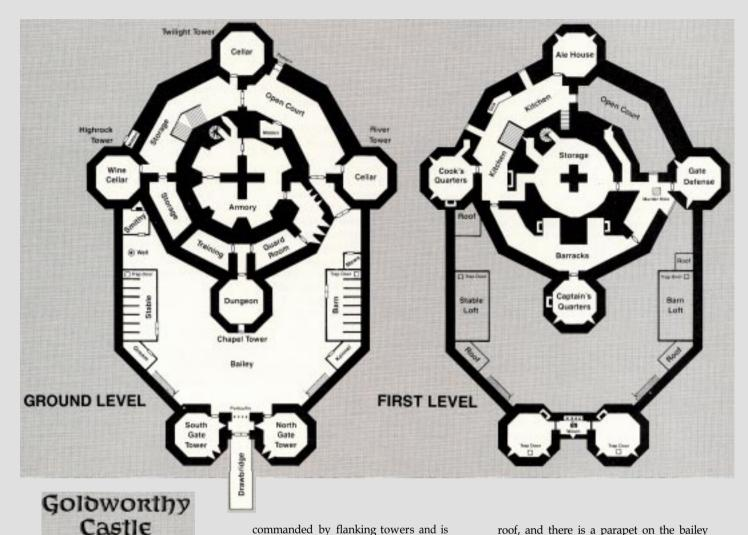
While the illusions around Niriath Henning could not be permanently dispelled without great power and knowledge, the local human folk would undoubtedly know of the castle's sinister reputation as a secret home of the elves, and they would shun it (especially after dark). Such locals might conceive of Niriath Henning as a magical hill that opens at various times to admit the tricky elves to the outer world, where they entice unwary persons to come back to their underworld haunts. In

local tales, such persons disappear for long periods of time, and upon their return they often rave of nights of riot in the elf hill. (Their former neighbors usually avoid these persons as fey.)

While such behavior might not fit most people's conception of elfkind in role-playing games, it forms a part of an ancient attitude toward elves in real-world British folklore. Thus, I created an elven race made up of powerful illusionists of chaotic-neutral alignment to fit this old view of them. In standard AD&D® campaigns, their place might well be taken by valley elves or a variant thereof.

In the center of Niriath Henning, exposed to the sky, is a paved courtyard with a fountain and pool in its middle. All around this courtyard are trees and benches. Rising on all sides are the apartments of the castle. The interior ring of the two upper stories is an open gallery, tier over tier, beyond which are the doors of apartments and suites. The great hall itself is open to the courtyard. When feasting is going on, the noise of singing, music, talk, and laughter would easily be heard beyond the hill, frightening lonely passersby. Braziers for light and warmth are placed all around (though their light would not be visible through the illusions that mask the whole), and beautiful statuary and benches are arranged to their best advantage. Beneath all lie the deep chambers of the lord's laboratory, the guardrooms, and the dungeon, together with a secret postern tunnel to the outside.





Goldworthy Castle gets its name from the expression, "worth its weight in gold." It was designed to be a small, almost impregnable fortification, and all other considerations were subordinated to this purpose. It is the type of castle that would probably belong to a warrior noble, such as a middle-level baron or count. Considering the overall worthiness of its design, it might be a royal castle commanded by one of the king's lieutenantsin-chief or generals. Not many nobles would be able to conceive of and pay for the construction of this little gem. Unless it were very old, one would expect to find this tough little castle in an area newly conquered or very close to a possible enemy. Goldworthy has no frills that would mark it as the center of a pleasure estate. Its purpose is military, first and last.

The castle itself sits by the course of a river, which gives it a command of river traffic. It is surrounded by a moat approximately 20' wide and equally deep. This moat is connected directly to the river by a canal, thus insuring that the moat does not stagnate. If you wish, you could place weirs in the canal, thus insuring that the moat does not stagnate. You could also place chains across the canal to keep shipping away from the castle proper. There is a small bailey (open area) between the central keep and the gate. The gate is

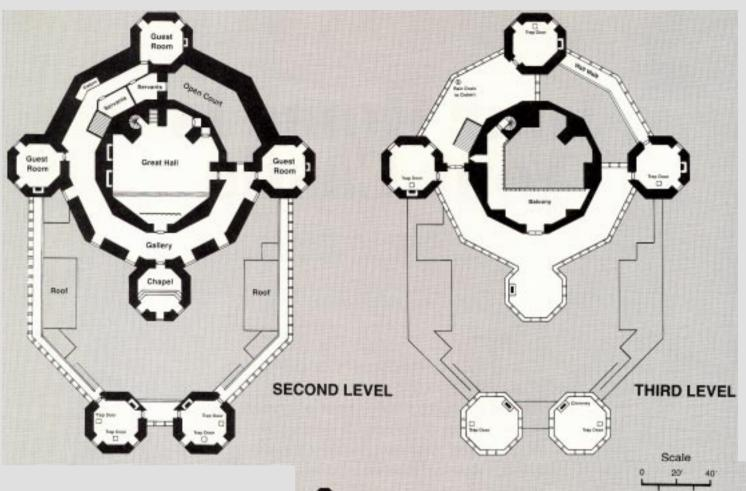
commanded by flanking towers and is penetrable only by a drawbridge. The central keep itself rises out of a girdle of stone, which connects it to four towers, which also command the moat and the curtain wall. Anyone forcing one's way into the bailey must then penetrate the girdling forebuilding and run a dangerous gauntlet up a curving stairway to enter the keep itself, whose only entrance is from the forebuilding roof. However, the defenders within the keep have almost unlimited access to every part of the castle from within, while the attackers are channeled rather neatly to their disadvantage up the stairway.

The two gate towers (Northgate and Southgate) are mirror images of each other. They are each three stories high, with flat timber roofs floored with slate, surmounted by crenellated battlements. Arrowloops at the basement (ground level) and first-story level, and shuttered windows at the second-story level command the entryway. Between them is the gatehouse, which consists of a barred double door on the outside and a portcullis worked by a winch on the first story on the inside. Access to the upper floors is by way of trapdoors with ladders. The drawbridge is not of the counterweight type, but is drawn up by great chains set in the gatehouse wall on the second story. The second story of the gatehouse is also its

roof, and there is a parapet on the bailey side, overlooking the inner approach. In time of attack, this area would be hotly defended, especially by archers.

The bailey is an open area of packed dirt enclosed by the gate, wall, and keep. Various wooden outbuildings are built into the wall's inner face: a smithy, whose forge's flue is built into the keep wall; the castle well; a stable and barn, each with an upper loft; a kennel for dogs; a mews (for hunting falcons); and a small one-story house for the grooms and such who attend to the animals. Open stairways lead up the side of the walls to the battlements. The battlements alternate crenellated arrowloops for archery with waist-high parapets for hurling objects down on foes.

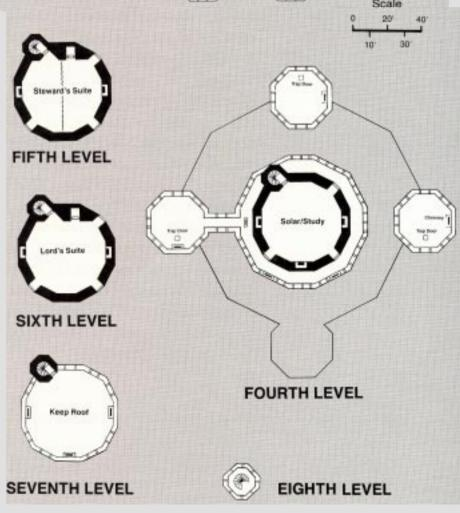
Surrounding the central keep is the forebuilding and its towers. The inner gate is in the north corner of the forebuilding, and its approach is commanded by various arrowloops as well as the heights above. There are two massive, barred, double doors that lead into an open court on the northwest of keep. Invaders must traverse the open court under fire from above to reach the western doors, which give entrance to the forebuilding itself. Once in the forebuilding, there is a long stairway ascending the southwest face of the keep, with inner arrowloops to hinder ascent. This stairway leads onto the open roof of the forebuilding, where another gate



between Highgate Tower and the keep bars further entry. This barred double door must be forced, only to reach the eastern face of the keep where yet another barred double door forbids entry to the Keep itself. Note that the stairway is completely closed off from the rest of the castle. It is strictly a one-way proposition.

The door to the keep opens onto a balcony above the great hall. Directly opposite are high windows which let in light. Descent is by either jumping over the balcony railing to the hall 15' below or by descending the spiral stairway in the southwest corner of the balcony. Either way, one is inside the castle at last. The great hall is the center of the castle, and communicates with all its parts, allowing the defenders to quickly run to meet any threat, without having too many people at the wrong place at the wrong time. It should be noted that the dungeon in the Chapel Tower receives its light only from a sloping window shaft coming down from the first story, where it is strongly barred.

Despite its forbidding nature, Goldworthy Castle is a very livable place, with conveniently placed window shafts, adequate quarters for its lord, and a capacity to house a fair number of troops and retainers.





Your Home Is Your Castle

And there's more to castle-owning than meets the eye

by Patricia Cunningham-Reid

he adventurers haddled at the bottom of the castle wall. After making it this far without being seen, they were reluctant to tarn back. But how would they get in? Byrnel the thief looked up the wall as the draid Ralt Gaither silently reviewed his list of spells. The magic-user Sharla considered once again the wisdom of taking the castle by conce. That's what the warrior Niwatch wanted to do, she knew, and she had some spells that would help. But did they have what it would take! The castle would have between 20 and 100 people inside. Coald her magic missile bit someone at the top of the castle wall? Could a stone shape spell cat a hole in the base of a castle's wall? The prospects weren't promising.

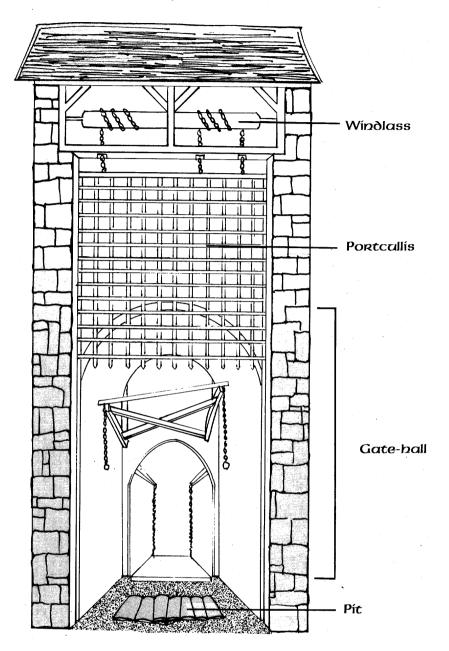
The architecture of and lifestyle surrounding European-style castles can be of vital importance to player characters, primarily because the castles PCs encounter in fantasy games are likely to be built with some of the same features. Druids might be interested to know that the *stone shape* spell will not put a hole completely

through a castle wall. Rangers should understand the slim chance of hitting someone at the top of a wall with an arrow. Scouting PCs would be interested to know what a moat might contain before they swim across it. Castles can be held by a handful of men against an army; fighters need to understand how this is done

before they storm the walls,

The following material is largely drawn from historical sources on castles. The use of magic in gaming, even on a small scale, might produce drastic differences in the ways castles are built, maintained, and attacked.

A fortified entry, from the inside



What is a castle?

A castle is not merely a building surrounded by stone walls. A castle is built both for defense and as a residence for its lord and his family. It is this dual purpose that sets the castle apart from a fort or manor.

To provide for the castle residents, however, the castle is also an estate and has land that is farmed by the local peasants. It serves as the local government and is a social center for the countryside, as well as the barracks and residence for local knights, hired guards, and their families. The castle is the home of the local blacksmith, armorer, carpenter, and miller. The only prison for the area is here. All forms of recreation, from tournaments to fairs, are located either within the castle walls or just outside them. All education is

located in the castle, including reading and writing, training to become a knight, and apprenticeships to various trades. Not all villages have a church, but the castle might have one or two chapels and the only priests outside of monasteries and cities. The castle is, in short, the center of all local activity.


Often, castles are pictured hanging onto a cliff edge, offering a romantic look at the sea and countryside. The location of the castle is not, however, chosen to provide a pretty view. Castle sites are selected with care. They are placed to guard or protect an important seacoast, mountain pass, road, river, or city. Particularly fertile farmland might also warrant a castle. The more important the site, the bigger and better defended the castle.

Castle residents

A king might own many castles. He and his retinue might regularly travel from one castle to another to check on the management of the countryside, overhear major problems in the area, and prove his sovereignty. With the king in residence, castle life bustles - entertainment, housing, and fine meals are required for dozens of extra people. This often requires the temporary services of most of the neighbors. When the king moves on, the castle employees are left to clean the rooms and moats, replenish all supplies, and pay the temporary help. The castle is ruled by a constable (called a castellan in the AD&D® game) until the king's next

Although the king does not personally own all castles in his domain, his permission is required to build one therein. When conferring a title and land on one of his sons or loyal retainers, the king grants permission for him to build a castle. At such a castle, the lord is sometimes absent for long periods of time due to war or service to his king. However, the lord's family is permanently in residence.

In addition to the lords immediate family, most castles (using history as a guideline) are inhabited permanently by a constable and about 30 men-at-arms, with a chaplain, an artiller, a smith, a carpenter, and a mason, with janitors, watchmen, and other housekeepers. The lady of the castle has several maidens or waiting women, and her children are cared for by a nursemaid. During a siege, the average castle can be defended by up to 100 knights and 100 men-at-arms. Although most of these men are not permanent residents, room is available for them in case of emergency. (For more information on castle residents, see "The Care of Castles" by Katherine Kerr, in the Best of DRAGON® Magazine Anthology, Vol. IV)



Building castles

A castle is built primarily using local labor and materials; sometimes the labor and materials are actually paid for. The castle is funded through taxes placed upon the local inhabitants who, the lord often claims, are safer due to the castle's presence. (Which inspires the question: Why would someone attack the peasants if the castle isn't there?)

Building a castle is expensive. It cost £7,000 to build parts of the hold and outer wall of Dover Castle, at £1,000 a year. The king who built this castle paid for it from his income, which was about £10,000 a year. To give a better perspective of how costly this was, consider that a knight in medieval times could live comfortably on £10-20 a year.

Building and maintaining his castles can be a king's largest single and continual expense. The AD&D 1st Edition *Dungeon Masters Guide* (pages 106-108) and the D&D® *Master Players' Book* (page 28) have information on the costs of building a castle, but a DM allowing a character to build one should evaluate these expenses carefully against the type and size of castle desired.

Originally, castles and forts were built of wood. In warfare, these structures didn't last nearly as well as their stone counterparts, but in many places stone was scarce and wood was readily available. Also, stone had to be cut without the use of the tools we have today. Hand-cutting rock is neither easy nor quick. As a result, castle construction should take place from spring to fall, and one stone building may take around five years to complete. Because of this, most castles are a combination of wood and stone. The buildings that are not directly related to defense are usually of wooden construction (such as the chapels, smithies, and kitchens). Stone buildings are built from sandstone, flint, granite, and sometimes limestone.

The inner and outer castle walls circle the castle and are usually three layers thick, designed much like a sandwich. A fill of gravel, dirt, and pebbles separates the layers of large stone blocks. A good stonemason would be able to fit the stones together leaving very few cracks.

Most castles start as small motte-and-bailey castles, as detailed in the following section. However, throughout history, the needs and purposes of castles changed; as the need for a stronger, larger, or more comfortable residence grew, so grew the castle. If built on the location of an old fort or castle, the original building was sometimes used as the base for the castle keep. Additions would be built around the outside of the castle, and the keep would be used as a residence while the newer sections were completed around it.

Castle construction

Basic castle construction starts with the motte-and-bailey castle. The motte is a hill or mound, either man-made or natural, upon which the main building or keep is built. The surrounding walled courtyard, called a bailey, provides protection for the keep. If the motte is man-made, the keep is usually wooden, as the motte is not strong enough to support a stone tower. For this reason, early castle designers frequently built castles on flat land with an aboveground basement, which was then surrounded with dirt for a man-made motte.



A man-made motte has several advantages. First, it can be built anywhere. An important site can have a motte-and-bailey castle built right next to it, as the lord does not have to look for a natural motte. Also, the motte can be created in any shape or size, depending upon the surrounding ground. When digging the ground for the motte, a careful designer may also create a moat. A man-made motte is usually 50-120 high and 50-300' across, with steep sides. If a natural hill is used, the castle is designed around its size and shape.

The growth of a castle is not always anticipated with accuracy, and the site for each castle is not always determined by the flatness or size of the ground on which the castle stands. Thus, each fort grows as the land around it allows, and very few castles have common layouts. Each castle is unique, fitting into the needs and whims of its lord and land. Despite this, castles do have some common structures, such as outer walls, an inner building, and fortified entrances. As architecture was studied more by the castle designers, more advanced designs were introduced – not to make the castles look better, but rather to make them more defendable or livable.

Although the castle is mainly a fortress, it must be flexible and be able to sustain life within it year-round. Most buildings

and rooms are designed for as many uses as possible. Rooms are located in the great hold, around the inside of the palisades, as part of the gatehouse building, or as small separate buildings.

Although it is easy to romanticize about castle life, in reality it was and is quite grim. Castles are often cold, dark, dank, and drafty, and give little or no privacy to the tenants. Comfort in a castle means having a room with a fireplace, covered windows, and maybe some tapestries on the walls to block drafts and offer insulation. Chairs and sofas are frequently


ornate but not comfortable to sit in. Lights are kept lit in the main rooms but not in others, and seldom in corridors. Even in daylight, a scroll or spell book will be difficult to read unless the reader is standing next to an arrow slit of an upper-level window. (The advantage to this, of course, is that thieves have little trouble hiding in shadows even in the main rooms and halls.) Magical light would be of exceptional help. Straw is used instead of carpets and is replaced only once or twice a year. In the Middle Ages, clothes were rarely washed and were worn until they rotted, and people neither bathed nor washed for fear of

catching their death of cold or disease.

Marriages, as with all jobs, were arranged and planned by the lord or king to benefit the castle or country as a whole. Superstition ruled the peasants, as well as many knights and nobles. Individual desires of a castle's people were of little concern.

The hold

The hold, originally called the donjon or keep, is the innermost section of the castle. It is a miniature fortress in itself. In fact, when a castle is built around a fort,



the fort often becomes the hold. In castles without a separate hold, the gatehouse is frequently built with several stories to provide rooms traditionally found in the hold.

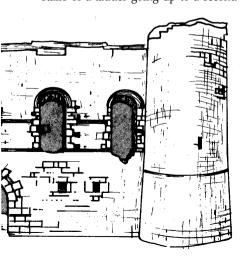
The hold is used during peaceful times for the residence of the lord and lady, as well as most of the castle staff. During war times, the hold is a last resort for the defenders. Consequently, the hold has to be independent from the rest of the castle in case of siege. A well and provisions must be available. Foodstuffs - including salt for preserving meat, livestock (or preserved meat), ale, cheese, beans, oats (for the horses), charcoal, and firewood (for cooking and defense) - are stockpiled and monitored by the lady of the castle. (Picture the keep during siege - the first floor filled with lowing cattle, bleating sheep, and clucking chickens. The noise might not be too bad at first, but imagine the smell after a couple of weeks with no fresh straw!)

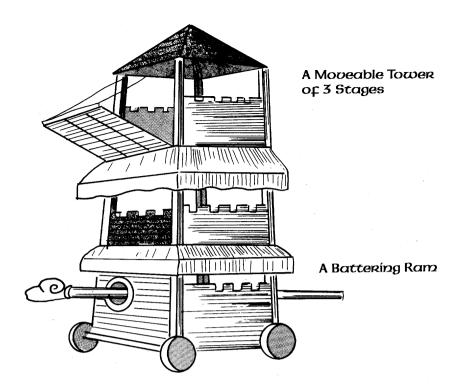
As time goes on, the demand for comfort grows. Consequently, additions to the castle might include more comfortable residences, and the royal family might move to a separate building within the castle walls. Frequently, the old residence in the donjon becomes a prison for higher-class prisoners.

Some of the later historical castles were designed to include a prison. These prisons were moved underground (hence, the evolution of the name from "donjon" into "dungeon"). However, the higherranking prisoners were still kept in an apartment rather than a dank, smelly prison. This was especially true of women captured as hostages.

The hold is a series of rooms and floors, usually with a great hall and a kitchen on the second floor. Kitchens are used during the day for cooking and at night for the bedding of the kitchen workers or the female castle staff.

Many holds have a front building that controls access. The front building contains a guardhouse on the first floor and stairs or a ladder going up to a second





guardhouse, which leads into the great hall. The first floor has no exterior doors. (This makes going out for a stroll a real excursion.)

The great hall is used during the day by the majority of the residents for all meals; it is also used as a meeting place for the lords court (often for dispensing justice to the general populace). At night, this room beds most of the male castle staff. During celebrations, the straw on the floor is changed, the tables are scrubbed, and banners are hung around the walls. Unfortunately for most inhabitants, celebrations are infrequent.

The great room has a well and a privy chamber (the toilet). The privy chamber consists of a long-passage going almost through the entire outer wall. A hole in the floor lets waste drop down outside into a moat or ditch.

Apartments or sleeping chambers fill most of the second floor and are reserved for the lord, the lady and her maids, their young children, their nursemaids or servants, special guests, knights, and house officials. Each apartment consists of one or two connected rooms. The lord and the lady usually have separate apartments. The castle lady and lord each sleep with a servant at the foot of the bed.

The women's dorm is also located in the hold. This dorm contains one or two rooms reserved for the lady's maidens or waiting women, and it is used during the day by the lady and her gentlewomen for sewing, weaving, spinning, and socializing. At night, this becomes their common sleeping area.

Most castles also have a solar, a private room that resembles a study, reserved for the castle lord. This is located in the great hold on either the first or second floor. The solar is sometimes a part of the lords apartments but is frequently separate. Because the solar is the lords retreat, it is often more comfortable than the rest of the castle.

In addition, towers are usually located at each corner of the hold. These contain circular staircases, privy chambers, and small guardrooms. The towers might also be topped with turrets.

Walls and baileys

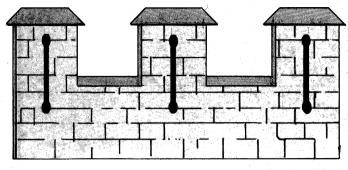
Sometimes, the hold is built against the outside wall (the palisade or curtain), but often the hold has an inner bailey (sometimes more than one) and outer bailey. The bailey, also called the ward, is the land surrounded by a ring of walls.

During peaceful times, the inner baileys are used for flower, herb, and vegetable gardens. Frequently, the outer bailey is very narrow, consisting primarily of a ditch. When a larger bailey is available, it is used for sword practice, as a market-place, for smithy work on hot days, or for various other activities.

A series of buildings are often built into or against the walls of the inner bailey. These buildings might include a smithy, a mill, the stables, one or more chapels, a larder, schools for the pages, barracks for the men-at-arms (for a lord constantly worried about sieges), storage rooms, a cobbler's shop, a brewery, a hospital, a bakery, a tailor's shop, and so forth.

These inner walls are usually taller than the outer palisades, but they are just as strong and with all the outer-wall defenses. The inner wall has one primary gate between the inner and outer baileys. This is sometimes a simple door, but it is more frequently a series of gates.

The base of the wall is often over 20'



Crepelles and Oilets

thick and narrow toward the top. Most walls, however, are between 10-12' thick. The walls are up to 40' high. Inside the castle, all walls are propped up with wooden supports.

Castles and warfare

Castles might be attacked by a king's army when a lord becomes disloyal, or by an invading army whenever the army gets restless or the invading leader becomes greedy. An attack on a castle is an attack on its constable and lord. No one gets to be either a lord or constable without frequently proving himself to be a strong and resourceful leader, so any group attempting to overcome a castle should assume that the residents are smart, strong, and eager to win. Most castle residents realize that losing the castle means losing their home, family, and money, if not their lives.

Many medieval castles started as simple affairs with minor defenses, but as the art of war developed, the art of castle defenses also developed. Most of a castle's defenses are built into the castle, rather than provided by knights and men-at-arms. Because such defenses can be rather awesome, small groups of attackers rarely attempt to lay siege to a castle, instead preferring to infiltrate during a fair or on market day, or else stage a commandostyle raid under darkness.

Laying siege to a castle is the primary tactic used by armies to overcome it. Cut off from all supplies, an ill-prepared castle will not last long. However, a siege is a strain for everyone involved, defender and attacker alike.

The knights in a castle under siege are usually either hired by the castle's lord or work a specified number of days per year in payment for their fiefs. Knights can get very expensive, though. Worse yet, the peasants in the surrounding countryside usually expect the castle's lord to take them in and offer them shelter in wartime. This gives the lord a great many mouths to feed and very little space or privacy in which to work. Therefore, the lord is interested in keeping a siege short. (A heavily armed castle means either the

owner is expecting a siege, is preparing for battle, or is very rich.)

Things are little better on the other side of the wall. An attacking army needs to be two or three times as large as the defender's forces because the attackers have no walls or buildings to protect themselves. These men are hired by the attacking lord and have to be paid well to keep them from deserting. At planting and harvesting times, and in bad weather, the attacking lord might find his army dissolving around him.

For these reasons, both the defenders and the attackers want to keep the sieges as short as possible. To ensure this, the attacker starts by requesting that the castle lord surrender — this request is sometimes sent in a letter to the castle before the attacking army has even gathered. The lord usually refuses, as battles are loved by most lords (and surrendering would leave him and his family both homeless and penniless).


Once the surrender is refused, the attacking army is assembled, approaches

the castle, and destroys all crops, cattle, and cottages along the way. This is meant as an insult to the lord who is responsible for the well-being of his people and land. Once at the castle, the army surrounds it, attempting to cut off all escapes and supplies. The army leader then parleys with the castle lord. They usually discuss their reluctance to give up, whether either side expects reinforcements in a short time, and the season and weather (for the sake of war, not for the sake of conversation). If reinforcements are expected, the two might agree to siege for a specified number of days or weeks. If the reinforcements show up by then, the siege ends under the assumption that the side receiving the help would win. If no reinforcements are expected, or if the two sides cannot agree on a deal, the attack begins in earnest.

The lords castle, however, is designed to shelter and protect his own family and retainers, not the entire countryside. His wife or the castle constable is responsible for insuring that enough livestock and grain is available for sieges. However, if the defending lord sees that his resources of food are getting low, he sometimes sends the peasants out of the castle. If the attacking leader lets them through his army lines, they wander the country looking for shelter until the siege ends - their own homes having been destroyed by the army. If the army leader does not let the peasants through, they are caught between the two forces, completely defenseless.

Offenses

Bows and crossbows: A castle can be cheaply and easily attacked with the use of arrows. These can be shot from a distance, and the bowmen do not need extensive training or skills — that is, they are cheap to hire in comparison to knights.



Bores and picks: Castle walls are usually built out of stone. A pick or bore can be wedged between the stones to pull them from the outer layer of wall. Once the middle layer of rubble is cleared away, the bores and picks can work on the inner layer of wall, creating a hole big enough for the knights and bowmen to gain access to the castle interior.

Battering rams: A large tree trunk can be swung at a wall or gate, causing the obstacle's gradual weakening and the eventual appearance of a hole in the defenses. The ram can be held by men or else hung from a frame by ropes or chains, to be swung with greater ease.

Tunnels: A tunnel is often dug under the moats, ditches, and castle walls. Tunneling is one of the most feared offensive tactics, as this often causes the entire wall over a tunnel to crack and fall. Also, once the tunnel is well started, the defending army can rarely stop the tunneling.

Machines: Stone-throwing machines are commonly used against castles. They can also be built on top of towers for added advantage. These machines throw stones at the wall to weaken it or into the castle to demoralize the defenders. Some machines might be used to throw primitive types of chemical explosives.

Fire: Older castle buildings are frequently made of wood. This makes fire a perfect offensive weapon. Fires can be started by using burning arrows or large throwing machines that hurl burning masses of pitch.

Towers: Frequently, the enemy force builds towers of wood (called belfries) to use against the castle. Used at a distance, belfries can hold a large complement of archers to shower the-castle interior with arrows. Belfries can also be used to spy on the castle inhabitants, or machines can be mounted onto the towers to throw stones at the castle walls, at the castle's stonethrowing machines, or into the castle itself. The belfries are more useful at close range, however, as men can quickly climb from a belfry over the castle walls. These towers can simultaneously protect miners, borers, men with picks, and other wallworkers. Building towers requires lots of skill, tools, and materials.

Work shields: Similar to the towers, great wooden shields can provide attackers with cover while they attempt to overcome the castle. Miners and such usually have them.

Decenses


Cleared land: The first defense for any castle is early warning of the approaching army. Clearing the land for approximately 10 miles around the castle makes it easier for castle inhabitants to spot oncoming forces. Ten miles is a general figure based on the distance a man can ride in a day and still get back before dark.

Ditches and moats: A castle commonly has a series of ditches and moats surrounding the castle walls. Before the

attackers can scale the walls with ladders or bore holes through the walls, they have to get over the ditch by either filling it in, carrying their weapons over it, or by building small bridges across it. Ditches (and especially moats) make tunneling more difficult, as the tunnels have to be deeper and longer, and the chance of collapse is greater. To hinder crossing

thrown by the attacker's war machines, often splintering and bouncing into the attacking army. (And remember the *stone* shape spell?)

Baileys: The narrow size of many outer baileys narrows the number of large weapons that can be used against the inner walls. These baileys each usually consist of a ditch and a narrow pathway



An arrow slit in an outer wall tower of a castle

parties, the ditches are often filled with thorns and rocks. Moats are frequently filled with stagnant water and also serve as the dump for the privies. (PCs may wish to think about that before they decide to swim across!) Other moats may be filled with swiftly flowing water from a nearby river, thus making swimming across them difficult.

Motte: As a defense, the motte offers the defenders a greater firing range. In addition, the enemy is forced to struggle uphill, giving the castle residents a better view of the enemy army. Furthermore, any towers used against the castle are built to accommodate the hill's slope. What the motte is made of, however, is also important. If the hill is man-made, tunneling is much easier for the attackers.

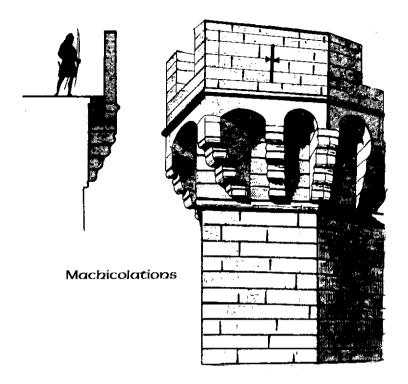
Outer walls: The outer walls are the first form of defense that allow the castle inhabitants to attack back. While attackers are held back, defenders can shoot arrows, drop stones, fire war machines, or use other attacks against them. Such walls are often very thick at the bottom and narrow toward the top. This extra thickness at the bottom, called a plinth, makes it more difficult for bores, picks, and battering rams to penetrate the wall. The plinth also serves to ricochet stones that are either dropped through holes above or

that leads to the gatehouse, forcing any attackers into single file and limiting the number of attackers able to reach the gatehouse simultaneously.

Inner wall: If an enemy manages to breach the outer wall and is not driven back, the castle tenants retreat behind this secondary wall. The attackers are then caught in the outer bailey like sitting ducks until they are either killed by the defenders or are able to overcome the inner wall.

Battlements: Both the inner and outerwalls, as well as the towers and keep, have walkways (parapets) and battlements built on the top. The battlements are designed to give the defenders a clear view of and shot at the enemy without exposing themselves to return fire. The crenellations, the open part of the battlements, are used by bowmen or siege machines,. They also serve as lookout points for viewing the countryside. The merlons, the stone part of the battlements, are used for cover. Some castle walls also have swinging pieces of wood covering the crenellations.

Putlogs: Just below the battlements, some castles also have putholes— square holes into which putlogs are fitted. The putlogs project out over the edge of the wall, and sheets of wood can then be placed on them. Gaps in the wood are



used for dropping things onto attackers far below.

Attack slits: Slits are built into the walls at various levels. Vertical slits are used by bowmen; cross-shaped slits can be used by either bowmen or crossbowmen. Smaller slits, known as meurtrieres or murder holes, are sometimes placed near the gateways. They are used for shooting arrows or for pouring water on flaming gates.

Towers: The towers in a castle's palisade are often 75' tall. They are connected to the walls with doors or openings in each side; these openings allow men to move quickly from one part of the wall to another. A tower also gives the guards a complete view of each adjacent wall. Because these towers project out from the walls, men in the towers can shoot arrows at enemies on the wall or at its foot, yet remain well, hidden from return fire.

Breaking up a wall by placing a tower every so often also makes the wall easier to defend in case a part of the wall is breached. Smaller sections of wall are more easily defendable and give the enemy less of a hold. Often, a small bridge connects the wall and tower. This bridge may be removed if a section of wall is about to be overcome, thus isolating the tower

Towers frequently have roofs which are also used as defenses. These roofs have overhangs, called hoardings, containing holes used for dropping flaming bacon and fat, stones, or anything else on hand. The roofs are also a danger, however, as they are usually constructed of wood and are flammable.

As an alternative to wooden hoardings,

stone machicolations may be built. A machicolation is the top part of a tower, having walls that project out from the lower walls of the tower. Around the edges of this construct are several drop holes. Stone machicolations won't burn, but they are difficult to build and are far more expensive than wooden constructs.

Circular or polygonal towers are designed without sharp angles so they cannot be weakened by bores or rams. Weapons have a greater chance of glancing off walls of this design, thus harming the attacker. In addition, ladders will not lean as easily against a rounded tower.

Some towers also have turrets that provide an additional height for overseeing the battlefield and firing down at the enemy. The turrets in Dover Castle's hold, for example, rise 12' above the tower tops.

Gate and postern: For many of the oldest castles in our world, the weakest points of defense were the gatehouse and the postern (rear gate). For this reason, a lot of time was spent designing special reinforcements for the gates. Through the use of a combination of these defenses, the gatehouse in many medieval castles eventually turned out to be the strong point of the defense system. Any group deciding to forcefully enter the castle via its gatehouses should think carefully. These defenses include the drawbridge, the barbican, the portcullis, and multiple gates.

Drawbridges: A drawbridge over a ditch or moat makes it harder for the enemy to get into the castle. Nonetheless, the bridge does not take long to smash down and replace with boards. As an extra protection, the drawbridge may be built like a seesaw — when raised, the castle-end of

the bridge drops into a pit in the gatehouse that is normally covered when the drawbridge is down. The pit creates a bit of a problem in daily living, but it serves a useful purpose as a hurdle for attackers to overcome. The mechanism for lifting and lowering the drawbridge requires a separate room next to it.

Barbican: Located in front of the gate-house, the barbican is usually two parallel walls designed to force the enemy into a narrow passage a few at a time instead of en masse. Weapon use is restricted in these narrow passages, allowing the defenders to shoot arrows and throw fire at the onrushing enemy. Some barbicans also include a sharp angle to make it harder to use siege machines or long-range weapons against the gates.

Portcullis: This is an iron grating that can be raised or lowered quickly, providing an additional defense for castle inhabitants. Although arrows can be shot through this gate, men are unable to get through it. The bottoms of the portcullis bars are often sharpened to stop people from trying to slip underneath the gate as it falls.

Multiple gates: Some castles have up to four separate gates of various types that must be passed to get into the outer bailey. The space in front of each gate is guarded by towers. The enemy can be shot at through the murder holes and arrow slits as the men crowd into the gap between the gates.

The gate and postern are an important consideration for adventurers. Not only is getting in difficult, but fast getaways could also present a problem.

Staircases: Most staircases in castles are circular for two important reasons. First, a circular staircase takes less room. Second, on a circular staircase ascending in a counterclockwise direction, a right-handed swordsman climbing the staircase is impeded by the center post (-1 to hit), while the swordsman coming down the stairs has no such disadvantage.

Tunnels: Sometimes a castle is built with tunnels that lead out of or to other parts of the castle. Many times, however, the use of these passages backfires; if found by the attackers, a tunnel out of the castle can also be used for getting in. A group searching for a tunnel has a 25% chance per turn of finding it (if they are aware that a tunnel exists and if they know of its approximate location); the chance of finding a tunnel when the searchers are unsure of its existence or location is 5% per turn. These figures may be altered to suit special circumstances, such as the use of secret doors or illusions.

War machines: Built on top of the towers, war machines are used to throw stones or other handy objects on the enemy. This is also a good way of getting rid of waste materials during a siege, an early form of germ warfare (in several medieval sieges, dead animals were used). These war machines, similar to the machines

used by the attackers, are not very mobile and are usually made of wood, so their usefulness is limited.

How defenders defend

In historical sieges, a castle could be guarded with as few as 10 knights and 40 men-at-arms. Usually, however, the number of each was closer to 100. While enemies are busy finding a way over or through each defense, the castle inhabitants can fire flaming arrows or use stone-throwing machines against them. (Damage from a flaming arrow equals the arrow's damage plus 1-2 hp fire damage. Check the saving throw of cloth vs. normal fire, as shown on page 80 of the DMG, to see if the victim's clothes catch fire.)

If the gatehouse looks like it is weakening, large buttresses shaped like thick mattresses are lowered over the wall to protect the gate (or weakened sections of wall) from a siege machine or battering ram. Men-at-arms can also drop large forkshaped tools on ropes from the walls in attempts to catch bores or battering rams.

The knights of the castle often try to attack an enemy army before it reaches the castle walls. If the castle has a postern or secret tunnel, the knights might also perform this type of attack during battle, making sudden raids.

Application to gaming

How does this fit into a game? Well, the lord may build defenses to his heart's content, but he might still have difficulty in keeping his castle. For example, PCs may come along, and with the help of a few unhappy servants, toss the lord out into the snow. Just as no castle is completely filled with bad guys, there will always be a bad guy in with the good (and don't forget what one rotten apple can accomplish).

The DM needs a comprehensive list of inhabitants and frequent visitors, listing the personalities and loyalties of each. Also, the number and type of people patrolling the walls is important. If the castle is expecting a siege, or if the lord has just finished some questionable dealings, the patrols will be frequent. A schedule of the patrol is helpful in clarifying if a PC group meets the patrol or not.

Which of a castle's tenants would be most bribable? Where would they be located in the castle? What could they be bribed into doing? A scullery serf could not reach the postern and leave it open, and a child would not be strong enough to raise a portcullis. However, the right bribe could leave the drawbridge down, provide the location of secret entrances, ruin the supplies, and so on. A traitor must be very careful, however; a lord will take swift action at the merest suggestion of treachery, so the chance of approaching the right person with the right bribe is pretty slim. If the PCs approach the wrong person, will the group be discovered by the lord? Nevertheless, a careful group of PCs

could take over a castle without any battle, if the players do their homework. But this means that the DM must do his homework, too!

Sources for further reading

You can find over a dozen books on castles in any good library. Many of these include castle floor plans; most, however, are tour guides and give information about specific castles in England, France, and the rest of Europe. The following is a list of good reference books on this topic.

Brown, R. Allen. *The Architecture of Castles; A* Visual Guide. New York: Facts on File Publications, 1984.

Brown, R. Allen. *English Castles*. London: Chancellor Press, 1970. (This book describes many facets of castles and includes castle floor plans.)

Davidson, Brian. Explore a Castle, London: Hamish Hamilton, 1982. (This is a good children's book which focuses on basic castle knowledge.)

Fry, Plantagenet Somerset. *The David* and Charles Book of Castles. Newton Abbot: David & Charles, 1980. (This gazetteer serves as a basic guide to castles.)

Johnson, Paul. *The National Trust Book of British Castles.* New York, N.Y.: G. P. Putnam's Sons, 1978. (This book provides the histories of castles in England.)

Kerr, Katherine. "The Care of Castles," Best of DRAGON Magazine Anthology, Vol VI. (This article describes typical castle residents.)

MacAulay, David. *Castles.* Boston: Houghton-Mifflin, 1977. (This book goes through the steps required to build a castle and explains the time sequence required in building it.)

Renn, D. F. *Norman Castles in Britain.* New York: Humanities Press, 1968. (This gazetteer has many color photos.)

Taylor, A. J. *Harlech Castle.* Cardiff: Her Majesty's Stationary Office, 1980.

Toy, Sidney. Castles: Their Construction and History New York: Dover Publications, Inc., 1984.

Unstead, R. J. *Living in a Castle.* Reading, Mass.: Addison Wesley, 1971. (This book describes the life of the castle tenant.)

Warner, Philip. *Medieval Castle*. New York: Taplinger Publishing, 1971. (This book provides lots of basic castle information for gamers.)



Available at Waldenbooks. B. Daltons, and finer hobby stores . For a free catalogue send s.a.s.e. to:

BARD GAMES

P.O. Box 7729 Greenwich, CT 06830

alatus

"A variety of winged leech found primarily in swamps and jungle regions. Alatus normally nest in the hollows of rotten trees, flying forth to feed after dark..."

Discover these and other natural wonders in...

The Cyclopedia Talislanta

Fantasy role playing Game Supplement

\$14.00





Bazaar of the Bizarre

The magic fortress: magical items for fantasy castles

n any AD&D® game campaign containing characters that reach sufficient levels to build sacred temples and dark, forbidding towers of their own, a natural avenue opens for creating magical items for use in and around these characters' homes. Castlerelated magical items have an innate value awaiting them in most campaigns because of the levels of the characters who would seek them out. As prestigious devices that are neither overly powerful nor harmful to game balance, castle magical items help Dungeon Masters as well as players. In fact, DMs may use castle magical items as tools, dropping them in the paths of qualified characters in order to encourage them to build strongholds. Adventures may be built around the recovery of such items, since the logical places to find them would include ruined castles and gutted temples out in the middle of nowhere.

Table 1 herein is for random determination of castle magical items. If a DM wishes to incorporate this table into his AD&D® game listings, he can allow a straight 15% chance that a random roll indicating Table III.E.2 in *Unearthed Arcana* actually results in a roll on the castle magical-item table. Treasure rolls must be tempered with logic—for example, a fragile *mirror of travel* will not be found in a rough cavern housing trolls.

Included in Table 1 is a scroll of new spells for magic-users; a DM who does not want to include these new spells in his campaign could transfer their powers to a suitable staff or ring. The value of a stone of the well is discussed in its description. Note that experience-point and gold-piece values of *gems of detection* accrue for each gem discovered.

by J. Jasper Owens

Basin of the angel

A basin of the angel is a rare, highly prized item sculpted of precious metals. A spidery design composed of thousands of interwoven holy symbols adorn its silver base, while its copper bowl is smooth and reflective. Each basin of this type has a particular good alignment (either lawful, neutral, or chaotic), and each of these basins is sworn to a particular goodaligned deity.

Within the basin's bowl stands a tall gold statuette of a movanic deva (sometimes resembling a servant of the deity to which it is dedicated, with back arched and arms high) which pours water into the basin from a crystal vial held in its hands. The water appears and drains away magically, and the basin is always full.


Any evil being touching a basin of the angel takes 2-12 hp damage and must save vs. spells to avoid being *teleported* three miles in a random horizontal direction. The basin does not affect neutral characters or creatures, but it comforts any good-aligned being who views it or touches it, providing a 5-30% morale bonus from the DM based on exact alignment, piety, and so forth of the viewer or toucher.

Water from the basin tastes cool and refreshing to all good-aligned people who drink from it. For drinkers of the same alignment as the basin, it *cures disease* and *cures light wounds* with a single sip, once per week per person. A cleric of the basin's alignment who worships the basin's patron deity may drink of its special waters and gain their benefits as often as he likes. Still, a *basin of the angel* will not realize its full powers until a 9th-level cleric places it within a permanent shrine to the proper god. If the cleric then further conducts himself in the best manner of his religion at all times, never straying from his alignment, the following latent powers accrue to the device:

- 1. It radiates *protection from evil* in a 240-yard radius.
- 2. It causes all evil characters or creatures who attempt to enter the temple that houses it to save vs. spells at -1 or be affected as per the mage's spell *repulsion*.
- 3. It endows the shrine with a "guardian angel," a movanic deva of average hit points and abilities. This guardian angel appears only once, at the time of the temple's greatest need (as determined by the DM).

A basin of the angel is about 5' tall and 2' in diameter, and it weighs 180 pounds. It is very clumsy to carry. All water taken from

Reading so great



We've put our name on the line

TSR launched the legendary DRAGONLANCE® Saga in 1984 and each successive novel in the line made it to the New York Times best-seller list. The ever-popular DRAGONLANCE novels have sold a phenomenal five million copies!

TSR launched the FORGOTTEN REALMS" novels just over a year ago. The four novels released so far have already sold more copies than the first DRAGONLANCE novel sold in its first year.

Well, TSR has done it again!

The same award-winning quality and imaginative fiction can be found under the TSR* Books imprint. More than great fantasy, TSR Books include the best in fantasy, mystery, science-fiction and horror.



Look for these great books at your local book store, or hobby shop.

Reading so great.

we've put our name on the line!

The Jewels of Elvish is the newest novel written by Nancy Varian Berberick, author of the best selling DRAGONLANCE* novel Stormblade. Jewels of Elvish includes all the elements that make up a fantasy best seller.

Illegal Aliens is a one-of-a-kind science-fletion thriller where a New York City street gang becomes guinea pigs for a group of weirdo

In Monkey Station by Ardath Mayhar and Ron Fortier, a custodian's error sends a deadly. mutating plague across the globe.

it becomes nonmagical unless drunk within three rounds.

Basin of hidden dangers

This magical item appears to be a basin of the angel, even to the point of radiating a strong aura of good. However, any evil creature may handle this item with impunity, for it is actually a device built by evil gods. A basin of hidden dangers is constructed by forces of the Outer planes directly opposed to those who have basins of the angel dedicated to them. Thus, Loki may create a basin of hidden dangers that appears exactly like a benevolent basin dedicated to his brother Thor, and Set may do the same to a basin dedicated to Osiris.

A basin of hidden dangers immediately and permanently defiles any good temple it enters, simultaneously inflicting the temple's high priest with a powerful curse. Unless the defiled temple is razed, the ground beneath it sown with salt, and a new temple of at least the same size and value of the old one is built elsewhere, the cursed high priest will carry temporary defilement (lasting 10-100 years) to any good temple he enters. Furthermore, he is unable to learn any spells above third level until he receives an atonement. This is such a powerful curse it may only be removed by the methods prescribed above or by employing a full wish.

A basin of hidden dangers may be easily destroyed and does not "follow" a character the way some cursed items do. Note that the destruction of the basin does nothing to alleviate its curse, however.

Danleor's dungeon chains

Hundreds of years ago, there lived a great wizard named Danleor who created dozens of sets of magical dungeon chains, which he used to confine his numerous and unusual enemies. Some of these enchanted shackles have survived the centuries to the present.

Individual sets of chains vary in power and effectiveness; the stronger ones are noticeably thicker and sturdier than the weaker ones. The iron chains and shackles are built to confine any creature from hill giant to halfling size, and *Danleor's dungeon chains* weigh so heavily on a captive that he is almost totally immobilized. To determine the strength of the chains discovered, roll on Table 2.

Danleor's dungeon chains are much too heavy to be thrown or otherwise used as weapons. Anyone aside from the chains' captive may open the magic shackles, if he knows the command word.

In some of Danleor's ancient records, which are now kept by an isolated clan of elves, there is mention of strange types of dungeon chains which are particularly effective against undead, and others which are actually sized to hold larger giants. To date, however, no such chains have been discovered.

Table 1
Castle Magical Items

1d100	Item	Experience- point value	Gold-piece value
01	Basin of the angel	7,500	33,500
02-03	Basin of hidden dangers	-	3,000
04-08	Danleor's dungeon chains	1,500	20,000
09-19	Flag of untrue colors	750	12,000
20-27	Gems of detection	150/gem	500/gem
28-29	Horn of war (warriors)	1,000	41,000
30-33	Libram of teleportation arches		
	(wizards)	7,500	35,000
34-35	Mirror of travel	4,000	15,000
36	Improved mirror of travel (wizards)	8,000	50,000
37-58	Oil of eternal fire	300	500
59-63	Scroll of new spells	-	25,000
64-67	Sphere of warning	2,500	18,000
68-72	Sphere of false calling	-	1,000
73-85	Stone of the well	500	Special
86-94	Cursed well stone	-	1,000
95-00	Tablecloth of feasting	500	4,000

Table 2
Strength of Danleor's Dungeon Chains

	3 · · · · · · · · · · · · · · · · · · ·
1d100	Result
01-30	Restrains to 17 strength
31-60	Restrains to 18/00 strength
61-90	Restrains up to 19 strength, prevents captive from becoming gaseous
91-97	Restrains up to 19 strength, prevents captive from becoming <i>gaseous</i> , escaping to the Astral or Ethereal planes, teleporting, or using dimension <i>door</i>
98-00	Restrains up to 20 strength, prevents captive from escaping by any means short of a $wish$

Table 3 Gem of Detection Varieties

Color	Shape	Use	Range
Pale blue	Rhomboid	Detect evil	120′
Scarlet and blue	Sphere	Detect good	120′
Deep red	Sphere	Detect lie	30'
Pink	Rĥomboid	Detect invisibility	60'
Pink and green	Sphere	Detect enemies	60'
Pale green	Prism	Detect life	120'
Clear	Spindle	Detect undead	240'
Pearly white	Spindle	Detect charm	60'
Pale lavender	EÎlipsoid	Know alignment	30′
Vibrant purple	Prism	Detect psionics/ psionic creatures	240′

Table 4 Special Scroll Type

1d100	Scroll
Value	Value
01-30	Ballant's stonestrength
31-60	Ballant's stonesplit
61-90	One of each of above spells
91-00	Two of each of above spells

Flag of untrue colors

A flag of this type appears, (in its neutral state) as a large rectangular or triangular piece of dull, light-gray fabric. This magical flag is meant to be flown over a castle or keep. When it is placed atop any structure, all creatures viewing a flag of untrue colors (from any distance, including scrying) see it either as a bold crest of a family or country the viewer deems friendly, or of any other force the viewer recognizes as benign. Whenever possible, the flag appears the same to each person in a group; what's more, if blank gray flags are flown from a structure with a flag of untrue colors, they also take on the illusory hues and colors of the magical item.

Any creature with a wisdom of 14 or higher receives a saving throw vs. spells (with wisdom bonuses) against the flag's effect. Creatures not affected by illusions are immune to this item.

Gems of detection

Gems of detection appear to be highly polished miniature ioun stones. They are discovered either already embedded and functioning (as explained below), or dormant. To activate a dormant gem of detection, it must be set into the armrest of a sturdy chair or throne by the hands of a skilled jeweler, and faerie fire must be cast upon it. If an activated gem of detection is pried from an armrest in order to be transferred to another, it goes dormant and must be reactivated.

To use this magical item, a character sits in the chair and touches the activated *gem* of detection to receive a power from it for as long as he remains seated and in contact with the gem. Only one gem may be touched each round.

Gems of detection are not quite as sturdy as ioun stones. They may be destroyed (AC -2, 5 hp), and make saving throws as hard metal with a + 1 bonus (see the AD&D 1st Edition Dungeon Masters Guide, page 80). The various gems of detection are listed in Table 3.

Horn of war

A *horn of war* is over 5' long, made of roughly carved, gold-colored stone, weighing 120 lbs., and covered with thousands of magical symbols and glyphs related to the arts of summoning. Only a non-elven fighter of the 9th level or higher (or a ranger of the 11th, or a barbarian of the 8th) with constitution and charisma scores of 14 or higher may sound a *horn of war*; a fighter-type of substandard level or with a less than 14 constitution passes out from the strain of attempting to sound it, and an elf or a fighter-type with substandard charisma is unable to command the creatures the horn summons.

The great call of a *horn of war* carries for 5-20 miles in any weather conditions. It magically summons an army of 10-200 quaggoths, with 10 hp each, in 1-6 turns.

The frenzied, battle-crazed mob may be commanded only to attack, which the monsters do until destroyed. If not slain in battle, the quaggoths serve for one hour per level of their summoner before disappearing. Quaggoths summoned but not controlled run amok for 2-12 turns, attacking everyone, before leaving. Three years must pass between each sounding of a horn of war. Regardless of whether the quaggoths are commanded or not, they will slay all elves they see while carrying out their other tasks.

Libram of teleportation arches

Similar to a manual of golems, a libram of teleportation arches is a treatise on the construction of a pair of magical arches connected by teleportation. The archways are 10' tall, 3' wide at the base, and each takes 5-8 weeks to build, costing (in fine stone and craftsmanship) 40,000 gp total. Any creature stepping through one arch is instantaneously teleported to the other, and although distance between the arches is not a factor, both arches must be constructed on the same Prime Material plane. During the time required to build an archway, the magic-user must not be away from the construction site for any appreciable amount of time except when eating and sleeping.

When the archways are completed, the libram must be burned and its ashes must be sprinkled over both constructions. *Teleportation* through these devices is without error, though if one archway is severely damaged, both cease functioning forever.

Mirror of travel

All *mirrors of travel* are large, obviously valuable, highly reflective silver mirrors bordered in gem-encrusted gold. These magical items each function only when set into a sturdy wall.

Any character knowing the proper command word need only place his hand upon such a mirror, speak the word, and envision any place he has previously "seen casually" (as per the spell teleport in the Players' Handbook). An image of that place appears in the mirror, and the character is teleported there, arriving as if the place had been "studied carefully" (again, as per the *teleport* spell). The image stays in the mirror for three rounds after the character departs, and during this time anyone touching the mirror similarly teleports to the area it presents. This device is quite fragile and will break (and become useless) if it fails a saving throw against any attack form. A mirror of travel can reveal and send its viewer to places only within its own plane of existence.

Improved mirror of travel

Although indistinguishable from a mirror of travel, an improved mirror of travel is a vastly superior magical item that

requires an intelligence score of at least 18 to operate. *Teleportation* through this device is without error, and the mirror's activator may take any number of characters with him, as long as their hands are linked at the time of departure. The destination's image in the mirror disappears instantly after *teleportation*. This mirror is just as fragile as its lesser cousin and is activated in the same way.

Additionally, an *improved mirror of travel* can function as a *crystal ball* with twice the usual viewing time and frequency, and it accrues no penalty when viewing into planes that are one removed from that which contains the mirror. It allows travel to once-removed planes as well, provided the mirror's activator has previously "seen casually" the place to which he wishes to *teleport*. This item must be set into a sturdy wall, or it will not function. It may only be used by magic-users.

Oil of eternal fire

This rather dramatically dubbed oil is typically found in two or four doses. When a bit of this potion is poured over a torch or other small flame, it causes the fire to stay lit for a full 24-hour period. One dose of this potion is enough to treat six torches or keep an oil lamp burning for 72 hours. *Oil of eternal fire* does not explode, nor does it affect large or magical flames.

Scroll of new spells

The DM should make a die roll on Table 4 to determine which spells are written on the scroll discovered. The wizard Ballant was a man much taken with the theories of siege warfare, probably because his own castle was frequently beset with humanoid invaders from nearby mountains. The two magic-user spells that he created speak of his singular obsession.

Ballant's stonestrength (Alteration)

Level: 5 Components: V,S,M Range: 20 yards CT: 6 segments AE: Special ST. None Duration: 3 turns + 2 turns/level Explanation/Description: Ballant's stonestrength causes any single stone structure, no matter what its size, to increase in structural value by 10% per level of the spell-caster. For example, a 13th-level magic-user casting this spell on his stone gatehouse increases its structural value by 130%, from 120 to 276. The stone becomes tougher and more resistant to chipping and cracking. Any damage done to it is first subtracted from its magically gained structural points (so even if greatly battered, it may escape uninjured at the spell's expiration). Since this spell affects only stone, it cannot wholly buttress a structure composed of both stone and, say, earth or wood. A DM may either figure out how each piece of strengthened stone affects the structure as a whole, or simply

Your magazine's here!

ave something special waiting in your mailbox every month.
Get DRAGON®
Magazine for the best in fantasy and science-fiction gaming.

Dragon'

Fill out and mail the subscription card in this issue. If the card is missing, write to:

Subscriptions DRAGON Magazine P.O. Box 111 Lake Geneva WI 53147 figure the new structural value as a percentage (e.g., if a wall is 40% stone, the spell is 40% effective).

Ballant's stonestrength completely repairs any stone-composed creature (e.g., stone golem, xorn, galeb duhr) it is cast upon, though this vigor is limited to the spell's duration. When cast upon a petrified character (having suffered the effects of a medusa or flesh to stone spell), this spell provides virtual immunity to incidental chipping and breaking. It may be cast in conjunction with a wall of stone. The material components of this spell are a small granite wedge and a pinch of powdered iron, which is sprinkled over the wedge during the spell's casting. When the spell is cast, both components disappear.

Ballant's stonesplit (Evocation)

Components: V,S,M Level: 6 Range: Touch CT: 6 segments Duration: Perm. ST: Special AE: One 10'×10'× 10' cube of stone/level Explanation/Description: The wizard who casts this spell cleaves the next stone object he touches, the force from his fingertips manifesting in a spray of light and a thick, winding crack that appears in the stone with considerable force. The crack reduces an amount of stone to rubble equal to the spell's area of effect, but it does nothing to clear this rubble away. For example, a 12th-level wizard touching a 100'-long by 10'-thick by 30'-high stone wall cracks to rubble a 40'-wide section. Rubble fills the gap to a height of half that of the original wall and sloping away from each side at about a 45° angle. There is a three-segment delay between the magicuser's touch and the full extent of the spell's damage, which is usually enough time for a mobile caster to escape being crushed by his own spell. A successful dispel magic during this interval period negates Ballant's stonesplit. If this spell is cast on a stone floor, a fissure opens and the rubble settles quickly, dropping the floor 1-4' and causing 1-4 hp damage to all in the area of effect. The devastating effect of this spell when cast on a stone ceiling is limited both by its range (touch) and by its three-segment delay (enough time for the caster to get out of the way is also enough time for anyone else to get

Ballant's stonesplit causes great damage to stone-composed creatures (such as galeb duhr) — 1-8 hp damage per level of the caster, or half if a save vs. spells is made — although the caster must first score a hit in melee. This spell automatically obliterates a petrified character. Magical items composed of stone are allowed to save (at -4) vs. disintegration to avoid destruction. The material component for this spell is a single diamond-tipped chisel worth at least 1,000 gp, which disappears when the spell is cast.

Sphere of warning

A sphere of warning is a 2'-diameter globe suspended in gold or silver framework. The entire device is over 4' tall and 3' in diameter, weighing about 300 lbs. The outside of the magical globe is bright green marble streaked with black or red. This sphere is a divination device that begins to glow and hum exactly three days before the structure in which it is contained is to be attacked by any force (an attack is defined as any outside party attempting forced entry into, or committing hostile action toward, the edifice containing the sphere of warning or the proper ruler of this edifice). The sphere is capable of fine distinctions, and generally has the DM's tastes with regards to the definition of "proper ruler." The hum and glow of the sphere begin quietly but increase in intensity during the three days before the attack. Unfortunately, the alarm of a sphere of warning is always the same, whether heralding an army of 3,000 orcs led by a Arch-Mage or signaling the arrival of three halflings armed with pointed sticks.

When a *sphere of warning* is taken from one structure to another, it ceases to function, resuming operation only when a command word is uttered (there is a 50% chance this command word is engraved somewhere on the sphere).

Sphere of false calling

A sphere of false calling exactly resembles a sphere of warning. This cursed sphere, however, sounds a random alarm every 1-6 months, and it also tends to glow and hum at particularly inopportune moments (such as before a wedding or visitation from friendly forces). This sphere never glows before an attack.

Stone of the well

A stone of the well is highly prized in villages and castles located on dry plains and deserts. In spite of the facts that these items command prices as high as 30,000 gp in dry regions, and wars are sometimes fought for their possession, stones of the well are worthless over much of the world. Such an item appears as a perfectly spherical black granite rock with a smooth surface. It functions when placed within a well at least 30' deep, as long as the stone is covered by at least 2' of standing water. The stone immediately fills its well to a depth halfway between its bottom and upper rim, and similarly fills and maintains all wells within a one-mile radius. The water produced by a stone of the well is pure and refreshing. No well within one mile of the stone will run dry. A stone of the well placed in a totally dry well will not function until covered with water.

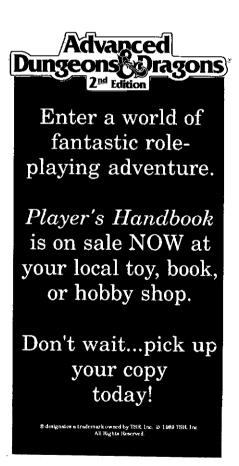
Cursed well stone

Appearing exactly like a stone of the well, a cursed well stone causes any well

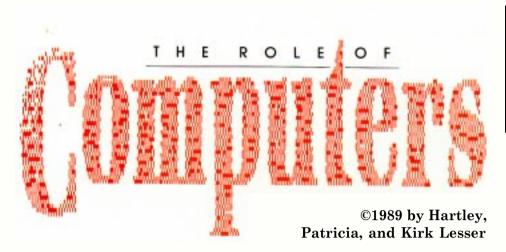
into which it is placed to dry up immediately; likewise, all wells within a one-mile radius of a *cursed well stone* also dry up immediately. This item counters a *stone of the well*, and no new well dug in the area of effect of a *cursed well stone* will yield water, even if the ground is saturated. Once activated, an *exorcism* is required to be rid of this malefic stone's influence.

Tablecloth of feasting

A tablecloth of this type is thick, richly embroidered, and difficult to fold and move (it weighs 30 lbs.). It automatically adjusts to fit any table on which it is placed, up to 900 square feet in size. Once per day, a tablecloth of feasting can create a meal equal to a heroes' feast at the 15th level of priest's spell use, although no furniture is created and the conjured food bestows no magical effects. An item of this type is typically found with 81-100 charges, and it requires a command word to function. If the meal is interrupted, however, the food does not vanish. Ω







Into the heart of the maelstrom

Wizardry V: Ninjaman makes a decision.



Wizardry V: Mad Merlin and his best friend.



Reviews

Computer-game	ratings
X	Not recommended
**	Poor
***	Fair
****	Good
****	Excellent Superb

Sir-Tech Software, Inc. — P.O. Box 245 Charlestown Ogdensburg Mall Ogdensburg NY 13669 (315) 393-6633

Wizardry V: Heart of the Maelstrom

MS/PC-DOS, Apple II versions \$49.95 With the release of *Wizardry V: Heart of the Maelstrom*, Sir-Tech has returned to its gaming roots. You need not have participated in any previous scenario to enjoy this offering, which retains the excitement and pulsing action of the original *Wizardry*. This review is based on the MS-DOS version, which was completed using a Tandy 4000 personal computer equipped

with an EGA card and 1MB of RAM.

Wizardry V can run with either a CGA, EGA, or VGA graphics card installed, and a color, RGB, or composite monitor. However, the game presents only CGA graphics, so don't expect state-of-the-art animation or fully hued creatures to come ambling down a corridor. With most MS-DOS games now offering a variety of graphics modes to players, we're mystified as to why Sir-Tech chose to offer only CGA graphics for this game.

A second drawback is the copy-protection method used by Wizardry V: In order to enter the Maze itself, you must decode two words that are presented on-screen. The specific word you must enter is found in a nonreproducible Magic Word List booklet that accompanies the program. The list runs for 11 pages, three columns to a page, in a type size so small that those with poor eyesight or poor lighting might find the letters hard to decipher. In addition, there seems to be no organization to the list itself. If you think logically and alphabetically, it will take a while to find the correct word grouping for decoding. Should you fail to enter the correct magic word, the program requests that you try again and again.

Another less-than-pleasant feature of *Wizardry V* is that it will run only from your floppy drive. You cannot copy the game onto a hard disk. This is archaic, to say the least. Fortunately, you can copy all of the disks by using the program's Make a Scenario utility. All three program disks *must* be copied in this manner before starting the adventure. We also recommend that, once you have duplicated Disk

A and have created your adventuring party, you also make a backup of the duplicated disk. In this way, you can prevent the disastrous loss of your party as you maneuver through the adventure. By backing up Disk A at the start of each session, you'll always be able to reload the characters and adventure conditions from the close of your previous session.

A truly helpful feature is that *Wizardry V* takes advantage of any extra memory in your MS-DOS system. The program recognizes the extra memory and pre-loads segments from the three game disks, cutting down on disk swapping as the game proceeds. Also, the characters that you develop in *Wizardry V* can be used in any of the other *Wizardry* scenarios. This is most useful, so be certain that your characters' attributes are brought to their fullest potentials.

The adventure of Wizardry V takes place in the country of Llylgamyn, where a rift in reality could cause the destruction of the land. Not only has one Sorn, a renegade from the Temple of the Brotherhood, found a way to upset the order of the universe, but she has captured and imprisoned the Gatekeeper, an Arch-Mage with the responsibility to maintain a balance between the world of reality and the planes of magic. Your group of adventurers has been called forth by Fontizan, one of the twelve sages of the council, to descend into the bowels of the Temple of the Brotherhood and into the Heart of the Maelstrom. First, you must find G'bli Gedook, the high priest of the Brotherhood, and question him intelligently to elicit his most salient advice, Then, you must defeat the evil Sorn and all that she throws at you, free the Gatekeeper, and restore order to the world.

After you have made your scenario disks, you're ready to Start the game from the main title screen. You are presented with a dual window display containing the following choices:

Gilgamesh's Tavern: Here, you can assemble your group from the created characters.

Adventurers' Inn: Rest and recuperation are found here.

Temple of Cant: Here, the party can find healing and resurrection.

Boltac's Trading Post: Buy, sell, and identify items at this place.

Edge of Town: Select either of the following two choices from this point.

Training Grounds: This is used for character creation.

Maze: Here you enter the Temple of the Brotherhood and start the adventure.

One word of warning: In this game, never overextend your party! By maintaining carefully prepared, accurate maps, you'll always be able to duck out of the Maze to either the Temple of Cant or the Adventurer's Inn to lick your wounds. Believe me, you'll do enough of the latter as you delve deeper and deeper into the dark environs below.



Gold Rush!: The adventure starts here. . . .



Gold Rush!: . . . winds through the Great Lakes by steamboat . . .



Gold Rushl: . . . and could even take a detour through South America.

ARMORY PRODUCTS ARE ALSO AVAILABLE FROM THESE FINE HOBBY & GAME SHOPS

AL	DOTHAN HEROES FOR HIRE	700 5000
CA	DOTHAN HEROES FOR HIRE 29 PALMS ROLEPLAYERS BELLIFLOWER ALPHA OMEGA GAMES GARDEN GROVE BROOKHURST HOBBIES LONG BEACH BALBOA GAMES VAN NUYS FREIDLAND GAMES VENTURA RALPH'S COMIC CORNER CLAYMONT BETWEEN BOOKS DAVIE COMPLEAT STRATEGIST JACKSONVILLE XENO'S ORLANDO ENTERPRISE 1701	792-5982
CA	PELLETOWED ALDUA OMEGA CAMES	307-6282
CA	CARDEN CROVE PROOKHINGS HORRIS	867-6883
CA	LONG BEACH DAI BOA CAMES	404 3180
CA	VAN NUVE EDEIDI AND CAMES	424-3180
CA	VENTURA RAI PUIS COMIC CORNER	989-4219
DE	CLAVACAT RETAILER BOOKS	553-2/32
FL	DAVIE COMPLEAT CTRATECIST	798-3378
FL	DAVIE COMPLEAT STRATEGIST	961-5660
FL	ORLANDO ENTERPRISE 1701	896-1704
FL	ST. PETERSBURG GATEWAY BOOK & GIFTS	
IN	MUNCIE WIZARDS KEEP	577-5888
IA	MUNCIE WIZARDS KEEP DAVENPORT THE GAME EMPORIUM HOPEDALE NEW ENGLAND GAME PEDDLER MALDEN EXCALIBUR HOBBIES	286-5145
MA	HOREDALE NEW ENGLAND CAME DEDDLED	323-26/0
MA	MALDEN EVOLUBIES HORDISO	478-1920
MA	MALDEN EXCALIBUR HOBBIES PITTSFIELD FUN & GAMES BALTIMORE TIME & SPACE EMPORIUM WALDORF SMALLWOOD VIDEO CENTER FIINT BIJERIES LURGO SHOP	322-2959
MD	PALTIMORE THE A ORACE SAFORDANA	445-5437
	BALTIMORE TIME & SPACE EMPORIUM	483-3426
MD	WALDORF SMALLWOOD VIDEO CENTER	645-1981
MI Mi	LANGING RIDER'S HOBBY SHOP	234-4051
M	MONDOE MONDOE HORBIES	485-3024
MN	MONHOE MONHOE HOBBIES	242-3130
MO	INDEPENDENCE MONTHS BOOKSWAD	623-3049
MO	OVERLAND CAMES OF A FEB. A LIGHTIC	/3/-142/
MO	WALDORF SMALLWOOD VIDEO CENTER FILINT RIDER'S HOBBY SHOP LANSING RIDER'S HOBBY SHOP MONROE MONROE HOBBIES MINNEAPOLIS THE GAME EXCHANGE INDEPENDENCE MONTY'S BOOKSWAP OVERLAND GAMES, CRAFTS, & HOBBIES ST. LOUIS HOBBY SHOP MISSOULA TREASURE CHEST LAS VEGAS PAGE AFTER PAGE CARMEL CARMEL HOBBY CENTER MIDDLE ISLAND MEN AT ARMS HOBBIES GRAND FORKS THE COLLECTOR'S CORNER HANOVER AMAZING COMIC BOOK SHOPPE JENKINTOWN JENKINTOWN HOBBY	423-2199
MT	ST. LOUIS HOBBY SHOP	351-4818
NV	MISSOULA THEASURE CHEST	549-7992
NV	LAS VEGAS PAGE AFTER PAGE	384-1690
NY NY	CARMEL CARMEL HOBBY CENTER	225-9344
ND	MIDDLE ISLAND MEN AT AHMS HOBBIES	924-0583
NO	GHAND FORKS THE COLLECTOR'S CORNER	772-2518
PA	HANOVER AMAZING COMIC BOOK SHOPPE	653-7236
PA	JENKINTOWN JENKINTOWN HOBBY	884-7555
PA	JENKINTOWN JENKINTOWN HOBBY YORK COMC STORE WEST N. CHARLESTON GREEN DRAGON NASHVILLE GAMES EXTRAORDINAIRE 800-	845-9198
SC	N. CHARLESTON GREEN DRAGON	797-2052
TN	NASHVILLE GAMES EXTRAORDINAIRE 800-	777-GAME
TX	EL PASO RITA'S PAPERBACK BOOK EXCHANGE	757-1143
ΤX	MCALLEN MYTH ADVENTURES	687-3104
VA	ALEXANDRIA LITTLE SOLDIER	548-7357
VA	CHARLOTTESVILLE STANDARD BEARER	973-1439
VA	EL PASO RITA'S PAPERBACK BOOK EXCHANGE MCALLEN MYTH ADVENTURES ALEXANDRIA LITTLE SOLDIER CHARLOTTESVILLE STANDARD BEARER NORFOLK CAMPAIGN HEADQUARTERS RICHMOND ONE-EYED JACQUES	583-9451
VA	HICHMOND ONE-EYED JACQUES	359-5163
VA	STERLING PARK WARGAMERS HOBBY SHOP WELLINGTON THE ARMORY/HUYSER BOOKS	450-6738
NZ	WELLINGTON THE ARMORY/HUYSER BOOKS	851-524




#PCP - Contains 1 copy each of the ARMORY GUIDE TO PAINTING MINIATURES ARMORY GUIDE TO PAINTING HORSES

OFFICIAL NATIONAL PAINTING CONTEST JUDGING MANUAL

AND THE BUYERS GUIDE TO ARMORY PAINTS & BRUSHES

ALL FOUR BOOKLETS FOR \$7.95! (OVER \$15.00 RETAIL VALUE)

THESE BOOKLETS SHOW IN DETAIL
THE ART OF MINIATURE FIGURE PAINTING,
AS WELL AS THE PAINTS & BRUSHES WE
RECOMMEND FOR PROFESSIONAL RESULTS



After entering the Edge of Town and the Training Grounds, four more options are presented:

Create a Character: Here, you create your adventurers.

Inspect a Character: Your created adventurers are shown in detail here.

Roster of Characters: This lists all the characters that have been created.

Leave: This lets you return to the previous menu.

Of most interest to gamers is the process of creating a character, either a human, elf, dwarf, gnome, or hobbit. The first chore is to type in a name for your character; then you are requested to enter a password to prevent anyone else from changing or deleting your character. If you play the game with a group, you certainly wouldn't want someone doing in your human fighter when the dark denizens of the Brotherhood's temple couldn't manage the same task. However, don't forget the password. If you're playing Wizardry V by yourself, don't bother entering a password; simply press the RETURN key.

The next selection requested is the character's race. Hobbits make great thieves, gnomes become pious priests, dwarfs are mean fighters, elves are magical in nature, and humans are average in all things. We would certainly hesitate before creating a human priest in this game, however, as humans lack piety.

The program then asks for the alignment you wish to assign to the character you are creating (good, neutral, or evil). You are then presented with a basic statistical array for your character (Strength, I.Q., Piety, Vitality, Agility, and Luck), to which you can add a specified number of bonus points. The following are the minimum scores needed for a character of each *Wizardry* class:

Fighter: 11 Strength Mage: 11 I.O.

Priest: 11 Piety, non-neutral alignment Thief: 11 Agility, non-good alignment Bishop: 12 I.Q., 12 Piety, non-neutral alignment

Samurai: 15 Strength, 11 I.Q., 10 Piety, 14 Vitality, 10 Agility, non-evil alignment Lord: 15 Strength, 12 I.Q., 12 Piety, 15 Vitality, 14 Agility, 15 Luck, good alignment

Ninja: 17 for all statistics, evil alignment

When you have finished assigning bonus points, you are asked to indicate the class you wish to assign to this character. Most of you are familiar with the four basic classes (fighter, mage, priest, thief). The four elite classes (bishop, samurai, lord, ninja) offer just a wee bit more in the way of character capabilities. However, they are harder to achieve on the program's random characteristic rolls. The bishop, a combination of mage and priest, can cast both classes of spells but takes longer to achieve levels. The samurai is a great

warrior, while the lord is a combination of fighter and priest who, at the fourth level, can also cast priestly spells. The ninja is best when fighting with bare hands and can hide, disarm traps, and practice all those talents that a thief possesses.

Each team consists of six members, so you must create at least six characters. We found that creating 12 characters at the start of the adventure allowed us to pick adventurers to fill the holes that appear in the original party as we progressed through the Maze. Remember that a character of evil alignment cannot play with a questing party that contains a member of good alignment. Neutrals are fairly safe with all alignments.

Now that the characters have been created, they must be brought together as a group. That's accomplished in Gilgamesh's Tavern, where you can also divide gold among the characters or remove unwanted questers from the party. To add members, depress the A key and the complete list of all created characters is offered. Enter the letter associated with a character to add that name to the roster. When all six slots have been filled, Inspect each member to bring up another window full of information:

L(EVELS): This is the character's experience level. All start at Level 1.

GOLD: This reveals how rich the character is at the present time.

SWIM: There are pools in them thar dungeons, and you'd best learn how to swim or face a watery defeat.

E.P.: This shows the character's experience points, which determine when a level is gained.

AGE: This tells how old the character is. MARKS: This rating system tells how well you've sent the nasties to their graves.

RIP: How many times the character has been killed is shown here.

AC: This is armor class, with a birthday suit being AC 10.

STATUS: The character's current state is shown, whether OK, poisoned, stoned, dead, or lost forever.

HP: This shows your adventurer's current hit-point total compared to the number of hit points he started with.

MAGE or PRST: The mage or priest spells possessed by the character are shown here. There are seven levels of spells in each category, and these numbers represent the number of spells available in the character's spell books for each level. There are 32 priest spells and 31 mage spells. (Attention *wizardry* veterans: The spell LOMILWA still offers a steady and far-reaching light, but those secret doors don't show up anymore. That's now done through use of a separate spell or by a laying on of hands.)

EQUIPMENT. What your character possesses as far as weaponry, armor, and other accoutrements found along the way is revealed.

When the party members are assembled, be certain to Equip them. You'll be

START NOW, TO ENTER



THE ARMORY MUSEUM OF MILITARY HISTORY THROUGH ITS AWARDS PROGRAM PROUDLY PRESENTS THE THIRD ANNUAL 1989



CONTEST CATEGORIES

- VIGNETTE
- DIORAMA
- ARMY
- SPECIAL

THIS YEARS PAINTING CONTEST WILL HAVE A 'ORIENTAL THEME" WITH 25mm FIGURES CRAFTED BY GRENADIER MINIATURES. THESE CLASSIC MINIATURES ARE UNSURPASSED IN DETAIL AND WHEN PAINTED BECOME THE ULTIMATE IN REALISM!



The contest is open to individual hobbyists. See any of the hobby & game comic shops listed in this ad for official entry blanks. Entries can be either fantasy or historic. Each entry must be accompanied by a \$7.95 entry fee which entitles you to a choice from 8 different figure sets, or a 36 color master painters set. You may enter as often as you like.

"ORIENTAL DRAGON PACK"

4 Different 25mm GRENADIER

"SAMURAI STARTER SETS"

3 Different 25mm GRENADIER Samurai Figure sets. Each with 3 figures - Plus 6 acrylic paint colors, 3 quality nylon paint brushes, & deluxe plastic mixing tray. All this for only a \$7.95 entry fee


(OVER \$15.00 RETAIL VALUE) ORDER #SSS A, B, OR C ALL DIFFERENT

"DRAGON STARTER SETS"

3 Different 25mm Grenadier Oriental dragon sets. Each with 1 dragon - Plus 6 acrylic paint colors, 3 quality nylon paint brushes, & deluxe plastic mixing tray. All for a \$7.95 entry fee.


(OVER \$15.00 RETAIL VALUE) ORDER #DSS A, B, OR C ALL DIFFERENT

'SAMURAI ARMY PACKS" 12 Different 25mm GRENADIER



36 COLOR MASTER **PAINTERS SET"**

Boxed 36 color paint assortment formulated for painting metal #MPS miniatures, \$7.95 (OVER \$15.00 RETAIL VALUE)



FOR OFFICIAL CONTEST ENTRY RULES SEND A LARGE SASE TO THE ADDRESS BELOW. NOTE: IF THERE IS NO LOCAL PAINTING CONTEST SPONSOR IN YOUR AREA, YOU MAY SUBMIT YOUR CONTEST ENTRY DIRECTLY TO THE ARMORY MUSEUM OF MILITARY HISTORY 4145 AMOS NOW GAME AVENUE, BALTIMORE, MD. 21215 PHONE ORDERS WITH CREDIT CARD ACCEPTED.

1-800

NATIONAL PAINTING CONTEST SPONSORS

AL AK	BIRMINGHAM LION & UNICORN ANCHORAGE BOSCO'S COMICS	933-0777 277-4950
AK	ANCHORAGE FUN FOR ALL	562-5426
CA	MERCEO HOBBY CASTLE SAN DIEGO GAME TOWNE	723-6662 291-1666
CA	SOMETHING UNUSUAL	256-3577
CO	FDMONTON-ALBERTA ADVENTURE SUPPLY LTD LAKEWOOD COLPAR HOBBIES WEST	483-4263 988-5157
CT	W HARTFORD WAR & PIECES INC.	232-0608
CT FL	HAMPTON FLOCK, STOCK, & BARREL FT LAUDERDALE DRAGON LAIR GAMES	455-0272 587-3347
FL	JACKSONVILLE GUILDMASTERS	223 0553
FL FL	LAKELAND FANTASY FACTORY NEPTUNE BEACH HOBBY OASIS	646-3813 249-2066
FL	SUNRISE COMIC & GAME EXCHANGE	742-0777
GA GA	ATLANTA SWORD OF THE PHOENIX AUGUSTA JODAN WINDSOR SQUARE SHOP CTR	396-1452
GA	AUGUSTA JODAN WINDSOR SQUARE SHOP CTR. CONYERS DRAGONWARE HOBBIES	
HI HI	HONOLULU SPACE CASTLE CHUBBUCK THE ULTIMATE HOBBYIST	528-3203 237-4483
IL.	BLOOMINGTON HOBBYLAND INC.	B28-1442
íL IL	BRADLEY CASTLE HOBBIES GLENDALE HEIGHTS GUARDIAN HOBBIES	937-1920 980-5454
IL	MT. PROSPECT GAMES PLUS	577-9656
IL IL	MOUNT VERNON BLUE SKY GAMES ROCKFORD ROYAL HOBBIES	242-7920 399-1771
IN	ELKHART BOOKS & BEYOND	262-1798
IN IN	ELWOOD METALCRAFT MINIATURES & MORE INDIANAPOLIS BOARD ROOM	552-2073 257-5149
IN	MICHIGAN CITY B & A HOBBIES	874-2382
IN IN	SOUTH BEND GRIFFON BOOK STORE VALPARAISO VALRARAISO PET & HOBBY	287-5533 462-8346
KS	KANSAS CITY J'S HOBBY HAVEN	287-3030
KS KY	TOPEKA COMICS & FANTASY LEXINGTON RUSTY SCABBARD	232-3429 255-3514
MA	AMHERST CROSSROADS COMIC SHOP	253-3480
MA MA	BOSTON COMPLEAT STRATEGIST SPRINGFIELD THE DRAGON'S LAIR	267-2451 731-7237
MA	WORCESTER MUSIC QUEST	754-9597
MD MD	ANNAPOLIS SHIP & SOLDIER SHOP BALTIMORE ARMORY MUSEUM OF MILITARY HIST.	258-1141 764-8100
MD	COLUMBIA CREATE-A-HOBBY	730-4244
MD ME	ROCKVILLE DREAM WIZZARDS BATH TOYSOLDIER	881-3530 443-3711
ME	BANGOR WIZARD OF COMICS	941-1944
ME ME	LEWISTON REGGIE'S CORNER YARMOUTH CASABLANCA COMICS	782-1172 846-6276
MI	DAVISON RED DRAGON HOBBIES	653-1415
MN	MINNEAPOLIS PHOENIX GAMES ROSEVILLE LEGACY GAMES	823-3222 488-8549
MN	ST. PAUL COMIC SOURCE & GAMING SUPPLIES	646-7870
MO	COLUMBIA HIGHLAND GAMES CONCORD TOY CITY	542-8180 225-9379
NH	DOVER PAPERBACK BAZZAR	742-2626
NH NH	MANCHESTER GAME & HOBBY WORLD	352-3131 669-1700
NH	MANCHESTER THE COMIC STORE	66B-6705
LN	NASHUA THE COMIC STORE BURLINGTON ALLIED HOBBIES	881-4855 386-5044
NJ	CHERRY HILL PAST, PRESENT & FUTURE HOBBIES	482-8715
NJ NJ	LINDEN KIDDY MART PARAMUS GAMEMASTER LTD	862-2435 843-3308
NJ	PHILIPSBURG IMAGINATION WORKSHOP	859-4241
ИЛ ГИ	WILDWOOD PAT'S GIFTS & MORE WOODBRIDGE THE GAME ROOM	729-4331 636-1111
NY	BUFFALO OUTLAND	835-3362
NY NY	JOHNSON CITY FAT/CAT BOOKS NEW YORK COMPLEAT STRATEGIST	797-9111 685-3880
NY	NEW YORK COMPLEAT STRATEGIST	582-1272
NY NY	ROCHESTER COMICS ETC. ROCHESTER KAOS INC.	654-7549 342-7500
NY		587-7708
NY NY	SCHENECTADY ARMADILLO GAMES YONKERS DRAGONS DEN	377-6134 793-4630
NC	ASHEVILLE RECORD SURVIVAL	253-0506
	FAYETTVILLE THE ADVENTURER AKRON LITTLE SHOP OF WAR	867-8459 374-0814
ОН	BRECKSVILLE EMERALD GAMES	526-8480
OH OH		231-8534 531-5540
OK	TULSA OKHOBBIES & GAMES	743-9276
OR PA		388-4588 899-1347
PA	GETTYSBURG GILBERT'S HOBBY SHOP	334-5715
PA PA		265-8562 273-0567
		737-7559
		563-2960 424-6132
PA Ri		823-1674
		732-5273 791-4021
	GREENVILLE BOARDWALK & PARK PLACE	297-6924
TX	LUBBOCK STAR BOOKS & COMICS	481-5345 744 9150
TX TX	SAN ANTONIO DUNGEON BOOK & COMIC	650-3979
UT .	OREM GAMES WORLD	732-2272 378-0963
UI	HOY MATTS MODELS	825-1400
٧A	FALLS CHURCH COMPLEAT STRATEGIST	360-5363 532-2477
VA	NEWPORT NEWS CHO INC.	599-0151
VT	BURLINGTON QUARTERSTAFF GAMES	362-5042 863-3666
WA	LYNWOOD FANTASTIC FANTASY GAMES	775-4871
		263-6479 782-2170
WI	NEENAH STAR BASE ALPHA ARMORY OVERSEAS	722-6448
FR		587-2883

presented with a series of choices based on the equipment each character possesses. When you indicate a specific type of armor, you'll note that the armor class changes to reflect your choice. There is also an indicator to show the damage potential of a weapon being carried.

Now you're ready to head off for adventure. Go to the Edge of Town and enter the Maze. Here, that delightful copy-protection scheme comes into play, and you must enter the proper code word before you can continue. Then you're asked if you wish to climb back up the stairs you just came down, if you are faint of heart. Enter N and the way lies before you. You have a number of options at this stage.

C amp: See the Camp sub-menu below. O n/Off: this toggles the information

windows on or off.

S tatus: This turns the Status window on or off.

T ime: This resets the amount of time a message remains on-screen.

I nspect: This lets you look for Secret doors, H idden items, and D ead bodies.

The Camp sub-menu allows your characters to:

#: Inspect a party member with a few more options than were offered for this same menu selection at Gilgamesh's place;

R eorder: Redefine the marching order; E quip: Re-equip the entire party, not just one character; or

L eave: Break camp and move on.

You move your party through the Maze by using the following alpha keys on your computer:

W: Forward one step;

A: Turn left;

D: Turn right;

X: Make a complete; 180° turn; and

K: Kick down a door (the only way you can get through doors, by the way, unless they happen to be locked; in the latter case, your thief's lock-picking capabilities or a priest's Unlock spell come into play).

You can U se items found in the Maze, but one of the most helpful changes made in Wizardry is the fact that you don't have to exit the Maze and get topside before you can save your game. Using the Q uick-save command, you can save the game at any time. We highly recommend using this command often!

Wizardry V also incorporates the use of ranged weapons, which means that characters in the second and third rows of your party can attack opponents. Don't forget, however, that those members who are placed to the rear of the party, such as priests and mages, are limited in the types of weapons they can carry. Long-range weapons can be carried only by classes that can wield such offensive hardware. Also, the monsters confronting you can also carry ranged weapons!

When the first encounter comes along, you can:

F ight: Use one of the equipped weapons against a specified enemy;

P arry: Reduce the odds that your character will be hit;

D ispel: Have a priest use this spell against the undead (however, if this spell is successful, no experience points are awarded to the party);

S pell: Cast a spell against the enemy or a specified target, possibly to heal your characters;

U se: Check a list of items being carried, so you can select an appropriate item;

R un: Run away;

H ide: Allow thieves and ninjas to remain hidden, then Ambush the last rank of the opposing party; or

T ake back: Restart the combat selection process.

Your orders are carried out by the program, and all hits inflicted and taken are indicated on-screen. You can also surprise monsters, and they can surprise you. The latter can be dangerous to your party's health, especially in the early stages of character development. When the combat is completed and you are victorious (we hope), the number of experience points earned by each member of the party is indicated. Additionally, gold is awarded if treasure has been found. A chest might appear on-screen; this is a good time to see how adept your thief or ninja is at identifying and **D** isarming traps.

In the upper levels of the Maze, the traps are not too bad. However, some of the more dangerous traps are protected by poison, so the failure of your young thief or ninja can be extremely painful to the party. Fortunately, those poisoned can be restored to full health once outside the Maze, either by resting at the inn or through prayer at the Temple of Cant (with a healthy donation!).

One of the more enjoyable changes found in *Wizardry V* is the manner in which your characters can now interact with encounters. All encounters take place in the Maze itself, and you can:

T alk: Carry on a conversation—handy when questions arise (G'bli Gedook, who can be located on the first level, is amenable to answering your questions, but you must make certain your questions are very specific, which can be an exacting task);

B arter: Purchase or sell your character's items (but don't expect inexpensive goodies; even a figurine can run 25,000 gp!):

gp!);
G ive: Give either gold or a specific item;
Steal: Steal (and you'd better make certain your thief is of high enough level and possesses enough dexterity to make the attempt worthwhile);

K atu: Use the priest's *charm* spell, which can be helpful when an intelligent creature confronts your group;

P ool Gold: Give all of the party's gold to one of your adventurers; and

L eave: Go back to the adventure.

There are quite a few nasties to be met within the Maze. Here are some of the

beasties we had less-than-friendly meetings with on just the first level of the Maze: blackflies, ugly humanoids (who turned out, on some occasions, to be trolls), slimes, men of the cloth, nethermen, fanged toads, dark figures, lady stingers, bandits, leach lizards, masked men (bandits), amphibians, and a rather elusive ice phantom. Traps (poisonous in some cases) seemed to be the order of the day when earning chests as part of the reward for slaying an enemy.

What else can one find on the first level? How about Ye Motor Room, which indicates "Access limited to top brass and service personnel only." Added advice includes "Warning: Do Not Enter When Motor Is On." You'll also find a laughing kettle beyond a secret door, a silver key which is your pass to the confounding second level, a dark statue of a fanged beast that is not an object dart, a rather intoxicating meeting with the Ruby Warlock, and Ribald Ron and his unmerry men, to name just a few.

Wizardry V is a worthwhile fantasy adventure role-playing game for software gamers. For MS-DOS gamers accustomed to the higher resolutions and animation capabilities of the EGA and VGA graphics boards, the CGA-only attributes of this offering will probably be rather disappointing. The Apple II version does not offer advanced, state-of-the-art graphics, either. However, once you become embroiled in the adventure and become accustomed to the graphics, we wager you'll thoroughly enjoy yourself . . . should you survive!

Sir-Tech continues to produce highquality adventures. *Wizardry V* is but one example of its commitment to plot, puzzle, and player participation. Our only wish is that it would do away with its archaic copy-protection scheme, allow the program to be copied to the hard disk, and improve the game graphics.

Sierra On-Line, Inc. P.O. Box 485 Coarsegold CA 93614

Coarsegold CA 93614 (209) 683-4468

Gold Rush! MS/PC-DOS, Atari ST, Apple IIGS


versions

Commodore Amiga, Apple Macintosh, and Apple II versions available soon.

* * * * 1/2

\$39.95

There's gold in them hills! Adapted not from an arcade game, but from history, Sierra presents *Gold Rush!*, a software-based account of the lives and tribulations of the pioneers who answered the call of the 1849 gold rush in California. Sierra's 3-D animation is superbly used in this adventure game. The offering comes with complete instructions as well as with two 3½-inch disks and five 5¼-inch disks. Also included is a book called *California Gold*, which not only contains surprising facts about the towns and people of California



Time Travel Ninja Turtle Style

NEW!! Transdimensional Teenage Mutant Ninja Turtles®

Transdimensional TMNT expands the world of mutant animals into the multi-verse of other dimensions and shatters the barriers of time.

In addition to new and old villains, there are mutant dinosaurs, regular dinosaurs, mutant humans, new powers, adventures and a believable system for time travel.

After an unfortunate delay, this exciting, new, sourcebook $\underline{\mathrm{is}}$ now available. Honest!

Compatible with Heroes Unlimited[™] and Beyond the Supernatural[™]. 112 pages! \$11.95 plus \$1.50 for postage and handling.

Teenage Mutant Ninja Turtles* Other Strangeness captures the adventure and weirdness of the Ninja Turtles' comic book and T.V. show. The rules enable you to create and play any type of mutant animal with a variety of powers, abilities and martial arts. Plus an 8 page comic strip, adventures, the Ninja Turtles and other characters. The complete rule book is only \$11.95 Please add \$1.00 for postage.

TMNT Adventures provides five different adventures that will send your characters around the world. Includes the infamous "Death Trials" scenario. **\$6.95.** Please add \$1.00 for postage.

TMNT Guide to the Universe gives you never before revealed data on the Triceratons, and dozens of other aliens which have appeared in the TMNT comic book. Plus rules for space and aerial combat, four adventures and comic strip. **\$6.95.** Please add \$1.00 for postage.

TMNT Sourcebook: After the Bomb! A science fiction extrapolation of our world decades after nuclear holocaust and where mutant animals are the new order of life. Plus six adventures, maps and world description. Great Stuff! \$6.95. Please add \$1.00 for postage.

TMNT Sourcebook: Road Hogs! An "After the Bomb" companion of post-holocaust mayhem on the highways of the shattered West Coast. Vehicle combat rules, 20 new animal mutations and four adventures complete this package. \$7.95. Please add \$1.00 for postage.

TMNT Sourcebook: Mutants Down Under"! An "After the Bomb" companion of post holocaust adventure in Australia. Over 20 new mutant animals, man-eating plants, the Dream Time Sorcerer, adventures and more. \$7.95 plus \$1.00 for postage.

Coming this Summer! Adventures in the Microsphere.

A mad scientist shrinks your heroes to the size of an ant to pit them against a horde of insect predators. A sourcebook for Heroes Unlimited™ and TMNT.

Ninjas & Superspies, a complete new role-playing game that is interchangeable with Heroes Unlimited and Ninja Turtles. Play superspies with high-tech gimmicks and cybernetic implants. Or play martial art masters with unusual powers. Includes 39 forms of martial arts, secret organizations, secret identities, cyborgs and more. \$14.95. Please add \$1.50 for postage.

The Revised Heroes Unlimited RPG enables you to create any type of comic book super character; robots, cyborgs, aliens, martial arts masters, super spies, psionics, mutants, magic and more! Heroes Unlimited is still the only game that covers every aspect of the comic book hero! 248 pages, Compatible with TMNT. \$19.95. Please add \$2.00 for postage.

Complete Catalog

Send 50¢ postage and handling to receive the complete catalog of our fantasy, superhero, and science fiction role-playing games and supplements.

Palladium Books® Dept. D 5926 Lonyo Detroit, MI 48210

Available at Hobby Stores and Comic Book Shops everywhere!

Copyright © 1989 Kevin Siembieda.

Teenage Mutant Ninja Turtles are a registered trademark and copyright $\mathop{\Downarrow}$ 1984, 1988 Mirage Studios.

but is also the copy-protection scheme that Sierra uses for this game. After booting Gold Rush!, you are asked a question, the answer to which is found in the book. Answer correctly or you'll be hanged.

When you answer the question correctly, you become Jerrod Wilson, a man who earns a decent salary but wants action and adventure not found in Brooklyn, New York, in the early 1800s. You move Jerrod around the screen by using either the joystick or the numeric keypad.

While in Brooklyn, Jerrod must figure out a way to earn enough money to purchase a ride west. There are three routes of travel available. The first is the overland route, starting out on a steamboat on the Great Lakes, then transferring to a canal boat, and finally joining a wagon train headed west. The second method is via ship through the Gulf of Mexico to Panama, where you disembark to travel overland and face the dangers of the jungle. Once you emerge on the Pacific coast of Panama, you must take a ship north to California. The final route is an adventurous trip by ship around Cape Horn and north to California, where caviar and champagne await those who survive the rigors of travel. As you progress, you can view your travels on an on-screen map. Additional information comes on the screen at certain times to tell you about your location and the history of the area. We found this feature extremely useful, and we learned many historical facts.

Many puzzles await those who venture into this game. Besides trying to get out west, players must figure out what happened to Jerrod's brother. Apparently the poor fellow was convicted of a heinous crime and has fled to parts unknown to escape the long arm of the law. The player must also conquer hazards unique to the different modes of travel. For example, stagecoach travel finds runaway oxen and hostile Indians. Panamanian-route travelers have to conquer deadly ants, crocodiles, and cannibals. Cape Horn voyagers can be assaulted by bad weather, sea sickness, and starvation.

Once Sacramento has been reached, you must purchase supplies such as mules, lanterns, shovels, and pans. All are needed to help you find gold. Hints are hidden throughout the game and are on the complexity level of the hints programmed into Space Quest. If you complete the game via one route, try winning by using the alternative modes of travel. Then do everything you can to win the total of 250 game points.

We heartily recommend *Gold Rush!* to anyone who enjoys a good adventure game. Not only is it intriguing, but the three different modes of transportation offer multiple challenges to the gamer. This game is also historically accurate and might assist teachers in showing their students what life in the early 1800s was like in an entertaining fashion. Sierra has

found a way to take historical facts and program them into an enjoyable game. *Gold Rush!* is well worth the price of admission.

Broderbund Software 17 Paul Drive San Rafael CA 94903-2101 (415) 492-3500

MS/PC-DOS, Commodore Amiga, Atari ST
versions \$39.95
Commodore 64/128 version \$29.95

Okay, *Star Wars* is old hat. The arcade game was extremely popular for a long period of time. Yep, folk still play the coin-op version of *Star Wars*. Yep, nothing has come to the home computer that can equal the coin-op version. That statement still holds true.

Broderbund's *Star Wars* arcade game for MS-DOS machines is quite disappointing initially. Only CGA, HGC, and monochrome video boards are supported by the game. When you've seen the startling EGA and VGA games out there for MS-DOS machines, playing an arcade game in CGA is rather like playing in half-bright mode on an Amiga 1000 instead of in full graphics on an Amiga 500 or 2000 unit. It's flat.

For those with the true gamer's instinct for pressing forward regardless of initial feelings, Star Wars improves with play. Running the game is much like the coin-op version, from the initial attack of the X-wings, to searching the corridors of the Death Star for the exhaust port. However, we totally disagree with a quote on the game's box: "When you boot up this Star Wars, you'll think you've zoomed right into the middle of the movie itself." No way! What you have zoomed into is a rather staid performance with three sequences. The most exhilarating of the sequences is the second one, "Through the Towers: where you blast away at the laser towers as you fly across the surface of the Death Star. The keyboard controls seemed to be the most effective for game control, although joystick and mouse controls are optional. There are no particularly difficult commands to learn, and should you achieve a high score, you can enter your name at the close of the game as one of the best players.

Star Wars is certainly not a gut-buster and certainly doesn't possess state-of-theart graphics or sound, but it is still better than about 60% of the MS-DOS games that have recently appeared. An avid arcader might wish to own this game, but it certainly isn't in the "must buy" category.

News and new products

Electronic Arts 1820 Gateway Drive San Mateo CA 94404 (415) 571-7171 Project Firestart has been released for the Commodore 64/128. This program mixes elements of science fiction with the look and sound of a horror movie by using close-ups, tracking shots, fades, and pans, all enhanced with sound effects and a musical score. With dark, ominous hall-ways, inhuman killers lurking in the shadows, blood-splattered rooms, and of course, the damsel in distress, Project Firestart plays like a science-fiction horror movie . . . and you have been cast in the leading role.

The game revolves around solving the mystery of what is happening to the research ship Prometheus as it orbits Titan, a moon of Saturn. Scientists aboard the Prometheus are conducting genetic experiments aimed at crafting artificial creatures to work the mines on distant asteroids. This is a dangerous process, but strict safeguards are in place to protect the crew. Suddenly, the Prometheus falls silent, and the System Science Foundation sends you, its top troubleshooter, to find out what is happening to the research ship, rescue any survivors, find the science log, and if necessary, blow up the ship and get out.

Throughout the mission, closeups of monsters and pans of rooms around the ship flash across the screen. Battles to the death against flesh-eating monsters and the search for clues, weapons, and security passes in rooms littered with bodies. are among the highlights of this mission. Tension builds with twists in the plot as you hear the piercing sound of the unstoppable self-destruct mechanism counting down. Every phase of the mission must be completed for you to solve the puzzle of the *Prometheus* and enable you to defeat its ultimate threat. The price is \$29.95.

Mindscape Inc.

3444 Dundee Road Northbrook IL 60062 (312) 480-7667 or 480-9209

An arcade mega-hit is coming to the Apple Macintosh computer. The mazes of Gauntlet capture all of the fast-paced action of the coin-op classic and fully support the latest Macintosh technology. Macintosh II gamers will enjoy full-color, and all Mac'ers will love the digitized sound effects. You search for treasures, magic, and power as you assume the role of Thor the Barbarian, Merlin the Wizard, Thyra the Valkyrie, or Quester the Elf. Monsters and demons attack, but physical strength and powerful magic aid your quest. As in the original arcade game, a second player can join the action at any time. The price of Gauntlet for the Macintosh is \$49.95. Other versions are already available for the Atari ST, Commodore Amiga, Apple IIGS, Apple II, Commodore 64/128, MS/PC-DOS computers, and Atari S-bit machines.



SURVIVAL IN WORLD WAR III



Twilight: 2000

The war goes on. Five thousand miles from home. Equipment breaking down. Pockets of radiation. Hundreds of miles from the nearest friendlies.

Twilight: 2000 is the complete roleplaying system for survival in World War III. Rules cover characters, encounters, combat, skills, medicine, vehicles, ammunition, trade, and combat: hand-to-hand, melee weapons, small arms fire, and armored vehicles. Boxed \$20.00.



Last Battle


Man-to-man, tank-to-tank combat resolution system for Twilight: 2000. The weapons, the tactics, the soldiers of World War III can fight out their battle with this exciting combat boardgame. Three sizes of counters. Terrain maps. Rules. Vehicle cards. Includes scenarios for Twilight: 2000 modules. Boxed \$24.00.



Return to Europe

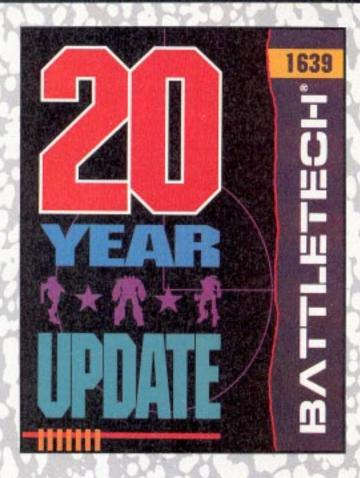
The 1989 Twilight: 2000 series. Adventure back into Poland in this three-part series (NATO Vehicle Guide is a sourcebook for the last adventure). Watch for Return to Warsaw (April), Bear's Den (June), NATO Vehicle Guide (August), and White Eagle (October). \$7.00 each.

Find our Twilight: 2000 games at your hobby or game store, or write for our FREE catalog of the entire Twilight: 2000 line.



PO Box 1646 Bloomington, IL 61702-1646

BATTLETECH



BATTLETECH is taking one giant 'Mech-step forward in time.

To be precise, twenty years.

THE YEAR IS 3050.

The 4th Succession War has been over for 20 years.

The Rasalhague Military District broke with the Draconis Combine, forming the Free Rasalhague Republic.

Houses Steiner and Davion gradually merge to form the Federated Commonwealth.

In an unexpected show of strength, the Combine military, under Theodore Kurita, stops the Federated Commonwealth invasion of 3039 cold.


ComStar unveils a huge 'Mech army to garrison its thousands of installations throughout the Inner Sphere.

Thomas Marik builds a united and strong Free Worlds League, which takes its rightful place in the Inner Sphere.

Romano Liao fends off a Canopus-Andurien invasion and rebuilds the Capellan Confederation from the ashes left by her demented father.

Vast amounts of Star League Technology appear from strange quarters.

Goe't thick of your character as twenty years older...think of his son as being ready for battle.



HEIR TO THE DRAGON

A BATTLETECH Novel by Bob Charrette

A flash of steel, a thin crimson line, and a foamy gurgle of confusion marked the beginning of Takashi's rule and the passing of Theodore's grandfather.

What follows is an odyssey through the back rooms and dark alleys that honeycomb the formidable houses of power in Combine space. It is Theodore Kurita's 20 year journey to power, and at every turn he must prove himself. Any misstep could prove fatal, not only to himself but to his people, his empire, and possibly the Inner Sphere.

We have received a few letters from readers who are disappointed with Strategic Simulations' AD&D® Dungeon Masters Assistant, Vol. 1 in the Commodore 64/128 format. We took a look at the Apple II version of this offering and found it to be substandard in comparison to the quality of SSI's other AD&D products. This program, in our opinion, is quite useless in a single-drive system due to the number of disk swaps required. DMs could no more use this program during an actual AD&D game than most of us could cook a turkey in a washing machine.

As an example of the feedback we have received, this letter from Dan Davies of Surrey, British Columbia, voices the concerns other readers have communicated to us, but in a far more reasonable tone than most of the letters and phone calls:

"I have just bought the official AD&D Dungeon Masters Assistant, Vol. 1 for the Commodore 64. As a faithful follower of the AD&D game, I am terribly disappointed in the quality of this product, which is described as a comprehensive database and a great time-saver for the DM. The description does not mention that the generation of a single encounter may take several minutes and five disk swaps. A simple table may take half an hour and 30 or 40 disk swaps. This is just to generate the table, never mind printing it out.

"Needless to say, I am terribly disappointed, as the program takes so much time and so many disk swaps for even the simplest function.

"I do not want to return the program; I want to exchange it for a truly usable utility when such becomes available. In the meantime, please print this letter as a service to other loyal fans who would be equally disappointed in this product."

Clue corner

Might and Magic, Book Two (New World Computing)

Some words of wisdom have been received from Jeff Curry, who solved this game in 17 days with a final score of 1,367,752,076. Hope Jeff managed to eat! He writes:

- 1. You'll be "strong to the finish" for the Lumberjacks if you "eat your spinach."
- 2. Visit Mt. Farview to discover part of your quest to save the world.
- 3. The game is a lot easier if you first explore each town, then its dungeon, until you are at a fairly high level. Inside life is easy, but the outside world is TOUGH!!!
- 4. The Green Messages are on Druids P o i n t .
- 5. The Yellow Messages are in and around the Forbidden Forest.
- 6. The Red Messages are in the Elemental Planes.
- 7. Encasement spells are 1 over and 1 up or down in each corner of the world.

- 8. Transmutation spells are in the mountains bordering the corners.
- 9. To win the Triple Crown: Buy a key from a locksmith, win a battle of the same color in each forum, and then free the bishop of the same color.
- 10. The famous Castle Xabran exists in the 9th Century in C2 at 14,8.
- 11. You need a strangely named device from each castle to gain the Orb.
- 12. Do not even attempt to fight the Mega Dragon!
- 13. In Castle Xabran, you will learn all spell locations and where to find all the hirelings!
- 14. If you've managed to survive to this point, remember "Answer = Preamble."

Jeff Curry New Concord OH

Pool of Radiance (SSI)

Here's a way to transfer your high-level characters' hit points and armor class attributes to lower-level characters:

Copy the "saved game" disk containing your high-level characters who possess the higher armor classes and hit points. Next, delete the program SAVEDGAME0. Load *Pool of Radiance* and select LOAD SAVED GAME. Now insert the copied character disk that doesn't have the SAVEDGAME0 file. The disk drive light goes on for a few seconds as if the disk data is being loaded by the computer. After a short while, the message SAVED GAME NOT FOUND! appears on-screen.

Insert the saved disk that contains the lower-level characters to whom you wish to transfer the higher hit point and armor class attributes. Select TRY AGAIN. The drive will finish loading the lower-level characters, but they will now have the hit points and armor classes of the higher-level characters. The transfers will take place between characters who occupy the same positions on each disk, so you should position your characters according to the attributes you wish them to receive from their higher-level counterparts.

A warning: Do not HEAL these men, even though they appear to be wounded. If you do, you will reset the armor class and hit point statistics to their original values. Be certain you have a copy of your higher-level characters with SAVEDGAMEO on the disk, or they will be lost forever except for their hit points and armor classes.

Lastly, keep in mind that the command AIM can be used to attack an opponent in an adjacent square, even though your attacking character may have no movement points left.

John Garguilo Raleigh NC

Wizardry V (Sir-Tech Software)

When entering a dark, mysterious area in the Brotherhood's temple, you're going to find that the way back is no longer the way you thought it was. One method to check is to take a single step forward and then see if you can take a step back and return to your original location. Although it can cost spell points, you can camp, have a suitable character cast a DUMAPIC spell when entering the first square of a dark area, and write down the coordinates given. Step forward one step, camp, and cast another DUMAPIC spell. If things look bleak, monitor each movement carefully until you find yourself returning to the exit hex. Those twisters and teleporters can really confuse the issue! Be forewarned—the stairs down to the second level really end in confusion!

Hartley and Kirk Lesser

The balloting is under way for the Beastie Award for 1989. Please mail us a postcard with the title of the software game you wish to vote for, the format of the game, and your name and address. Only one vote per reader! Mail your ballot to:

The Beastie Awards 179 Pebble Place San Ramon CA 94583 And until next time, game on!

Most product names mentioned in this column are trademarks owned or licensed by the companies that produce those products. Use of the name of any product without mention of trademark status should not be construed as a challenge to such status.

PRESTON GAMES

AT: THE ALLEY BOOKSHOP 13 LOWTHIAN ST., PRESTON, LANCS. PR1 2EP, UK Tel: (0772) 54857

WE BUY, SELL & EXCHANGE
* RPG's * COMICS * PAPERBACKS *

MAIL ORDER


SEND FOR MAIL ORDER LIST

LARGE SAE FOR LISTS

SECONDHAND GAMES

WE WILL BUY OR PART EXCHANGE SECOND-HAND GAMES. CONTACT US WITH SAE (OR RING) DETAILING CONDITION OF GAME, ETC.

AMERS GUIDE



Game Master's Guide"

dungeon master utilities

Creatively design and non FRP games FAST with GAME NASTER'S GUIDE*. Easy to use Copyable Lincolne. Modifyable: GMI—All Dice Rolls. Critical Hits. Furnisies. Combat Tables, Barris. Rain-

dont Functions, Treasures, 14 Shops, storage for 200+ Monaters, 11 Treasures, 51 Characters of NPC's, Dieties Hall and More!

Trausers, 51 Characters of NPCs, Dietice Hall and Morel GMB-7 Towers, each with background and multiple functional 50 Tricks, that are more to been your players on their toes! Grand Toursament Crounds, 115 opponents that are always results for a challenged Shark Roose! Troop generation III 20th. Hall of Institute and Morel GMB-Croate NEW, WHOLE Characters and Monaters, each with NAME, at lasts, forms, attitude, cit. Warring Armies that battle or Screen! 56 Bonus Tricks for GMB and Morel ANTAMOTERS, MMI LIPST, City, for committee.

RAYMORTH'S HOLLOW"—Our first computer scenariof includes. Maps. Eeyboard overlay, Detailed Manual, flarMonth for the Apple": 529.95. GMI for the 5.13k Macistook": 528.00. GM I, II, III for the

Apple* C-64*: S24.91 each, 2 for 542.30 all 3 for 560.00.
Add 12:00 59110-195 and APO, ICK, MO: MC, VISA, 1958, WALTER COM-PUTER SERVICES—12 Greenwood Avenue, Lancière, FA 17603 Or call (T17)299-4646

TSR . Avalon Hill . GDW Ral Partha • Grenadier FASA • Steve Jackson Games Workshop ... and More!


★ Send\$2.00 for New Catalog

(Includes coupon for \$2.50 off purchase)

P.O. Box 440298 • Aurora, CO 80044

VISA • MASTERCARD

99 PIECE DICE SAMPLE PACK §



SEND CHECK OR MONEYORDER FOR \$24.99 ppd 12 P.M TO: TSC, BOX 6857, BOSTON, MA 02102, ALLOW 2 MA. RESIDENTS ADD 5% SALES TAX

Send \$1.00 for sample D-20!

COMPLETE ANCIENT FANTASY QUANTUM ROLE PLAYING SYSTEM Ironhedge ...

CAME of SwardFights, Treasure, Mossters, Poiser, 6 Levies ENCLUDIES (Blue Relations, 12 Character 6 & Security 7 Resident Combets 6 Local Mark Swatzes, Amel Park Gross Distriction Trees: Franklars, Thiefts, Medicians, Alchemists, Pr 36 Character Cards 13 mm 36 Ecceptur Cards 13 mm

TRUE ANCIENT FANTASY ADVENTURE Ironworld 129

THE DESIGNATION AND THE PARTY OF THE PARTY O

Empire Margames Box 94. Maree MI 99435 Pastal Money Enders or Cash Professed



THE SHOP OF THE FANTASTIC-Since 1978

Send \$2 for complete Catalog of all fantasy. science-fiction, military and computer games, miniatures, tarot, gaming aids, magazines and more! Gift miniature with each catalog.

> Dept. N P.O. Box 2246, Rockville, MD 20852 Phone Orders: (301) 881-3530

When in the Washington DC area visit our incredible shop—Congressional Plaza South. Rockville, MD (across from Twintrook Metro stop)

CHAINMAIL

COMPLETE METAL RING KITS EVERYTHING INCLUDED EXCEPT YOUR HANDS

Elbert - Delicate-Requires Elven Patience 数据等 ADVENTURER'S - Economical and Functional \$12.95 Copation - Needs little to no polishing \$11.05 DWARVEN - Requires Dwarven Strength* \$18.95 DRAGON - The most expensive



(22)020

(18)012

(16)010

(15)08

(10)06

(18)04

ALL ASST

. VISA . MASTERCARD . · AMERICAN EXPRESS ·

FREE shipping anywhere in the continental United States CT residents and 715% sales tax

FLOCK, STOCK, & BARREL

U.S. Rt 6 . Hampton, CT 06247 (203) 455-0272

THE LARGEST SELECTION OF GAMES AROUND

ORDER A PAIR AND GET FREE INSTRUCTIONS FOR OPTIONAL MAIL BIKINI TOP

* For humans, DWARVEN chain mail may require simple household tools

DIAMOND DICE, Inc.

324 S. Fairview, Park Ridge, IL 60068 (312) 692-7165 - DEALERS INVITED -All orders add \$1.00 for postage/Send \$1.00 for catalog

10-12-20 DICE SALE 10-12-20

BONUS - 6 FREE dice with each set

All sets contain six different dice.

Tag of 100 Imperient transparent dice (As-is bargain)

CAST YOU OWN FANTASY FIGURES



38 Super Molds Fantasy Chess Sets - Special Figures

SPECIAL

A Fantasy Starter Set, catalog and four figures only \$12.50 postpaid. (a regular \$20.95 value)

or send \$1.00 for illustrated catalog

THE DUNKEN CO. P.O. BOX 95D Calvert, TX 77837 (409) 364-2020

Casting your own figures is almost as much fun as playing the game

PLAY BY MAIL GAMING PLAY BY MAIL GAMING



GALACTIC PRISONERS

2440 AD - When expanding into space, humans encountered a vasity superior race, the Nibor. Because of the highly aggressive nature of humans, peace with the Nibor was not possible. The Nibor were forced to destroy all humans except for a very few.

Because of your unique personality, intelligence and leadership, the Nibor have selected you as the captain of an All Terrain Vehicle (ATV). You have been given a crew of 100 humans who were your

Calactic Prisoners is a unique, resistic, exciting, computer-moderated, futuristic, play-by-mail game. There are numerous avenues of play. Some of you will build walled lots or a vast labyrinth of tunnels. Some will establish colonies to increase production and income or will become warriors and take what you want from others by force. There will be much to explore and discover. Many different aliens will share this prison with you. You are permitted to move as fast as once a week or as slowly as you like.

Send your check for \$15.00 to receive the rulebook, setup and 5 turns. Subsequent turns will be \$2.25 each. Any player who recruits a new player will be given two tree turns. We ofter discounts which would lower your price to as low as \$2.07 par turn.

Grandel, Inc. P.O. Box 4386 Wilmington, DE 19807-0386 For more information about play-by-mail games and companies, send for The Journal of the PBM Gamer, which is a listing of PBM Companies and their games.

Send \$1.00 To: Paper Mayhem, Dept. DM, 1518 Adams St., Ottawa, IL 61350





Join Our Ranks

Become a star ship captain.

Experience the fun of pitting your wits against or-ionents from around the worl in this.

arena of tactical space combat. For free information write: Play By Mail Games

Fantastic Simulations PO. Box 1288-N Englewood, CO 80150

PAPER MAYHEM

"The Informative PBM Magazine

Subscribe to Paper Mayhem and discover the world of play-by-mail (PBM) garning. We cover many of the PBM games that are in this page, plus many more, covering the subjects of fantasy, sci-fi, historical, sports, etc. Each bimonthly issue brings you the latest in PBM garning.

Paper Mayhem has been publishing news about PBM games and companies since 1983 and has improved to keep up with this ever expanding hobby.

Why delay and miss out on all the flat? Read Paper Mayhem and take advantage of PBM garning. Send subscriptions to: Paper Mayhem (Dept DM) 1518 Adams Street Ottawa, IL 61350-4664

Subscriptions

Sample \$4.50 1 year \$20.25 2 year \$35.10

PLAY BY MAIL GAMING PLAY BY MAIL GAMING

Maps! Maps! Maps!

Creating Your Own World Is Easy With THIS IS YOUR WORLD on

Universal Campaign Maps & Settings! THE CLASSIC WORLD MAP! Poster-Size World & Mini-map...\$ 6.95 THE FORTRESS!

Six Page Castle Layout 1 . . \$ 5.95 THE INLAND TOWN 1

Poster-Size Town & Inn Layout . . \$7.95 NJ Residents add 5% sales fax.

Outside USA ask for catalog.

Send theck or money order in US funds to:

CCI, P.O. Box 148, Cresskill, NJ 07626

Send SASE for complete catalog.

Dealer laquiries Welcome

CREATIVE CARTOGRAPHY IDEAS

Help for Owners of Computerized FRP Games

Our map sets are compatible with all types of competer verticate of Might and Magic \$16. Bard's Tale 166, Bards Tale 18 it lin one book for \$15. Wisandry LII & RI all in one tone for \$15. Wisandry LII & RI all in one tone for \$15. And Wisandry IV \$12. Each map set contains detailed maps of all dangers levels, receiver charts, object sharts and a list of hintstips. Our character address are compatible with any Apple ILIH III.Jile, or \$63. computer. The character ecitors allow you to modify your character's stitus, note, clasts, gold, attributes, skills, experience points, his points, lavel, spalls, spall level/points and most imprivatly their object inventory. Our character address include a character printing retined and either a printed fist of classes or a clase printing routine. We have character editions for Bard's Tale LII and RI for \$15 each, \$22 for any two or \$26 for all three, Littins III & N both on one disk for \$20, UR-may V for \$15. Might and Magic \$15. Destriction one disk for \$20, UR-may V for \$15. Might and Magic \$15. Destriction of the \$15. Phantasis I, I and III for \$15 each, \$22 for any two or \$26 for all three. We safely V for \$15. Might and the \$24 to all three, Wisandry V for \$15. Might and the \$24 to all three, Wisandry V for \$15. Might and so \$24 to all three, Wisandry V for \$15. Might and so \$24 to all three, Wisandry V for \$15. Might and so \$24 to all three, Wisandry V for \$15. Might and so all three and so and character and so any character editors for Wisandry V for \$15. Might and so all three and so any character address for some page is the inside the URA or CANADA, others add \$3. Send checks, manay orders or catalog sequents to:

B&B Solutions P.O. Box 217, St. Louis, MO 63166

SOFT LEATHER BOOTS and MORE

Your choice of ELK, DEERSKIN, and more CUSTOM MADE

YOUR DESIGN LINED OR UNLINED 885 and up (plus shipping)

CUSTOM LEATHERWORK

We provide the craft services for YOUR ideas and dreams to be transformed into real leather goods. We make boots, boxes, bags, bands, and more to YOUR design.


Write for information and prices of our services, leathers and accessories.


TANSTAAFL LEATHER P.O. BOX 10324 ROCKFORD, IL 61131-0324 o

Gamers Guide

Continued







YOUR CHARACTER IN **LIVING COLOR!**

We would like to illustrate your character, suitable for hanging and show. Just send us a description and money order for \$12.95 to:

OZ CHARACTERS and **CASTLES**

4209 Potter Hill Road Saugerties, NY 12477

Money back quarantee if you are not satisfied within 30 days. Please enclose return address.

Sage Advice

Continued from page 12

(or once per day if the cage is permanent). It can also attempt to escape the cage using its magic resistance once (or once per day). A creature could be trapped after entering the cage in this manner. Note that the forcecage does not prevent teleportation, astral projection, or other forms of magical travel, nor does it prevent its occupant(s) from polymorphing into something small enough to pass through the "bars."

The area of effect of the shout spell is defined as a 1" × 3" cone. The description, however, says that the cone is 3" at its terminus. What are the dimensions of the cone?

The truncated cone is 1" wide at its casting point, 3" long, and 3" wide at its terminus (1'' = 10').

How do you extend the spell list for magic-users beyond level 29?

As follows:

30th level: Add one each fifth-, sixth-, and seventh-level spell.

31st level: Add one each eight- and ninth-level spell.

32nd level: Add one each first-, second, third, and fourth-level spell.

For 33rd level and up, keep repeating this progression.

General questions

Page 120 of the Players Handbook states that spells can be cast from the Ethereal to the Prime Material plane, but my DM says this only

works when the target on the Prime Material has abilities that extend into the Ether.

Your DM is correct. Page 117 of Legends & Lore corrects page 120 of the Players Handbook in this instance.

Magic, whether from a spell or item, does not work across planar boundaries except in a very few cases. Gate opens a passageway between planes – it obviously works across planar boundaries. Plane shift is another obvious exception, as are holy word and dispel evil. Note that the description of each of these spells states that the dweomer works on more than one plane in either implicit or explicit terms. See also the notes regarding divination spells in Manual of the Planes, pages 11-12.

The exceptions suggested in Legends & Lore apply only in a few special cases, such as with medusas and basilisks, where the creatures' abilities actually extend into the Ether from the Prime. In these cases, a nexus through which magic can pass is created, and a caster on the Ethereal plane can attack the creature by casting spells through the nexus.

Can dark elves see through their own darkness with infravision? This seems reasonable since the radius of the darkness is so small. and the ability to see through it would make the darkness ability more useful.

All magical darkness spells in the AD&D game are the same, even if the total area of effect is different. A dark elf's darkness blocks all infravision, even his own. Its primary uses are for escape and to confuse enemies.

Does a spell-caster have to remain motionless for an entire round when he casts a spell? If not, what else can he do?

The rules seem to imply, but don't actually say, that a full round of motionlessness is required to cast a spell. Several Lake Geneva campaigns rule that a magicuser must remain stationary only as long as the casting time of the spell. After casting a spell, the magic-user can move during the remainder of the round, but he cannot attack or cast another spell. For example, a fireball takes 3 segments, so the magic-user casting it could have 7 segments worth of movement after casting the spell: See page 102 of the Players Handbook for per-segment movement rates. These campaigns also allow fighters to attack, then move. If your campaign does not allow fighting "on the run," make magic-users stay put when casting spells. If you can't fight on the run, you can't cast a spell on the run, either.

MIOOLE-EARTN role playing figures

CLASSIC MINIATURES FOR IRR TOLKIENS WORLD OF THE HOBBIT "AND THE LORD OF THE RINGS "

MIRKWOOD"(1) the vales of the Anduin

East, and the Misty Mountains in the West, is isolated from the mainstream of life in Middle-earth. The Northmen inhabitants are distinct in culture and lifestyle from their brothren in Eriador and abswhere

Strangest of its denizens are the Beijabar, whose lords can shape-change into bears, an animal revered by the whole clan. Their empathy with wild creatures is well known. Greatest among them is Beorn who lives with his beloved animals. between the river and the forest eaves.


The western eaves of Mirkwood are home also to the wizard Radagast, whose concern is the well-being of the beists and growing things of Middle-earth. He speaks the languages of beasts and birds. His magic is not spectacular, but subtle and

deep.
To the North and South of the Dwarf-road through Mirkwood live the Woodmen, Northmen clars who hunt game and fowl in the forest itself. They are surpassed by none in the craft of woodworking and often built their dwellings high up in the boughs of trees.

Due west of Woodmen-Town across the river lie the Gladden Fields, an area of marsh which supports a small community of Stoor-Hobbits. Two of these Hobbits, out fishing one day accidently changed the course of history, by hooking a small gold ring from the weed-beds: lost for countless years, the Ruling Ring of Sauron appeared again in Middle-earth.



M92 Woodmen animist



LAST MONTHS RELEASES PRICE CODE



M85 Beorn (I) as man



Radagast the Wizard M84



2



M63	King Thranduil (enthroned)	6	
M64	Queen Arhendhiril & Maids	6	
M65	Legolas	2	
M66	Gallon, the butler	2	
M67	High cape, of Aradhrynd	2	
M68	Royal guardsman	2	
M69	Silvan seer	2	
M70	Silvan bowman	2	
M/I	Silvan swordsman	2	
M72	Silvan tracker	2	

Middle-earth figures are made in close co-operation with Iron Crown Enterprises, and are the officially approved range for the Middle-earth role-playing game and its modules. Every care has been taken to ensure that the design and quality of these miniatures are of the highest standard.



Beoming lord



P	RICE	CODE
	US\$	St£
2	1:90	0:99
5	3:75	1:95
6	4:95	2:49
7	5:49	2:95
8	5:95	3:49

he Jedko Game Co.
.O. Box 164, loorabin, lotoria 3189,
ustralia.
he Armory, 145 Amos Ave., altimore, MD 21215 I.S.A.

NEXT MONTH

SR PREVIEWS

NEW PRODUCTS FOR APRIL

AD&D® 2nd Edition Player's Handbook AD&D® 2nd Edition Hardcover Rule Book

You asked for it—and you've got it! The ultimate role-playing experience is now available: the AD&D® game in its finest form. Playtested by hundreds of gamers and researched for years, the AD&D 2nd Edition *Player's Handbook* has all the gaming information you can imagine—and a whole lot more!

Suggested Retail Price: \$20.00/£11.95

Product No.: 2101

Arriva1

BUCK ROGERSTM book series by Flint Dille, et. al.

This anthology of seven novellas reveals the stories of the 25th century's greatest heroes and villains, including Buck Rogers, Killer Kane, Wilma Deering, and more. The works of Robert Sheckley Jerry Oltion, M. S. Murdock, and others are featured in this 320-page paperback volume.

Suggested Retail Price: \$3.95 Product No.: 3551

Dark well FORGOTTEN REALMS TM novel by Douglas Niles

Hostile clerics, undead armies, and Bhaal himself confront the heroes Robyn and Tristan in this, the last volume of the Moonshae trilogy. But Bhaal has wrought havoc even in the relationship between Robyn and Tristan, who must now decide whether to face the future as king and queen—or as mortal enemies.

Suggested Retail Price: \$3.95 Product No.: 8416

MT1 All This and World War II MARVEL SUPER HEROES® module by Ray Winninger

The Third Reich is crumbling under the onslaught of the Allies when an alien and his time machine crash-land in Germany. Hitler and the Red SkullTM get their hands on the timetravel gear, organize commando teams to steal futuristic technology, and the rest (as they say) is history. It's up to you to make sure that the Nazis don't rewrite the history books! Join the battle in the all-new MARVEL® Time-Warp adventure trilogy!

Suggested Retail Price: \$7.95/£4.95 Product No.: 6885

FRC2 Curse of the Azure Bonds AD&D® FORGOTTEN REALMS™ module by Jeff Grubb

One morning, you wake up to find someone has put magical sigils on your arms—but that person forgot to tell you who he was, why he did it, or how to get rid of the sigils and their curse. That can only mean an adventure! Based on the AD&D® computer module from

SSI (and based on the novel *Azure Bonds*, too), this module promises the wildest of adventures for all AD&D® game players.

Suggested Retail Price: \$9.95/£5.35 Product No.: 9239

WG9 Gargoyle

AD&D® GREYHAWK® module by Dave Collins and Skip Williams

One morning, you wake up to find someone has stolen your wings (you are a gargoyle, but no one said humans were the only ones with problems). What are you going to do about it? You're going to hire some low-level adventurers to get your wings back! (And if that bunch gets axed, there are always more adventurers where they came from.)

Suggested Retail Price: \$5.95/£3.95 Product No.: 9251

NEW PRODUCTS FOR MAY

Darkness and Light DRAGONLANCE® Preludes Trilogy, Volume 1

by Paul B. Thompson and Tonya R. Carter

It is a time when honor is laughable, dragons are myths, and friends have not yet become mortal enemies. In search of his father and the land of Solamnia, a young knight named Sturm sets out with a companion named Kitiara, and they make their way across the world of Krynn—and beyond. Join them in this tale of the world of the DRAGONLANCE® saga.

Suggested Retail Price: \$3.95 Product No.: 8328

The Jewels of Elvish TSRTM Books novel

by Nancy Varian Berberick

The Elvish and Mannish races are about to seal a tenuous alliance, and a political marriage is the bond. For a dowry, a ruby is given—but quickly stolen. And then it is learned that the ruby alone had the power to stop an evil force that threatens elf and man alike.

Suggested Retail Price: \$3.95 Product No.: 8205

FRE1 Shadowdale

An evil army marches on Shadowdale, your adventurers' home town. But very quickly, you discover yourselves to be the pawns of far greater powers. All of the known gods have fallen, and they think that you can—and should—do something about their problem! This module is the first one in the Avatar series of FORGOTTEN REALMSTM adventures. Look for the novels as well!

Suggested Retail Price: \$6.95/£3.95

Product No.: 9247

GAZ12 Golden Khan of Ethengar D&D® Gazetteer by Jim Bambra

Ethengar is a wild and woolly land of barbarian horsemen, savage warfare, and sudden doom. What are you waiting for? Visit the land of the Golden Khan, but avoid his Horse loopers—they play for keeps. New rules and spells for the Khan's horsemen are given in this 96-page Gazetteer, also usable with the AD&D® 2nd Edition game!

Suggested Retail Price: \$9.95/£5.95

Product No.: 9246

THE GREAT KHAN GAME AD&D® FORGOTTEN REALMS™ game folio

by Tom Wham and Richard Hamblen

Take a 32-page rule book, a full-color map, and a designer like Tom Wham, and you have all you need for a great evening of gaming. Outsmart your royal rivals (if you Khan) in this hilarious fantasy board game from the creator of the MERTWIG'S MAZE $^{\text{TM}}$ game folio.

Suggested Retail Price: \$12.95/£9.95 Product No.: 1044

TSAC7 F.R.E.E.America

TSAC7 F.R.E.E.America TOP SECRET/S.I.TM accessory by Scott Bowles

Chicago, A.D. 1999: a sprawling city-state that stretches from central Wisconsin to Detroit, a monstrous hive of humanity under the control of the Great Lakes Authority A lone team of super-agents, the F.R.E.E.Lancers, makes its home here among the millions, fighting for what little integrity survives in this less-than-brave new world—and those agents need your help to do it.

Suggested Retail Price: \$9.95/£5.95 Product No.: 7635

The MAXI BOURSE® game Boxed family board game

Buy shares or buy control! Divest or invest! But don't leave home without your wallet and \$15,000,000! Here is the ultimate in stockmarket games, designed in France and already the #2 best-selling game in that country. Dive into the world of international finance and hard-core capitalism, and fight for control of the world's largest corporations (all in the safety of your own home, too). Get it now—and get rich!

Suggested Retail Price: \$24.95/£19.95 Product No.: 1047

Unless otherwise noted

® and ™ denote trademarks owned by TSR, Inc.

©1989 TSR. Inc. All Rights Reserved

MARVEL MARVEL UNIVERSE MARVEL SUPER HEROES, and all Marvel character names and distinctive likenesses thereof are trademarks of Marvel Entertainment Group, Inc. ©1989 Marvel Entertainment Group, Inc. All Rights Reserved

BUCK ROGERS is a trademark used under license from The Dille Family Trust ©1989 by The Dille Family Trust All Rights Reserved

MAXI BOURSE is ©1989 Marc Eric Gervais, Pascale Loiseau, and Daniel Volpilhac. All Rights Reserved



Here's What's In Store For you!


ince TSR's first FORGOTTEN REALMS* novel hit the stands in late 1987, it and three other books in the line have already sold more copies that the first DRAGONLANCE® novel sold in its first year! And the momentum is just beginning to build.

Icewind Dale is the setting for the trilogy R.A. Salvatore started with his best seller The Crystal Shard. Salvatore's second novel, Streams of Silver follows the adventures of the main characters as they search for Bruenor the dwarf's birthplace, the legendary Mithral Hall. Packed with the same hard-hitting action as its predecessor, this book is destined to become the next best seller in the FORGOTTEN REALMS novel series.

The heroes of Darkwalker on Moonshae and Black Wizards are also back in Doug Niles' third book, Darkwell, the thrilling conclusion to the Moonshae Trilogy.

New to the stands this year, Richard Awlinson's Avatar Trilogy takes a mismatched quartet from their hometown of Shadowdale to Tantras and finally to Waterdeep, the largest city of the Forgotten Realms.


Millions of readers, like you, can't wait to see what's in store in the next exciting FORGOTTEN REALMS novel. Be sure to pick up your copies of these new releases today. FORGOTTEN REALMS novels can be found at your local book store or hobby shop.





DRADONLANCE and AD&D are registered trademarks owned by TSR, Inc. * designates other trademarks owned by TSR, Inc. 1969 TSR, Inc. All Rights Reserved.

Back of Role of South So

Planet builders and vampire stalkers







©1989 by John C. Bunnell

PLANET BUILDERS

#1 Mountain of Stolen Dreams
0-8041-0201-5 \$2.95
#2 Night of Ghosts and Lightning
0-8041-0202-3 \$2.95

\$2.95

#3 Rebel from Alphorion 0-8041-0205-8 Robyn Tallis

Ivy Books (Ballantine)

This is a series guaranteed to give bookstore managers nightmares. Does it belong next to the Sweet Valley High teen romances and Hardy Boys mysteries in the packaged-series section; filed neatly in alphabetical order with the real young-adult books; or in the main science-fiction section between Robert Silverberg and Sheri Tepper?

A quick glance at the covers argues for the Sweet Valley High option. While the cover paintings are crisp and competent, the series logo is splashed in large letters across each numbered book, and the promotional copy positively shouts "Teen adventure!"

A closer look, though, distinguishes these novels from typical teen potboilers. The first clues are subtle. Gauguin, the colony world where the series is set, is named for a French painter, and chapter titles occasionally borrow quotations from relatively obscure sources. (Translation: The author has a solid literary background and manages to incorporate that knowledge into the book without calling attention to it. In one stroke, that makes this work far more well rounded than those of many formula writers.)

Even more noteworthy, however, is the author's skill in expertly juggling a large, likeable cast. The core group of protagonists numbers six, and siblings and minor players weave in and out of events with plausible frequency. Yet each character retains a personal signature: Zach Yamato is relaxed and freewheeling, while socially prominent Philippa Bidding finds it difficult to confide in others. The portrayals go well beyond typecasting, and while the author makes a point of the cast's diverse ethnic heritages, racial tags are not used to build their personalities.

Each books plot is also distinctive, key ing on plausible SF elements, yet staying within logical reach of the series' teenage heroes. The opening volume finds Gauguin's student population drafted to help install an earthquake-prevention system, while its successor depicts weather anomalies that threaten to weaken the synthetic substance used to construct the colony's buildings. Ongoing puzzles divulge the true nature of Gauguin's native animal population, a gradually increasing psychic link between the six lead characters, and indications of a major illegal poaching operation.

The *Planet Builders* novels may not interest adult readers — a result of deliberate emphasis, not bad writing. However, they're potentially of enormous signifi-

cance to SF publishing. It's well documented that Andre Norton's and Robert Heinlein's many juvenile SF and fantasy novels hooked generations of readers on speculative fiction, primarily through wide circulation in libraries. But since Norton's and Heinlein's books first appeared, young-adult publishing has tilted sharply, focusing more on bookstore paperbacks and less on library editions. Given proper marketing and development (and steady sales), the Planet Builders series is well written enough to serve the same role for the next generation of SF fans. Its publishers and readers alike would do well to keep that thought in mind.

THE BRISTLING WOOD

Katharine Kerr Foundation 0-385-23109-1 \$18.95

It's a safe bet that most readers of this column first encountered the word "dweomer" in connection with AD&D® game magic. (I can't tell you the original derivation; "dweomer" is obscure enough not to be in my American Heritage Dictionary.) But former DRAGON® Magazine contributing editor Katharine Kerr has used the word to define a very different magic system in what is otherwise a ruggedly authentic-sounding Celtic fantasy world. Gamers can't help but be intrigued by both aspects of her series, of which The Bristling Wood is the third volume.

In the lands of Deverry, dweomer is a synonym for magic. Therefore, the ancient herbman Nevyn is called a dweomerman rather than a wizard. But the term "dweomer" can be somewhat more personalized, for Nevyn's dweomer of light is distinct from the dark dweomer: a vague group of powers working subtly from afar to disrupt Deverry's well-being in order to promote its own mysterious interests. And dweomer is more tangible than one usually expects of raw magic; it is often not merely dweomer, but the dweomer that is directly manipulated during a spell and provides the means by which one might travel during astral projection.

The cornerstone of the Deverry novels is a complex web of reincarnations for which Nevyn is largely responsible but has vowed to unsnarl. As a result, Nevyn can't die until matters are set right, and only after four centuries does a resolution seem possible. Kerr, however, turns her narrative backward and forward in time to chronicle Nevyn's failures as well as his hoped-for triumph, thus providing rare insight into the long lifespans of magicworkers. Despite the chronological leaps, however, the story flows smoothly and without undue confusion. A table at the back of the book assists in keeping track of the changing identities.

But while Kerr's system of magic and metaphysics is clearly built on Eastern concepts, the culture in which it's practiced is rigorously Celtic, from the language to the prefeudal political system to the reclusive yet subtly influential elves. This combination of cultures is both distinctive and unsettling — while the premise is fascinating, the two world views simply don't mix well. Individually, each cultural element is strongly presented, but Kerr hasn't quite managed to reconcile one to the other.

One further caution: *The Bristling Wood* is not self-contained. Those who have not read the earlier *Daggerspell* and *Darkspell* (both available in paperback from Del Rey) will be at a significant disadvantage. Gamers interested in Kerr's theories of magic or in her thorough presentation of Celtic lore will need to balance their curiosity against the sheer volume of reading needed to assimilate the material.

SVAHA

Charles de Lint Ace 0-441-79098-4 \$3.50

The surprise about Svaha is not that it's wise, intricately crafted, and full of absorbing characters - that's standard in a Charles de Lint novel. The surprise is that Svaha takes place well outside de Lint's normal territory of contemporary fantasy. This fantasy blends high-tech industrial espionage, warring empires of transplanted Oriental yakuza, and a world in which mysterious Amerindian retreats dot a landscape devastated by nuclear destruction. Add elements of both Eastern and Western mysticism, and the result is a fast-moving, complex tale of honor and commitment in a society defined by deception and illusion.

De Lint provides varied perspectives on his milieu. Philip Yip and Fumiko Hirose are high-ranking members of opposing yakuza factions drawn into professional conflict and personal intimacy over a missing Amerindian microchip. Lisa Bone, now on the run from the yakuza in the wilderness between civilized Megaplexes, was the microchip's unknowing courier. Gahzee Animiki-Waewidum – Swift Speaks with Thunder — is the Indian agent sent to retrieve the microchip before it can be deciphered. And the Ragman - a wild card, computer sensei, and undercover capitalist – is out to wrest control of the Megaplexes from the yakuza empires.

For all of the frenetic pace its characters maintain as they chase the all-important microchip, Svaha is very much a novel of ritual and ceremony. De Lint, as usual, is very much at home with the lore of the American Indian, this time blending aspects of Hopi kachina tradition, Covote folklore, and the Old Northwest material he has used in previous novels. At the same time, he displays incisive, detailed command of the Oriental codes of bushido, and the complicated organizations favored by the vakuza. (Players in AD&D Oriental Adventures campaigns will find the novel an invaluable portrait of the latter despite the futuristic setting.)

The conflict that drives de Lint's adven-

FREE SHIPPING! FREE MINI-ADVENTURE WITH EVERY ORDER!

SBE Games



Toll-Free Order Line 1-800-225-9709

AD&D® Products
New Dungeon Master's Guide
\$18.00

New Player's Handbook \$20.00

Order New Monster Manuals NOW!

CALL for all your role-playing supplies.

GDW Products CALL for all your Traveler, Space 1889 needs

Steve Jackson Games
Car Wars
GURPS Books and Accessories

Avalon Hill Games Advanced Squad Leader Platoon

FASA BattleTech, RoboTech Star Trek

Limited Time Offer: Order more than 1 product and receive discounts for each additional product! If you don't see it here, CALL!

Ordering Information...

- Business Hours: 7AM-7PM Mon–Sat
- VISA and Mastercard accepted
- Free Shipping and Handling
- No Sales Tax Outside Wyoming
- \$3.00 fee for COD orders
- Send mail orders to:

SBE Games P.O. Box 249 Laramie, WY 82070

within Wyoming call 742-2045 AD&D® is a registered trademark of TSR, Inc. ture, though, is far simpler than one of cultural systems. Svaha is a chronicle of the quest for power and the consequences and responsibilities acquired along the way. If it's also a compelling postnuclear saga with all kinds of ideas for gamers engaged in related campaigns (SF and otherwise), then so much the better.

VULCAN'S GLORY

D. C. Fontana

Pocket 0-671-65667-8 \$3.95

When I heard the first three chapters of *Vulcan's Glory* read by the author at a 1988 summer SF convention, I had high expectations for the novel. After all, D. C. Fontana can be said, for the most part, to have invented Vulcan culture in her capacity as story editor for much of the original *Star Trek* television series. Then the review copy arrived, bringing with it the most unexpected surprise possible: The novel not only failed to meet expectations, it wasn't consistent with previously established Vulcan lore.

That's not a statement to be made lightly, especially since Fontana takes a narrow view of what is and isn't official *Star Trek* continuity: Other novels and comic books don't count. But the paradoxes at the core of *Vulcan's Glory* come straight from the old TV episodes — one of Fontana's included. Point: Vulcans govern themselves by

rationality and logic, not emotion, even in their mating traditions. David Gerrold's *The World of Star Trek* quotes a Fontana memo concerning her original version of "The Enterprise Incident," in which Spock appears to seduce a certain Romulan Commander: "Vulcans do not nuzzle, kiss, hug, or display any other form of *human affection?* According to Gerrold, Spock's most tender line in the original scene (not the scene that was eventually filmed despite Fontana's protests) was "I admire your mind."

But in Fontana's new novel, the mind of T'Pris is almost entirely irrelevant; Spock falls in love with her virtually at first sight. Spock's and T'Pris's relationship is one of pure emotion, not respect founded on shared intellect and love. And the quality of T'Pris's intellect is open to question, because she allows herself to be murdered in a decidedly illogical fashion.

Point: "Amok Time," from the original series, establishes that Vulcans are notoriously secretive regarding their mating and romantic habits. Only in the face of death does Spock confide to Kirk the reasons for his deteriorating health. Yet in *Vulcan's Glory*, Spock and T'Pris make no effort whatever to keep their increasingly intimate relationship private; it's a matter for gossip among Captain Christopher Pike's command crew, and Spock almost casually acknowledges its existence to brand-new

superior Pike after T'Pris's death.

These discrepancies are totally inexplicable — Fontana is capable of and has produced far better work. One clever point, on which the killer's identity turns, doesn't make up for these or for two further weaknesses: an entirely superfluous subplot about eloping alien teenagers, and the lack of emotional resolution to the encounter with T'Pring that begins the novel. (A brief mention of the U.S.S. *Enterprise's* complement as 203 persons is doubtful but open to debate.)

Vulcan's Glory should have been a milestone novel in the world of Star Trek. Instead, it's a misfire of epic proportions and a violation of the cardinal rule of all serial fiction, be it literary, cinematic, or role-playing oriented Once established, characters should always behave consistently with their heritages and origins. D. C. Fontana's novel is out of character both for her and for Spock, which is a great loss for both.

A SPELL OF DECEIT

Laurie Goodman

Del Rev 0-345-35596-2 \$3.50

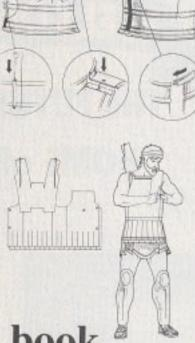
Somewhere in its evolution, A Spell of Deceit acquired a bad case of split personality. Despite being labeled as fantasy, Laurie Goodman's novel might be as easily (and perhaps more accurately) labeled science fiction. And though it's published for a general reading audience, the writing and characters are clearly and narrowly aimed at young adults. Yet, while the novel can't exactly be termed pleasant reading, it's a thoughtful and thought-provoking story with surprisingly useful insights for gamers whose adventuring parties are constantly falling apart.

The story is set in an unnamed locale (at a guess, a long-abandoned Earth colony planet) populated by two groups of humans: Homesteaders and Roamers. Homesteaders are people who live in and around agricultural communities and use pioneer-level technology. Roamers, meanwhile, lead gypsylike lives, know strange music and herb lore, and wield so-called magical-powers. The two races (using the term in its ethnic, not genetic, sense) have been bitter adversaries for several generations, with Homesteader folklore holding a Roamer's curse responsible for a consistent decline in the fertility of Homesteader lands and livestock.

Goodman's reluctant hero is Chris, a teenager whose familial connections to the curse's original victim, together with a gift from a dying Roamer woman, propel him toward a confrontation which is supposed to end-the curse's effects. But part and parcel of the quest is Arron, an unpredictable Roamer teen whose motives for accompanying Chris are uncertain: Arron is extremely difficult to trust. However, he is an invaluable ally and a guide capable of leading Chris and a third unexpected partner, runaway Katie Topkins, into danger and out of it again.







Looking for a definitive book about ancient weapons?

Look no further

Palladium Books Presents... The Compendium of Weapons, Armour, & Castles

The Compendium presents over 700 different types of ancient weapons, scores of armor, and dozens of castles complete with floor plans.

Best of all this data is adaptable to ALL game systems!

Every weapon, suit of armor, and custle is illustrated. Plus, additional art and data focuses on exotic weapons and other fascinating details, like the floor plans of real, existing castles, how to suit up in chain mail or plate armor, the rapid fire chinese cross bow, and much more.

This is not a boring text book, but a visual aid designed specifically for the role-playing gamer with his/her very special needs in mind.

Those of you who remember the small weapon book series may wonder if this is just a reprint of the previous books in one large edition. The answer is no. The Compendium will contain that data plus a lot more with mostly all new art by Kevin Long, Dirk Johnston, and Kevin Siembieda. If you thought you loved the old weapon books you ain't seen nothin' yet!

Highlights include . . .

- Approximately 700 different weapons from around the world.
- Over 40 types of armor throughout the ages.
- Dozens of castles and floor plans.
- Siege weapons and techniques.
- · Everything beautifully illustrated; 200+ pages.
- . \$19.95 plus \$2.00 for postage and handling.

Palladium Books® Dept. D 5926 Lonyo Detroit, MI 48210

Still Available!

The Palladium Book of Weapons and Assassins

This is one of the small 48 page weapon books still in print. It explores the assassin societies throughout history, such as the Ninja and Thug cult. It examines their methods, weapons, tools, poisons, and motivations.

Why did these secret societies come to exist? How deadly were they? What is myth and reality? Over 100 illustrations; 48 pages. \$5.95 plus \$1.00 for postage and handling. Adaptable to ALL game systems.

The Palladium Book of Weapons & Castles of the Orient

This is a companion book to Weapons & Assassins that focuses on Japan, China, and the rest of the Orient. It includes the famous and infamous weapons of the ninja and samurai like the kusarigama, jitte, war funs, and over 40 other weapons and 20 suits of armor. Plus castles and floor plans.

Adaptable to ALL game systems. \$5.95 plus \$1.00 for postage and handling.

Fantasy Role-Playing

The Palladium Role-Playing Game creates an exciting world of epic fantasy. Players can be any number of unique creatures such as the werewolflike wolfen or bearmen of the North, or the loathsome changeling who can assume the form of any humanoid creature. Additional player creatures include ogre, troll, goblin, hob-goblin, orc, dwarf, elf, human, and dozens of optional races.

Magic is unparalleled with the inclusion of the spell casting wizard, elemental aligned warlock, ward wielding diabolist, circle using summoner, psionically empowered mind mage, the metamorph druid, and others.

Combat is realistic and fast playing. The world intriguing. If you play any of our other games then you're already familiar with the game mechanics. This is the original RPG system that all other Palladium roleplaying games grew out of.

274 pages, \$19.95 plus \$2.00 for postage and handling.

Available at Hobby Stores and Comic Book Shops everywhere!

WELCOME to the FUTURE

THE FUTURE OF F.R.E.E. AMERICA

HOME of the F.R.E.E. LANCERS



The Chicago of ten years from now is a sprawling city-state that stretches from central Wisconsin to Detroit, along the Lake Michigan shoreline. This huge megalopolis, under the control of the Great Lakes Authority, is the subject of F.R.E.E. America.

In addition to a complete guide to the GLA, players get the stats for all kinds of state-of-the-art equipment, the lowdown on the most threatening rival organizations and political intrigues of the time, and several fast-action adventures.

Don't wait. Get your copy of F.R.E.E. America today!

Don't wait. Get your copy of F.R.E.E. America today!

TOP SECRET/S.I. and the TSR logo are trademarks owned by TSR, Inc.

e1989 TSR, Inc. All Rights Reserved.

As a coming-of-age tale, Goodman's novel is more plausible than most — which is part of its chief problem. Like real people, Chris and his companions must cope with the same issues over and over before resolving and growing past them. This lifelike repetitiveness tires readers quickly and draws out the final face-off beyond reason. (On the plus side, erring by presenting too much story is far preferable to rushing through complex emotional struggles too quickly.)

But A Spell of Deceit is uniquely valuable to gamers for showing how adventurers can cope with comrades of divergent alignments. It's not a precise blueprint, but the fact that Chris and Arron do manage to work together without getting each other killed bodes well for the futures of countless paladins and rangers who have to put up with neutral-devious thieves. There may not be much polish on Goodman's storytelling yet, but this is one novel where good intentions count far more than smooth execution.

THE MIRROR MAZE

James P. Hogan Bantam Spectra 0-553-27762-6 \$4.95

James Hogan's novels have gradually mutated away from hard science fiction and toward high-tech political intrigue, so that *The Mirror Maze* has more to attract TOP SECRET/S.I.TM game players than those

games with space-traveling campaigns. Hogan's plotting is easily as intricate as his new genre requires; administrators should have no trouble extracting bits and pieces of business from the adventure and transplanting them into game adventures. They may also have less trouble than you'd expect keeping their agents from reading ahead and anticipating their designs. However, as a substitute for SF extrapolation, Hogan injects a massive overdose of political ideology into the novel.

The spy plot, a multipronged affair involving a missing satellite programmer, stolen missiles, and a scientist of questionable loyalties, initially seems to hang on a spectacular network of coincidences. Most of these, however, are the result of necessary misdirection; Hogan's real focus is on a small group of characters, not the cast of thousands popular in this category. The one real credibility tester is Hogan's initial premise (involving the murder of the wrong near-identical sister), which is almost fatally confusing due to a sloppily written murder sequence. Hogan violates Writer's Rule #1: Omniscient narrators shouldn't lie to readers by misidentifying the murdered girl in authorial voice. But once the identity puzzle is resolved, the remaining elements line up in appropriate domino-toppling fashion when viewed from the novels end.

Hogan's near-future setting is just off-

kilter enough to be intriguing. As the year 2000 approaches, the U.S. government is mired in megabureaucracy so deeply that a third-party movement sweeps into office on a platform of simple yet drastic economic reform: Eliminate all limits on free enterprise. (Most law, it turns out, exists to limit free enterprise.) It's an engaging concept, and Hogan aptly works out his heroes and villains from the consequences. The idea stops being engaging, however, after the third long conversation in which a devoted Constitutionalist explains the party line to an uncertain outsider, and these long conversations persist throughout the novel. Hogan tries too hard to deliver a political statement and ends up boring potential allies and opponents alike.

But if *The Mirror Maze* has two serious flaws, it also has Hogan's strong plotting and a well-defined group of key players. Those virtues are enough to make it worth cautious investigation, but they won't be enough to rescue Hogan's career if he continues in this careless vein.

THOSE WHO HUNT THE NIGHT

Barbara Hambly Del Rey 0-345-34380-8 \$16.95

Any gamer who has ever encountered a properly played vampire knows how incredibly difficult they are to kill. So London's vampires are understandably worried when someone begins reducing



TELFORD MODELS

TSR'S D&D (R) Game and associated gaming miniatures and books all available from:

Telford Models
5 Bell Street
Wellington
Telford, Shropshire TF1 1LS
Telephone: 0952-244779 and
ask for Roger or Geoff

Valley Models Bridgenorth Ebenezer Place Railway Street Bridgenorth, Shropshire Telephone: 0746-765729 and ask for George or Robert

Toy & Model Shop
Village Trader Shopping Centre
Watergate Street
Whitchurch, Shropshire
SY13 1DW
Telephone: 0948-3323 and ask
for Toy & Model Shop

Wem Hobbies 72 High Street Wem, Shropshire SY4 5DR

Telephone: 0939-337223 and

ask for Bill

Modeltronics 27 Friar Street Worcester WR1 2NA

Telephone: 0905-29467 and

ask for Chris or Carl

CALL AND HAVE A CHAT. TELL US ABOUT YOUR HOBBY!!

D&D is a registered trademark owned by TSR, Inc.

their numbers with apparently murderous ease. But how can the nightbound undead track a killer who operates by day? And who besides another vampire could track the victims with such deadly efficiency?

The answers, in Barbara Hambly's latest novel, are both well concealed and eminently logical in hindsight. But while Hambly's heroes are chiefly concerned with unraveling the mystery, Hambly herself is nearly as interested in the biology and psychology of her vampire legions. As the puzzles unfold, we gradually learn the origins of vampires' powers of the mind, the extent of their uncanny strength, and the physical effects of silver and sunlight on their bodies. We discover how they cover their tracks in polite society and how those tracks may be followed. But despite the vampires' own fears, they remain a chilling and constant presence that is felt through the London fog and seen in shadows beyond the streetlamp's

James Asher, Oxford don and one-time gentleman spy, sees vampires more clearly than most. Recruited by the emigrant Spanish vampire Don Simon Ysidro, he must capture the vampire-slayer or lose his wife to Ysidro's powers. Moreover, he must persuade Ysidro's skeptical fellow vampires not to do away with him before he can solve the case. But the novel isn't a professionally detached sleuthing exercise; all involved eventually find themselves with unexpected roles in an insane experiment gone awry.

Hambly's vampires differ most from the AD&D game variety in alignment behavior — while *Monster Manual* vampires are chaotic evil, vampires in *Those Who Hunt the Night* are decidedly lawful and logically so. Yet, if Barbara Hambly's novel presents a sharply organized — even civilized — portrayal of vampiric life, it is still richly chilling and satisfyingly deadly in all the right places. Like the vampires themselves, it is a book that should not be ignored.

Recurring roles

The odds-and-ends pile is unusually impressive this time around, with at least one pleasant surprise: *The Maze in the Mirror*, (Tor, \$3.95) which caps Jack Chalker's G.O.D., Inc. series with a solid SF mystery, carries none of the negative baggage that's weighed down much of his recent work. As a series in which the parallel-universe framework gets more attention than the individual universes, these books also have better-than-average gaming potential. (A supplement for Steve Jackson Games' GURPS® game wouldn't be unreasonable, for instance.)

Michael Kurland's Perchance (Signet, \$3.50) is also a parallel-universe adventure, though a far lighter and weirder one involving a princess with amnesia, a former apprentice shoemaker, and villains who don't know the meaning of the word overkill. Kurland's plot is designed on a grand

scale, but the writing is cheerfully mildmannered and thoroughly pleasant. A series is apparently planned and definitely welcome.

The Warrior Lives (New American Library, \$17.95) promotes Joel Rosenberg's series about gamers exiled to a fantasy milieu to hardcover status. While the process of acclimating elves and slavers to Industrial Revolution technology (mostly firearms) remains as fascinating as ever, this newest entry is comparatively thin, as young Jason Cullinane inherits the lead role from his missing (but possibly not dead) father. It looks like a transitional book; Rosenberg still has loose ends to resolve involving faerie powers and the mysterious Professor Deighton.

Midori Snyder's new novel also starts a series, and while it's quite different from her earlier *Soulstring*, *New Moon* (Ace, \$3.95) is no less forceful. Elemental magic is the keystone of the sequence in which an undying fire queen has been orchestrating the murders of children with innate magical potential for centuries. The street culture of Oran is well detailed, and Snyder doesn't pull punches. City-building DMs should take note.

Two items merit notice on the strength of cover testimonials (more specifically, quotes from earlier reviews in this space). On The Seas Of Destiny (Ace \$3.50) finishes Ru Emerson's Nedao saga in excellent form. The trilogy also wins points for Martin Springett's striking and consistent artwork. And Patricia Kennealy's The Silver Branch (New American Library, \$18.95) makes a solid addition to her Keltiad saga, blending ancient fantasy elements with interstellar intrigue. Three more Keltic trilogies are anticipated, making for an ambitious project.

Finally, Oathbreakers (DAW, \$3.95) continues Mercedes Lackey's chronicle of swordswoman Tarma and sorceress Kethry with style and vigor, forging a connection with her Valdemar stories, offering rare glimpses of between-levels training, and providing the unique spectacle of heroines who really do retire! Lackey also provides a healthy section of ballads at the back of the book - while some read better than others in print, it's a safe bet that the recorded musical versions from Firebird Arts & Music will be worth hearing. (Firebird now markets material previously published by Off Centaur Publications, whose tapes were reviewed in this space some time ago. Inquiries should be directed to Firebird Arts & Music, P.O. Box 453, El Cerrito CA 94530.)

I.C.E. PRESENTS

A brand new series of ROLEMASTER[™] and FANTASY HERO[™] adventures set in a turbulent environment.....



Shadow World™ is Kulthea, a planet as organic as our own but much less settled and explored. Kulthea is plagued by powerful Flows of Essence, unseen auras that can greatly enhance or diminish a player's capacities. Into this maelstrom has come the Unlife, an enemy from beyond the dimensions-

Shadow World™ supplements are completely self-contained; they can be used alone, with other Shadow World products, or with any other major FRP system.

These 3 products are currently available:

 Shadow World™ Master Atlas, the cornerstone of the series. Shadow World is introduced in two 64 page tomes, packed (as only I.C.E., can pack 'em) with information on Kulthea and its inhabitants. Also included is a beautifully rendered 3'x4' map of Kulthea's western hemisphere, and a booklet of Fantasy Hero™ system notes and conversion notes for other major systems.

- Quellbourne, Land of the Silver Mist^{TV}
 is the first large scale supplement. Set
 on remote islands teeming with troublesome
 races, Quellbourne challenges the
 adventurous to battle or outwit the fearsome
 Destroyers of Galtoth.
- Journey to the Magic Isle¹¹, and you
 will not be disappointed. On this dark volcanic
 isle mages learn to summon and control
 powerful forces. To prove worthy, players
 must face a Great Lich, an undead spirit who
 lives for revenge.

Shadow World a new world of adventure!



Shadow World products are copyright and trademark Iron Crown Enterprises / P.O. Box 1605 / Charlottesville, VA 22902 / (800) 325-0479



2300 AD™ game

Science-fiction role-playing game Game Designers' Workshop \$20.00 Design: Marc W. Miller, Frank Chadwick, Timothy B. Brown, and Lester W. Smith Significant contributions: Loren Wiseman, Gary Thomas,

Joe Fugate, John Harshman, Matt Renner, Kevin Brown, Steve Venters, Bryan Gibson, Deb Zeigler, and William H. Keith, Jr. Cover illustration: A. C. Farley

Interior illustrations: D. J. Barr, Steve Venters, Liz Danforth, A. C. Farley, Bryan Gibson, Tom Peters, Tim Bradstreet, Rob Caswell, and Jeff Dee Art director: Barbie Pratt

Graphic design and production: Lauretta Oblinger, Dana Reischauer, James R. Kuntz, and Kelly Walsh

Components: 96-page Adventurer's Guide, 112-page Director's Guide, 32-page Play Aids booklet, fullcolor Near Star Map, one 10-sided die, and two 6-sided dice

As noted earlier, the 2300 AD game is a revision of the TRAVELLER: 2300 game (reviewed in DRAGON #131) The TRAVEL-LER: 2300 game suffered from being confused with GDW's TRAVELLER® game, which is hardly surprising as their names were very similar. In fact, the TRAVELLER and TRAVELLER: 2300 games had very little in common,

> and having markedly different future histories and technologies. By renaming the TRAVELLER: 2300 game, GDW removed the confusion and freed the 2300 AD game from the shadow of its elder cousin, the TRAVELLER game. Additionally, GDW took the

being based in different settings

opportunity to expand the game dramatically and enhance its visual aspects.

The first thing you notice is that the 2300 AD game weighs far more than its predecessor Okay, extra bulk and packing in the box cannot be taken as an improve-

ment in quality - but in this case, it is. The total page count in the booklets has risen greatly, leading GDW to replace the cardstock booklet covers of the TRAVEL-LER: 2300 game with flimsier paper covers in order to keep the price down. What would you rather have: two 48-page cardstock-cover booklets, or a 96-page booklet and a 112-page booklet?

The tremendous increase in the game's page count isn't just a case of bulking it out with unnecessary padding, either. The 2300 AD game delivers the goods and lives up to the state-of-the-art claims originally made for the TRAVELLER: 2300 game.

The changes: First off, the books have been reordered and treated to a greatly improved layout and presentation. By employing sidebars and additional graphics to good effect, GDW has made the 2300 AD game much more accessible. With the examples it gives on how the rules work in practice, it becomes a much more userfriendly product than its ancestor. All the items of equipment, weapons, armor, vehicles, etc., are illustrated, and the essays dealing with the political divisions on Earth are accompanied by maps in the sidebars. This new layout makes 2300 AD visually appealing and makes the background easier to digest. But an improved package alone doesn't really make for a revised game Here again, GDW has not skimped: It also took the opportunity to iron out the problems that existed in the TRAVELLER: 2300 game.

The 2300 AD game now has an experi-

ence system that lets players develop their characters over time. The system works well and gives steady increases in skills, allowing characters to hone their existing skills and learn new ones. Not being satisfied with adding an experience system, GDW has also added Renown, a measure of how well known a character is. Renown is earned by carrying out deeds and services that bring a character into the public eye. It affects how certain NPCs react to a character. For example, renowned mercenaries are more likely to be hired for the more dangerous but higher-paying jobs. Renown can actually be a handicap; if a character is trying to keep a low profile but her face has been appearing all over the tri-vid screens for the past few weeks, she has very little chance of going unrecognized.

The basic rule mechanics were left the same as before, with minor tweaking carried out to make them work better. Players can now design their own characters using a point system or can continue to use the original character-creation method, which combines random generation with player choice. The armor rules have been revised, the task system has been altered slightly, and wounding rules have been introduced for characters involved in space combat. (Now instant death is no longer a mandatory result for player characters aboard a starship which takes a crew hit.) Otherwise, it's still very much the same game that it was before.

Directing the game: Great improvements have been made in easing GMs into the roles of 2300 AD game Directors. The sections on designing and running adventures and how to connect adventures into campaigns are very useful. Details on the motivations of NPCs was one of the original game's strong points, and this has been enhanced by adding information on NPCs' appearances and personalities. The addition of tables to determine NPCs' appearances, ages, and skills means Directors can generate NPCs quickly and easily. Add expanded rules for creating and placing animals, worlds, star systems, and satellites, and you end up with a versatile game.

Background: But it's not just the expansion of these areas that has grabbed my imagination. It's the way the original background has been developed to make the universe of the year 2300 more than just a tale of conflicting Earth powers in space. The 2300 AD game boasts developed alien races and a war that might end only when humanity is exterminated.

Humanity has encountered six intelligent alien races since leaving Earth. The description and motivations of the alien races are well up to the high standards set by GDW in their TRAVELLER game. As contact with these aliens is still in its early stages, I'm not going to give the details away here, although I'll take a closer look at the Kafers later on.

Exploration from Earth is primarily contained to three distinct interstellar territories - the "arms" of exploration: the Chinese, the American, and the French. The arms stretch out from Sol into the vastness of the nearby stars. Each arm has its own problems and subsequent campaign adventures. The Chinese arm is racked by terrorism, and the American arm is plagued by smugglers and an inability to expand any further because of the limits of present starship technology. Currently, the French arm is in danger of being overrun by the Kafer hordes.

Evaluation: The 2300 AD game is a greatly welcomed development. With its new and improved presentation, revised and expanded rules and background, more dynamic feel, and extensive range of support products, the 2300 AD game can truly be called a state-of-the-art sciencefiction role-playing game. I recommend it highly to anyone looking for a game of hard science-fiction that pulls no punches and delivers the goods in a highly satisfying manner. In bringing out the 2300 AD game, GDW has come up trumps and made a good game into a great one. Hats off to the GDW staff for an excellent science-fiction game.

Colonial Atlas

2300 AD game supplement

\$10.00

Design: Loren K. Wiseman, J. Andrew Keith, Tom Peters, Lester W. Smith, Deb Zeigler, Gary Thomas, Bob Swarm, Marc W. Miller, Matt Renner, Mike Dane, Robert and Nancy Parker, Bill Connors, and Timothy B. Brown Development: Rob Caswell, Deb Zeigler, and Timothy B. Brown Cover illustration: Steve Venters Interior illustrations: A. C. Farley Components: 96-page perfect-bound book

The nations of Earth share 29 colony worlds between them, varying from the well-established world of Tirane at Alpha

This Month's Musical Question: What Happens When All Your Clones Die Playing

MORE SONGS ABOUT FOOD VATS?



This Month's Musical Answer: It Doesn't Matter. The Computer'll Make Some More.

Paranoia Product Checklist The Computer Says Buy 'Em All

Games and Supplements

- Paranoia Roleplaying Game Boxed Set
- □ Paranoia Roleplaying. Game Book
- ☐ DOA Sector Travelogue □ Paranola Excessory Pack and GM Screen
- □ Paranoia Form Pack

Adventures

- ☐ More Songs About Food Vats
- ☐ People's Glorious Revolutionary Adventure

- ☐ Don't Take Your Laser To Town
- ☐ Alpha Complexities
- ☐ The Computer Always Shoots Twice

Classics Still Available

- ☐ Acute Paranoia
- ☐ HIL Sector Blues Campaign Pack
- □ Vapors Don't Shoot Back
- ☐ Yellow Clearance Black Box Blues

West End Games products are available at these and other fine book and hobby stores

Campaign HQ

145 E. Little Creek Norfolk, VA 23505 804/583-9451

Gamesmanship 3333 Bristol St.

714/557-2447

The Game Castle

2514 East Chapman Ave. Fullerton, CA 92631 714/871-5800

Honesdale Hobby & Craft

604 Main Street Costa Mesa, CA 92626 Honesdale, PA 18431 717/253-2257

Darkly Humorous



RD3 Box 2345 Honesdele, PA 18431

Copyright - 1989 West End Comes. All Rights Reserved. Paranois is West End's name for its science funtosy releplaying gams, supplements, and adventures. TM applied for.

Centauri A, to the harsh conditions of Crater. The *Colonial Atlas* covers the Core world of Tirane, the 12 colonies of the French Arm, the 11 colonies of the Chinese Arm, plus the five worlds of the American Arm. The entries expand on the information in the 2300 AD rule books, making them into vibrant settings for adventures and exciting locations for the heroes of the future to exercise their survival skills.

Each of the colony worlds is examined in detail, covering stellar and planetary data, colonial history, resources, government, wildlife, and the organization of life in each colony. Adventure ideas for each world are either clearly stated or easily extrapolated from the background material. Each colony seems real; the colonists face believable dangers and economic and political problems in their day-to-day struggles to maintain human life on the worlds of the frontier. One area where this product could have been improved is in the provision of planetary and system maps. All you get are star maps of the three arms, which are useful but are only part of the story. As most adventures take place on the worlds of each system, maps showing the physical layout of each planet would have made a welcome addition and greatly enhanced an already impressive product.

Evaluation: The *Colonial Atlas* is a very worthwhile purchase to anyone interested in the 2300 AD game. It shows the great potential for adventures set in this period of Earth's future history, and it clearly shows the extent of each nation's colonial presence. This is a product that no fan of the 2300 AD game should be without. It's also very useful to players of other science-fiction games as a source of ideas and inspiration, particularly when it comes to presenting alien worlds very different from Earth.

The Kafer War

Over the years, GDW has had plenty of experience in designing detailed and interesting alien cultures. The TRAVELLER and MEGATRAVELLER games boast some of the most believable aliens ever conceived. GDW attained this high standard by focusing on the ways the various aliens think and interact with each other and with other alien races. GDW's aliens are more than just laser fodder; their motivations and histories are described in depth. The creator of the Kafer, William H. Keith, Jr., is familiar to TRAVELLER game players, as he and his brother J. Andrew Keith have played an integral part in shaping the TRAVELLER and MEGATRAVELLER game universe. Their credits are impressive, ranging from adventures and supplements to the highly useful Environment series of booklets (see the "Short and sweet" review in DRAGON issue #133). The two brothers have an excellent grasp of what makes for

appealing science-fiction adventures, so it comes as no surprise that the Kafers are highly credible and well-detailed aliens. Loathsome they may be, but they've got good reasons for developing in the directions they have.

The Kafer threat is a well-conceived campaign structure. Here again, vibrant and open-ended campaign themes are familiar to the GDW staff. The development of the TRAVELLER game's Imperium was well documented in the pages of The Journal Of The Travellers' Aid Society in the form of news reports, and this practice has continued in the pages of *Chal*lenge magazine [see the "Short and sweet" review in DRAGON issue #141). These news reports supplement TRAVELLER campaigns, and they give the flavor of a universe that has its own internal consistency and development. The most noteworthy news reports concerned the Fifth Frontier War, which saw the Imperium's Spinward Marches invaded by Zhodani, Vargr, and Sword Worlds fleets. The war acted as a backdrop to the actions of individual adventuring groups, impinging on the characters' lives as the enemy forces advanced deeper into Imperial territory. It gave rise to numerous adventures in which player characters could participate without having the war always dictate how those adventures would turn out. Individual GMs had a lot of leeway to use the war in whatever means they desired.

The theme of war has appeared in roleplaying games many times, but few companies use it as well as GDW. The Kafer War in the 2300 AD game draws on GDW's experience to good effect.

The Kafers

The Kafers are two-meter tall humanoids that have tough, horny carapaces protecting their heads and backs. Their mouths are full of mandibles, hooks, needles, siphons, chelae, and other disgusting tools for impaling, shredding, cutting, sucking, and devouring their food. Basically, they don't look very nice, and their personalities are repulsive to match.

Kafers are marked by a dual intelligence. When first encountered in combat, they act stupidly, even shooting each other in their confusion, but after a few minutes they become very clever, using every trick available to overcome their enemies. When coupled with unrelenting bravery in combat and a total disregard for human life, this produces an implacable antagonist that seems intent on destroying the human race - and the Kafers have the means to do so. An analogy for Kafers in fantasy games would be orcs, except that Kafers are far better developed in game terms than any group of orcs to date. Kafers are mean, brutal, and highly dangerous. They show no mercy and expect none from their enemies.

Because adventurers are fighting against

the greatest threat they are ever likely to encounter, Kafers make ideal foes. No question of moral qualms here: The Kafers are out to destroy us. Humanity's only chance for survival is to fight back and defeat the Kafers before they eradicate the human race.

The Kafers first appeared in the adventure *Kafer Dawn* and have since reappeared in the *Aurore Sourcebook, Mission Arcturus*, the *Kafer Sourcebook*, and *Invasion*. The war is heating up; lets check out how it started.

Kafer Dawn

2300 AD game adventure
GDW \$8.00
Design: William H. Keith, Jr.
Development: Frank Chadwick
Cover illustration: Steve Venters
Interior illustrations: Dan Panosian and
Steve Venters

Components: 48-page booklet

Kafer Dawn is set on the world of Aurore. Prior to the adventurers' arrival, the planet was invaded by the Kafers. Humanity's first encounter with the Kafers occurred at the French research station at Arcturus when a Kafer vessel arrived in the system in 2995. Attempts at communication by the research station's crew were unsuccessful, and the Kafer vessel left the system. In 2297, contact was lost with the station. In 2298, the Kafers hit Aurore, in the Eta Bootis system. Defeating the defending vessels, the Kafers landed and began to exterminate all humans they encountered. The Kafer ships were later destroyed, but their ground forces remain hidden in the great expanse of Aurore's wilderness. It was on Aurore that the Kafers were given their name by German mercenaries. "Kafer" means "bug," and it is also slang for "pretty girl."

Kafer Dawn takes a look at the world of Aurore, which is itself an intriguing setting. Aurore is a satellite of a gas giant, tidally locked so it doesn't rotate. One side of Aurore always faces the gas giant, resulting in very high temperatures; the, other side faces away, making this face very cold. Humans have settled the areas in between, where the extremes of climate are less severe. The world is occasionally wracked by fierce storms, and interference from the gas giant prevents radios from functioning. Microwave relays are used to keep the numerous settlements in contact with each other.

The animal and plant life of Aurore is not suitable for human consumption, and the soil does not support Earth plants. To overcome this, the settlers have imported dirt from Earth and mixed it with sterilized native soil. Now capable of supporting human existence, the precarious ecological balance of Aurore is in danger of being destroyed by the Kafers, who have introduced a biological threat to Aurore: the Kafer Rot. This fungus destroys Terran

crops and also affects humans. Given the vicious local wildlife and the constant menace of the Kafers, Aurore adds up to a very dangerous place to be.

Newly arrived adventurers are drawn into the front line of the struggle against the Kafers. Four adventures are provided, but many others suggest themselves throughout the book. The four adventures are generally good but suffer from a lack of adequate maps and staging tips. One adventure concerns the defense of a homestead from a Kafer attack, yet no map is provided (the GM being told to create one for the purpose). Encounter tables are mentioned more than once, but they seem to have been overlooked when the book went to the printers (although the last adventure does include its own encounter tables).

During the course of the adventures, the player characters find out more about the Kafers, and they are even enlisted to capture a Kafer alive in order that more can be discovered about this enigmatic race. The themes of the adventures are good, but they are really outlines which could have benefited from more development.

A nice touch is the inclusion of a training circular for the adventurers that describes the Kafers and their equipment. This warns the adventurers that Kafers are highly dangerous, but also tend to be stupid until combat commences. It

describes the employment of "cattle prods" by Kafer officers to jolt their troops prior to giving an order. The circular also gives nice descriptive names to the Kafers' rugged weaponry, such as "horse pistol," "thud gun," and "flashlight." Different Kafer vehicles are similarly described as "crawlers," "bugbuses," and "deathsleds." Most disturbing is the Kafers' use of the German word *Fleischwesen* to describe humans. It translates as "Meat Being."

Evaluation: *Kafer Dawn* is the weakest of the Kafer War products. All of the planetary information has been reprinted and expanded in the *Aurore Sourcebook*, and the background on the Kafers has been surpassed in the *Kafer Sourcebook*. *Kafer Dawn's* strengths lie in its adventures, which (once the required work has been carried out) serve as ideal introductions to the Kafer War. *Kafer Dawn* can also be used as an interim product, used prior to purchasing the more detailed *Aurore* and *Kafer Sourcebooks*.

Aurore Sourcebook -

2300 AD game supplement

\$10.00

Design: William II. Keith, Jr.
Development: Loren Wiseman and Frank
Chadwick

Cover illustration: Steve Venters Interior illustrations: Rob Caswell and Bryan Gibson Components: 96-page booklet, including eight pages of color plates

The planet of Aurore is given in-depth treatment here. This book takes a look at conditions on Aurore, presenting the world in great detail and containing plenty of adventure ideas as PCs battle the elements, the worlds animals and plants, and the Kafers. Some of the information is reprinted straight from *Kafer Dawn*, but the extra information provided more than makes up for this.

The sourcebook is very complete and adds descriptions of prominent NPCs, the military forces of the settlements, the mercenary groups active on Aurore (including their equipment), and encounter tables. The sourcebook shows that lots of thought went into its design. Of special mention are the eight pages of color plates showing soldiers from the military forces, and three Kafers in lurid color. The sourcebook does such an excellent job of describing Aurore that enterprising GMs can even have their adventurers arrive on Aurore prior to the Kafer invasion (possibly even being born there), so they can fight the war from its very beginnings.

The physical aspects of living on Aurore have not been skimped. The various geographical areas (from the hot pole to the cold pole) are examined in great but easily

AT YOUR LOCAL STOCKIST

The Model Shop 89 Woodbridge Road Guilford

The Model Shop 8 Fairfax Street Bristol

The Model Shop 79 Worthgate Street Gloucester

The Model Shop 11 Old Town Street Plymouth

Games Store 61 Linthorpe Road Middlesborough

Gamestore
6a Lowther Street
Carlisle
Cumbria

Warlords Games Shop 818 London Road Leigh on Sea Essex

The Guard Room 38 West Street Dunstable Becks LU6 1TA Esdevium 185 Victoria Road Aldershot, Hants

Leisure Games 91 Ballard Lane Finchley N3 1XY

Smash & Grab 91 West Gate Bradford BO1 2RD

Gamers in Exile 283 Pentonville Road London N1 9NP

Dragon & George 44 Candelriggs Glasgow

Spirit Games 98 Station Street Burton on Trent Staffordshire

Spirit Games Croyden Indoor Market Park Street Croyden, Surrey

Macs Models 168 Cannongate Royal Mile Edinburgh Caledonia Models 21 Highland Street Partick, Glasgow

Games Inc 9 Frankfurt Gate Plymouth

Encounter Games
7 High Street Arcade
Cardiff

Antics 16 St Withans Street Worcester

Total Fantasy Bucktons Yard Darlington

Total Fantasy Silvercourt Shopping Ctr. Silver Street Stockton

Games & Puzzles Sir Isaac's Walk Colchester Essex

Sentry Box West 3309 West Forth Avenue Vancouver B.C V6RIN6, Canada Virgin Games 94-96 Briggate Leeds

Virgin Games 98 Corporation Street Birmingham

Virgin Games 131 Princes Street Edinburgh

Virgin Games 100 Oxford Street London Wl

Virgin Games Sub Unit 4 Lewis Building Argyle Street Glasgow

Truro Micro Ltd Truro, Cornwall



ACS OPOLIS

32 WEST FEMMING St. , LETHAM , ANGUS,

DD8 27U.



MAKERS OF **ENDLESS GAMES** ACCESSORIES










Now over 300 Games and Extension Modules to choose from!

The Avalon Hill Game Company - Victory Games Inc., New York, NY

Available From



Available From OF LONDON



Available From GAMES CENTRE



Available From

FROM GOOD GAMES SHOPS EVERYWHERE









TRADE & OVERSEAS ENQUIRIES WELCOME

- PHONE FOR DETAILS OF GAMES IN DAMAGED BOXES OFFERED AT REDUCED PRICES
- PLEASE SEND S.A.E. FOR COMPLETE LIST OF GAMES
- IN CASE OF DIFFICULTY IN OBTAINING ANY GAME -WE CAN SUPPLY DIRECT
- UK POST & PACKING CHARGES £1.95 FOR ONE GAME
 - £3.00 FOR 2 GAMES





CHART HOUSE · STATION ROAD · EAST PRESTON LITTLEHAMPTON · WEST SUSSEX · BN16 3AG · UK TELEPHONE: RUSTINGTON (0903) 773170

(ALLOW UP TO 28 DAYS FOR DELIVERY)

accessible detail, with game rules for dealing with the environment and a discussion of the problems likely to be encountered by travelers in the remote parts of Aurore. This supplement provides some of the best examples ever of how nature can be used as an antagonist. Caution and experience are essential elements for survival.

Evaluation: The Aurore Sourcebook contains a wealth of detail and is stuffed full of adventure ideas. Aurore is a dangerous world in itself; with the Kafer presence it becomes doubly so. If the Kafers don't get you, the planet might. Great care and inspired design have gone into this product. Adventurers on Aurore should approach it in the same spirit. Use care, rely on your inspiration, and you'll survive. Act rashly, and you'll become just another statistic of the war. The Aurore Sourcebook is highly recommended as a fully fledged science-fiction setting and as a world of adventure.

Mission Arcturus -

2300 AD game adventure **GDW**

\$8.00

Design: William H. Keith, Jr. and Lester W.

Development: Frank Chadwick and Lester W. Smith

Cover illustration: Steve Venters Interior illustrations: Rob Caswell, Liz Danforth, and Tom Peters Components: 48-page booklet

Mission Arcturus continues the adventures of Kafer Dawn and the Aurore Sourcebook. The premise is that the adventurers are now experts in dealing with the Kafer menace. Their knowledge is therefore considered essential to the success of a mission to discover exactly what happened to the French research station in the Arcturus system. The adventure can also be used by characters who have no prior experience with Kafers, in which case they form part of the marine contingent that accompanies a group of NPC advisors. One way or another, the adventurers are sent to the research station. Once inside the station, the PCs must make their way through it and deal with the problems that await them.

The NPC elements are excellent; each

character is finely detailed. In the hands of an accomplished GM, the NPCs will come to life, with their various personalities leaving a distinctive stamp on the adventure. The descriptive passages are also very good, conveying the appearance of the Arcturus system and the research station in a highly convincing manner. In many ways, Mission Arcturus is a dungeon crawl, but one which succeeds admirably in its use of atmosphere and plot. The ending is particularly fine and very logical, though you'll have to play to find out what it is.

Evaluation: If you liked the movie Aliens, you'll love this adventure. It's dirty work, but someone has to do it. The adventure does an excellent job of combining action with the detective work required to figure out what has been happening here on the station since the Kafers hit it. The science-fiction elements shine, making this a very memorable adventure.

Kafer Sourcebook-

2300 AD game supplement **GDW**

\$10.00

Design: William H. Keith, Jr. Development: Loren K. Wiseman Ylii (alien race) design: Liz Danforth Cover illustration: Steve Venters Interior illustrations: Tim Bradstreet, Bryan Gibson, A. C. Farley, and Rob Caswell

Components: 104-page perfect-bound book, including eight pages of color

More Kafers than you'd ever care to meet are included in the Kafer Sourcebook. This book showcases William H. Keith's grasp of alien psychology and development. Here we get to see why the Kafers are the way they are. It's all very believable and even surpasses previous GDW releases dealing with aliens.

The sourcebook shows how Kafers developed as a species, revealing their home world, physiology, psychology, sociology, government, language, cultural history, technology, starships, and the extent of their sphere of space. With all this information, you could even play one as a player character - not that anyone in his right mind would want to play a dimwitted cockroach that suddenly turns into a supercharged death machine in combat, (Then again, I've seen player characters who fit that description, and they've been human.)

The background to the Kafer War is clearly described from the Kafer point of view. They've got very logical reasons for doing what they do. Humans may think that Kafers are bloodthirsty maniacs, but it all makes sense to the Kafers. I'd like to tell you more about the Kafers, but most of the information in the sourcebook is designed to be discovered slowly during play. For now, you'll have to accept that they are a well-detailed and carefully developed alien race. Part of the excitement in playing in the Kafer War will be the gradual disclosure of what makes the Kafers act in the ways they do. Information on the Ylii, an alien race that interacts with the Kafers, will also have to remain a mystery

The physical presentation is very high, with sidebars being used to good effect to break up the longer essays and provide marginal notes on various aspects of Kafer life. The color plates depict a double-page spread of a Kafer "bugbus" and "crawler," and a four-page fold-out showing the Kafer sphere of space, complete with a star list. The vehicle illustrations are ideal for slapping down on the table whenever the adventurers encounter such equipment in the field.

Evaluation: The *Kafer Sourcebook* is a perfect example of how to design a detailed and properly motivated alien race. It is a pleasure to read, apart from the bit on dietary habits (more from my squeamishness than anything else). There's enough information here to please even the most ardent Kafer hunter. Once again, GDW has proved itself to be the foremost designer of alien races.

Invasion

2300 AD game supplement **GDW**


\$8.00

Design: J. Andrew Keith Development: Lester W. Smith Cover illustration: Steve Venters Interior illustrations: A. C. Farley, Liz

Danforth, and Bryan Gibson Components: 72-page perfect-bound book

Invasion takes the up-to-now localized Kafer War and carries it further down the French Arm. The Kafer fleets are on the move, bringing widespread death and destruction to peaceful worlds. Invasion is a sourcepack for Directors interested in using the war as the background to an extensive campaign. It describes the Kafer War from the commencement of the invasions in 2301, showing the extent of the Kafer incursions into human space.

The idea behind the pack is to allow Directors to use the war to generate adventures for their player characters, including military actions against Kafer



ground forces and starships. Adventures in which the characters flee endangered systems, avoid Kafer attacks, and generally deal with the panic and anarchy which follows news of the approach of Kafer forces also play a big part in *Invasion*. Player characters can also join the crew of the starship *Avenger* as it sets out to gain vengeance on the Kafers for the death of the commander's wife and child.

Each world attacked by the Kafers is described, and the booklet gives information on the course of Kafer attacks in the system. A big plus here is the provision of system and world maps, which help greatly to set the scene and chart the actions taking place in a system. News reports are provided for each world, and game mechanics showing how fast the news travels are also detailed. Each world comes complete with a scenario for use with GDW's STAR CRUISER game of starship combat.

The positions of the human fleets at the start of the war and the invading Kafer space forces are detailed, and STAR CRUISER game statistics are given for the Kafer vessels involved in the invasion. Encounter tables detail the types of Kafer forces that space-borne adventurers are likely to encounter. An essay deals with how a space-orientated campaign can be run, and it looks into running blockades and privateer attacks on Kafer shipping. Ground actions receive similar treatment, with a discussion of how a guerilla war against the Kafers can be developed.

Invasion also details Kafer equipment, the information being drawn-from previous products. A timeline shows the extent of Kafer activity in and around the world of Aurore, which will be very useful for Directors running campaigns there. Invasion is not designed to let any one party of adventures win the war. The designer points out that this is highly unlikely anyway; all an adventuring group is likely to do is win a few minor victories over the Kafer forces. This doesn't mean that PCs are wasting their time, but that the Kafer threat is so huge that only a concerted effort by the nations of Earth can hope to defeat them. This is consistent with 2300 AD's overall flavor of hard science fiction. Just as no one would have expected the French Resistance movement to have defeated Nazi Germany on its own, no one can expect victory to come from the actions of a few characters. All they can do is hold out and do the best they can in their own local sphere of influence.

Evaluation: *Invasion* makes for an ideal continuation of the struggle against the Kafers. Within its pages, the war builds to epic proportions. Instead of just one world being under threat, the fate of all humanity is in question. When it comes to creating an exciting and believable universe, *Invasion* succeeds admirably. This is war on a grand scale, with victory going to the side that makes the best use of the resources available. *Invasion* is

highly recommended as a model of how to design epic struggles and as a brilliant background to a 2300 AD game campaign.

Ground Vehicle Guide—2300 AD game supplement

\$10.00

Design: Loren K. Wiseman

GDW

Additional design: Lester W. Smith and Frank Chadwick

Cover illustration: David Deitrick Interior illustrations: Karl Martin and Tim Bradstreet

Color plates: David Deitrick and A. C. Farley

Components: 64-page perfect-bound book, including eight pages of color plates

The Ground Vehicle Guide takes a look at a wide range of vehicles, from a hovercycle up to a huge railroad. Military vehicles receive the most attention, with new and existing designs being described in detail. Each vehicle entry is accompanied by a illustration which clearly shows its appearance. Campaigns set during the Kafer War will benefit from the information given on the new Kafer designs and on the military hardware arrayed against them. The eight color plates show cutaway views of four of the vehicles, exterior views of two American armored vehicles, and the unit insignias of eight units involved in the Kafer War. Any 2300 AD groups engaged in ground combat actions will find plenty to interest them among the vehicles described.

The 2300 AD game and its supplements and adventures are available from Game Designers' Workshop, PO. Box 1646, Bloomington IL 61702-1646.

Short and sweet -

The Cyclopedia Talislanta, by Stephan Michael Sechi. Bard Games, \$14.00. The Cyclopedia Talislanta is the fifth in the series of game releases dealing with the world of Talislanta [see "Role-playing" Reviews," in DRAGON issue #143]. The Cyclopedia Talislanta covers a wide range of topics and includes color maps of Talislanta. First off are brief descriptions of places of interest in Talislanta, followed by details of new monsters, animals, and plants. New-character types, drawn from Talislanta's myriad cultures, are presented for use as player characters, and new skills and abilities are described. Like all Talislanta products, this one boasts excellent interior illustrations; though only the cover is by P. D. Breeding-Black, the rest of the artwork is well up to standard.

GMs and players who already adventure in Talislanta or use it as a source of ideas will find plenty of interesting material within this books pages, as it adds more interesting detail and color to the setting. For newcomers, *The Chronicles of Talislanta* is a much better starting point. *The Cyclopedia Talislanta* and other

Talislanta products are available from Bard Games, P.O. Box 7729, Greenwich CT 06836


Gamer's Handbook of the Marvel Universe™, Volumes 1-3, by Scott Bennie, David E. Martin, and Chris Mortika. TSR, Inc., \$13.95 each. Listen up, all you Marvel aficionados, for a real treat. A few years ago, the Marvel Entertainment Group published the multivolume Official Handbook of the Marvel UniverseTM. Originally available in comic-book format, it was later reprinted as a series of perfect-bound books. Now, TSR, Inc. goes one further by turning out a similar product for the MARVEL SUPER HEROES® Advanced Set game. Three [now four] handbooks are currently available, and each one is exquisitely produced.

The heroes and villains are each described on a double-sided sheet. In the mighty Marvel tradition, full-color illustrations appear for each of the major characters. The sheets come drilled so that they can be placed in a three-ring or two-ring binder, making storage and removal of characters easier during gaming sessions. With Games Workshop Ltd. producing its new games in this format, and with TSR, Inc., planning to release the *Monstrous Compendiums* for the AD&D® 2nd Edition game in the same way, we could be looking at the future of how all gaming products will be presented.

If you, like me,-purchased the comicbook series so you could convert the characters into MARVEL SUPER HEROES stats, and you never got around to doing more than one or two characters, these handbooks are a godsend. Anyone who plays the MARVEL SUPER HEROES Advanced Set game can't afford to be without these, as they form the ultimate in sourcebooks. 'Nuff said!



The Six Basic Emotions




Surprise
Surprise has raised brows. The
eyes are open wide, and the jaw
drops, opening the mouth.

Disgust has a wrinkled nose and a raised upper lip. The lower lid is pushed up, and the brows are lowered.

Fear raises and draws together the brows. The eyes are open and tense, and lower lid is raised. The mouth is open, and the lips may be drawn back tightly.

Illustration 1



The harmony of color and emotion, from nose to toes

©1989 by Zoe Bell Hurst

Like role-playing games, miniature fantasy figures have great theatrical potential. Just one figure can stimulate the imagination into viewing it as a character, complete with its own life story. The best are sculptures of grace and dynamic action, creatures caught frozen in a moment of time. They are beautiful even as untouched metal. However, effective painting can bring the most mundane pose to life and give the figure a visual impact lacking in its unfinished state. Experience and skill are naturally important, but even a beginner can paint a good figure if he or she remains aware of two elements to which a viewer immediately responds: the emotional state and colors of a figure. Using these elements creatively helps to communicate your concept of the miniature's character.

The range of emotion

Emotional state consists of facial expressions and body language (the physical communication signals made by the body). These should not be considered separately when you are painting, as each affects the other. While the face should be the focal point on any figure, as it is the main source of emotion, do not forget the

Photograph A





Sadness Sadness has raised brows, lowered upper eyelids, a down-turned

Happiness Happiness has a smiling mouth and wrinkles around the eyes.

Anger In anger, the eyes have a penetrating stare and the lids are tensed. Sometimes the brows are lowered and drawn together. The lips are pressed or opened and pushed forward.

stance in your design. Body language is the punctuation of the message sent by the face. Generally, the less relaxed the fig ure's pose, the more it appears alert and involved in a situation, supporting the moods intensity.

In photograph A, the second of four figures is an Oriental man simply standing, yet he has an air of alert watchfulness conveyed by his facial expression and physical signals. His arms are crossed, a gesture often used in tense situations as a psychological barrier to other people. His eyebrows are knitted; if he was relaxed, they would be at their normal position. The final touch is the moustache, because it emphasizes his lack of a smile. The relationship of these three details creates a subtle emotional state.

A good figure has a well-sculpted face that indicates a general emotion. Most psychologists accept six basic emotions: happiness, sadness, anger, disgust, surprise, and fear (see Illustration 1 for more details). Our communication skills have developed an amazing range of shaded meanings from these primal states. Miniatures that do not portray an obvious feeling can be given any one of several emotions - bewilderment, concentration,

smugness, contemplation, boredom, etc. causing the figure to have an impact that was not there in its unpainted state. The goblins in photograph B show (from left to right): suspicion, anxiety, rage, and defiance, all variations of anger or fear. Although their facial features are interchangeable, their expressions make them completely distinct characters.

For an expression to work, the face itself should look alive. The secret is to control the facial shadows, which define and shape the features while unifying the entire face. They also support the action of the eve and lower facial muscles which are the source of the emotion. The shadows that mold the face are those under the cheekbones and nose, those above and below the eyes, and those along the hairline, the sides of the face, and below the jaw line, including any wrinkles.

Highlights are also important in shaping the face, and they must work in harmony with the shadows. A highlight is an area where light strikes the figure, creating a dominant visual point. Areas that are in shadow recede from one's vision. Every highlight has an attending shadow. The important facial highlights are the cheeks, the forehead, the chin, the ridge of the

nose, and the lips (see Illustration 2 for more detail on the placement of shadows and highlights). If this part of figure painting seems frustrating, remember that it is virtually impossible to get all the complex shading of a face onto a 25mm sculpture. Only the dominant shadows and highlights need to be captured.

The technique of wet blending allows for a smooth gradation of shading on the figure. In wet blending, both the highlights and the shadows are painted on at the same time and blended together where they meet, forming a new color in this common area. Control is necessary in order not to lose the original hues, and this technique is difficult to use on figures which require delicate shading. In such cases, be frugal with the amount of paint on your brush. It is easier to add paint to correct an error than to remove some when there is too much.

In photograph C, the face of the female elf at the left has been wet blended to achieve a bloodless complexion; the colors used are ivory and dark brown. The shadow of the cheek is taupe, darkening to brown on the neck. The cheek and jaw line remain ivory and define the shape of the face. If you wish to have some color or

Photograph B





Shadows

- 1. Cheekbones
- 2. Under the nose
- 3. Underbrow, under the eve, and along the nose
- 4. Hairline, the sides of the face, and the temples
- 5. Under the lower lip
- 6. Jawline

Highlights

- A. Cheeks
- B. Forehead
- C. Chin and iaw
- D. Ridge of the nose
- E. Lips, especially the lower lip

Illustration 2

suggest the use of cosmetics, add pink to the cheeks and lips.

In creating the emotion of the face, the eves should be the center of attention. The eyes are powerful tools of communication. Our daily social interaction is a constant dance of exchanged glances with other people; but even with strangers, our attention returns to the eyes. (Generally, the more intimate the relationship, the longer the glances which are allowed.)

To make the eyes draw attention, focus them on a point in space. Otherwise, they look dead. Paint the pupils slightly off center toward each other, though not enough to look cross-eyed. Don't worry about painting in an iris; only large figures have enough area for a complex eye. Brown and black are the usual colors for pupils; I sometimes use blue or green to suggest the eye hue.

Aside from indicating direction of the gaze, pupils also play an important part in

signaling emotions. Studies have shown that the size of the pupils changes due to emotion as well as light. The pupil enlarges when a person sees something attractive, such as someone they like, or shocking, such as a traffic accident. Pupils can get so large they almost engulf the iris, and this effect can be created on a figure.

The female ranger on the right in photograph C has large facial features and a pose of intended action. To balance the features and intensify her body language, her large pupils are painted to look in the direction opposite to the way her body leans. This makes the ranger's mood look like one of surprise, as if a monster has suddenly appeared between the trees 10 yards away.

Most figures do not have room to show the whites of their eyes. If you want to indicate them, allow a little flesh color between the pupils and the lids in the corners of the eyes. On dark-skinned

figures or animals, use ivory. Always be careful when painting with white; if you use too much, the eyes will look unnaturally large.

The eyelids, eyebrows, and lower face are the true controls of the facial expression. Their shapes and placement in relation to each other determine the emotion and its intensity. People, for various social reasons, often try to conceal their true feelings. The greater the loss of control over the activity of the face, the stronger the mood.

Eyelids, eyebrows, and under-brow shadows are the accents for the expression of the eyes. Generally, lids that are at a normal position indicate a relaxed state. Lids that are open express an interested reaction as from surprise, fear, or shock. Lids that are narrow show withdrawal, such as boredom, weariness, distaste, etc. The eyebrows usually echo the lines of the lids, particularly the upper lid. Since the brows are one of the most noticeable features on a miniature's face, they help to ensure the visibility of the eves' emotion. The under-brow shadow outlines the upper lid's shape and direction. A shadow can be painted under the lower lid as well, but it needs to be carefully dissipated. A narrow line around the eyes can be used to suggest eyeliner. Wrinkles related to the expression can appear between the brows, in the corners of or under the eyes, and on the forehead.

The expression of the lower face ranges from complete rest to an open-mouthed grimace in which the teeth are bared. The lips, mouth, teeth, and cheek indentations around the mouth up to the nose are the facial accents here. There may be lesser wrinkles around the main indentation, in the cheeks, chin, and down into the neck.

The line of the lips often mimics that of the brows and lids. If a figure is surprised, for example, the lids will be wide and the eyebrows up. The mouth will be open and the lips will have the same curve as the upper lid. In sadness, the corners of all three features will point down.

The mouth, teeth, and cheek indentations are the indicators for the intensity of the emotion. The grimace is believed to have developed from the snarl, an ancient threat display. The amount of teeth displayed shows the level of anger or fear. Usually, the upper teeth are exposed first. The lower teeth are added as the emotion increases.

Smiling is a gesture unique to humans, with the possible exception of some of the other primates. Exactly how or why this signal developed is not agreed upon, although some researchers think it originally came from an open-mouthed display of acceptance of another's behavior. At any rate, it's powerful range cannot be denied, for a smile can intimate anything from true joy to contempt to poorly concealed fear. The actual line of the lips and the eye accents help determine a smile's meaning. Whenever the neck shows on a

Photograph C

ESDEVIUM GAMES LOW COST MAIL-ORDER SPECIALISTS —

Science Fiction

Star Wars RPG (WEG) £10.95 star Wars APG (WEG) £10.95 Star Wars Sourcebook £10.95 Star Wars Campaign £5.95 Tatooine Manhunt £5.50 Battle for the Golden Sun £7.50 Strikeforce: Shantipole £6.95 Assault on Hoth £19.95 Lightsabre Duelling Pack £7.50 Starfall £7.50 Starrall Er. 50
Star Warriors Boardgame £14.95
Paranoia 2nd Edition R Hardback £13.95, Soft
Cover £8.95, Boxed £11.95, Screen £3.95, 1st

Edn Paranoia HB £4.95 Acute Paranoia £7.95 Acute Paranoia 17.99
Paranoia Excessory Pack £7.95
Double Paranoia (BB Blues Vapours) £6.95
Send in the Clones. Orchusters £4.95 ea.
Clones in Space £5.95
HIL Sector Blues £6.95
Vapours Don't Shoot Back £4.25
Alba Carea Alpha Complexities £6.95

The Computer Always Shoots Twice £6.95 Don't Take Your Laser to Town £6.50 Dr. Who RPG (FASA) £12.95 Lords of Destiny, lytean Menace £5.50 ea. Legions of Death £6.50 City of Gold £6.50 Warriors Code £6.50

The Daleks £8.50
The Cybermen £8.50
Countdown, The Hartlewick Horror £5.50 ea.

The Master £4.95 Other Suns (FGU) R £14.95 Alderson Yards £5.95 Alderson Yards £5.95
2300 AD (GDW) R £13.95
Beanstalk £5.50
Energy Curves £5.50
Kafer Dawn £5.50
Mission Arcturus £5.50
Invasion £5.95 Bayern £5.95 Aurore £6.50 Ships of the French Arm £6.50 Kafer Sourcebook £6.50 Nyotekundu Sourcebook £6.50 Colonial Atlas £6.50

SF-Traveller R, S (GDW)

2300 Vehicle Guide £5.95 2300 Equipment Guide £5.95 Star Cruiser Combat Game £12.95

Highguard, Mercenary. Scouts £4,45 ea. Robots £4.45 Supplements 2, £4.45 Alien Module 1: Aslan. 3: Vargr. 4: Zhodani. 5: Droyne, 6: Solomani. 7: Hivers. 8: Darrians £5.50 Spinward Campaign £4.95 Alien Realms £4.95
Pilots Guide to Dresitthar, Undersea, Mountain
Environments £4.25 ea., Desert Environment Grand Survey (DGP) £4.95 Grand Census (DGP)

enarios
Adventures 2.4.6.10.11.12.53.50 ea.
Double Adventures 1.2.3.6.53.50 ea.
Traveller Adventure 57.95
Disappearance at Aramat 53.95
Tarsus (Module 1) 57.95
Module 2: Belistrike 57.95
Wanted: Adventurers, Startown Liberty, Lee's
Guide 1, Ascent to Anekthor 54.25 ea.
Puneraiders Proesslar (Most 51.95 ea.

Duneraiders, Drenslaar Quest £4.95 ea.
egatraveller £17.95
Individual books £6.50 ea. — Players' Manual, Referee's Manual, Imperial Encyclopaedia The Early Adventures (DGP) £4.95 Rebellion Sourcebook £6.50 Referee's Companion £6.50 Starship Operators Manual (DPG) £5.95 101 Vehicles (DGP) £5.95

SF-Space Opera R (FGU)

Ground & Air Equipment £4.95
Star Sector Allases 1, 2, 3, 5, 11, 12 £4.50 ea.
Martigan Belt £3.95 Casino Galactica, Incedus III £3.95 ea. Seldon's Starcraft Compendium I, II & III £4.95 ea. Vault of the Nier Queyon £4.45 Rowsion 2 £3.95 Fasolt in Peril £2.95 Operation Peregrine £4.95 Agents of Rebellion £4.95 Space Marines £6.95

Special Offer

New Arrival

Role Playing Rules R

Plays Solo

В Boardgame М Miniature Rules

Runequest III R

Starter Book £7.95

Advanced RQ £9.95 RQ Monsters Book (GW) £9.95 Deluxe Edition (AH) £31.95 Monster Coliseum £12.50 Vikings £16.95 Apple Lane £8.50 Troll Realms (AH) £8.50 Runequest Cities (AH) £8.50 Gloranthan Bestiary £7.50 Griffin Island (GW) £9.95 Land of Ninja Bxd (AH) £12.50, Book (GW) £9.95 Gods of Glorantha (AW) £14.95 Glorantha Genertala £17.50 Gloranna Generiala 1.17.50°

Snake Pipe Hollow (AH) £7.95

Human/Non-Human Adventurer Pads £9.95 ea.

RQII Scenario — Snow Queen (Solo) £5.95

Scorpion Wall (Solo) £6.95

Middle Earth Play Aids Guide/Map £5.50, Map £3.25 Isengard. Rangers of the North. Moria I £7.50 ea. Lorien £7 50 Riders of Rohan £7.50 Sealords of Gondor £7.50 Ents of Fangorn £7.50
Havens of Gondor £7.50
Lost Realms of Cardolan £7.50 Creatures of Middle Farth \$5.75 Dunland & Southern Misty Mountains £7.50 Minas Tirith Hardback £10.95

Shadow in the South £7.50 Far Harad £7.50

Mirkwood £8.95

Other Role-Playing Games En Garde (SFC) £8.35 Elfquest (Ch) £13.95 Sea Elves £4.95, Elf War £4.95 Eternal Champion RPG Hawkmoon (Ch) £14.95 Stormbringer (Ch) £14.95 Stealer of Souls £5.50 The Black Sword £5.95 Shattered Isle C5 95 White Wolf £5.95
Fantasy Hero (HG) £8.50 Hero Bestiary, Magic Items £4.50 ea. Spellbook £6.95 Flashing Blades (FGU) £9.95

Flashing Blades (FGU) £9.95
Parisian Adventures £4.95
Cardinal's Peril £4.95
An Ambassador's Tales £4.95
High Seas £4.95
Freedom Fighters RPG (FGU) Bxd £16.95
Fringeworthy (TriTac) £8.95
Invasion US. Rogue 417 £4.50 ea.
FTL 2448 (TriTac) £13.95
Sangwar 2448 £3.95
Star Charts £3.95
Star Charts £3.95 Star Charts £3.95 Gamma World (TSR) £13.95, GW6 Alpha Factor, GW7 Beta Principle, GW8 Gamma Base, GW9 Delta Fragment £6.50 ea., GW10 Epsilon

Cyborgs £4.95
Old Ref's Screen, Modules 1-4 £2.95 ea.
Gangbusters (TSR), Modules 1-5 £2.95 ea.

Gangbusters (TSR), Modules 1-5 22.95 e Gangster (FGU) £7.50 Ghostbusters RPG (WEG) £12.50 Ghost Toasties £5.95 Hot Rods £5.95, Scared Stiffs £5.95 Golden Heroes (GW) £8.95 Legacy of Eagles £3.95 GURPS Basic 3rd Edn £13.95 Ref Screen £3.95 Character Sheets £3.95 Man to Man Combat £6.95 Orr. Slaver £4.50

Orc Slayer £4.50 Fantasy GURPS £6.95 Harkwood £4.95 Conan at Thunder River £4.95 Autoduel GURPS £6.95 Duel Circuit (a l'outrance) £5.50

GURPS Horror £6.95
Zombie Town £4.95
GURPS Horseclans £6.95 GURPS Bestiary £7.95 GURPS Hi-Tech £8.95 GURPS Humanx £6.95

GURPS Space £8.95 Space Atlas I, II £4.45 ea. Unnight £4.95 Space GMs Pack £3.95 GURPS Japan £8.95 GURPS Supers £

GURPS Swashbucklers £7.95 Battle Maps £4.50

Detective Games

221B Baker St. (HPG) £10.90 Extra Case Sets 1.2.3 £3.95 ea. Sherlock Holmes — Consulting Detective £17.95
Mansion Murders £9.95 Queens Park Affair £9.95 Adventures By Gaslight £9.95 Crimebusters Vols 1-3 £5.25 ea. Ellery Queen's Mystery Magazine Game (May) Nick Velvet Casebook S £4.45 Gumshoe (SP) £21.95 Gumshoe (SP) 121.95
Sleuth (AH) 66.95
Jack the Ripper £14.95
Jamie Swize Detective Games
Coffee House Murder. Murder in Paradise.
Where There's a Will. Who Killed Lowell
Weenaman £12.95 ea. Orient Express £19.95 Inheritance (Party Zone) (TSR) £9.95 Spy Ring (Party Zone) (TSR) £9.95

Role Playing Aids

Lionheart (CoI) £13.95 Monster File No. 1 (DT) £4.50 Murphy's Rules (SJG) £3.50 Adventurers Handbook (Ch) £9.95 The Arcanum (Bard) £10.95 The Compleat Adventurer (Bard) £5.95
The Compleat Alchemist (Bard) £5.95
The Compleat Spellcaster (Bard) £5.95
The Lexicon (Bard) £9.95 The Bestiary (Bard) £9.95
Talislantan Chronicles (Bard) £7.50
Talislantan Handbook (Bard) £5.95 Naturalists' Guide to Talislanta £8.95 Sorcerer's Guide to Talislanta £8.95 Cyclopaedia Talislanta £9.95 Cyclopaedia I alisanta £9.95
Central Casting (TF) £8.95
Duel (TOME) £7.50
Dungeon Floorplans £4.95
Dungeon Caverns. Rooms £4.95 ea.
Dungeon Lairs £4.95
Halls of Horror £4.95 Nightmare in Blackmarsh £3.95 Endless Floorplans Sets 3-8 £2.50 ea. Grimtooth's Traps 1. 2 £3.95 Grimtooth's Fore £3.95 Treasure Vault Book (Blade) £4.95



City Book I £6.95, II,III £9.95 ea. City of Carse £5.95
Dragon Tree Spellbook (DT) £5.50
Book of Artifacts (DT) £5.50

Book of Plots (DT) £5.50

Book of Plots (DT) £5.50
Desert Plots (DT) £5.50
Delian Book of the Dead (DT) £7.50
Beyond the Sacred Table (DT) £7.50
Lost World Combat Books 4.7.9-13 (Nova) £1.99 ea.
Lost World Combat Books (US versions) Locust
Mech, Rifle Mech, Nirja, Samurai, etc. £4.95 ea.
Dwarves, Dark Folk, Wizards, Eives, Fantastic
Treasure I & II, Dragons, Giants £5.95 ea.
Monsters of Myth and Legend I £5.95
Castle, Fortlineation Plans (FGU) £4.95 ea.
Homes and Hovels (FGU) £4.95
Eirope and Colley (FGU) £4.95
Eirope and Colley £6.05 Casue, Folimication Fraits (FGU) 24.95 Bireme and Galley (FGU) 210.95
Bireme and Galley (FGU) 210.95
Cards of Power 24.95. Chilling Chambers, Alluring
Alcoves, Fantastic Furnishings 23.95 ea.
Hero Flextiles Sets 1-5 £1.95 ea.
Booty & the Beasts £6.95
Palladium Books of Weapons & Armor, Weapons
& Castles, Weapons & Assassins, Weapons of the
Orient, Contemporary Weapons £3.75 ea.
Ninjas & Superspies (Fd) £9.95
Folieplaying Mastery (N×.) £4.95
Siege and Fortress (Ragh) £3.50
Spelicasters [Bible (TriTac) £5.95
Town of Baldemar (N×.) £8.50
Tricks of the Trade (TF) £6.95
Tulan of the Isles (Ch) £6.95
All the World's Monsters (Ch) £7.50
Monster Squash £1.75 Monster Squash £1.75
The Armoury 1 £9.95
Game Plan Pads: Character Pad, 5mm Hex 10mm Hex, 25m Hex, Mapping Sheets (CHG) Golden Age of Champions (FB) £7.95 Worldshaker — Creature Creation £4.95 Hole Delivers Catalogue (TF) £6.95

2nd Delvers Catalogue (TF) £6.95

Historical Board Wargames

WW II — Aerial Air Force (AH) £22.95 Dauntless (AH) £18.95
Battle over Britain (SPI) £24.95
B17—Queen of the Skies (AH) S £18.95 Luftwaffe (AH) £18.95 RAF (WEG) £13.95

WWII -- North Africa Afrika Korps (AH) £14.95 DAK (SimCan) £14.95 Sth Army (Att) £9.95
Eighth Army: Opern Crusader (GDW) £9.95
Field Marshal Rommel (Jedko) £16.95
Gazala 1942 (PWG) £13.95 Kasserine (3W) £13.50 Panzer Armee Afrika (AH) £18.95 Rommel at Bay (3W) £22.95 Rommel in the Desert (Col) £22.95 Rommel in North Africa (WEG) £11.95 Rommel's War (QD) £18.95

WWII — Eastern Front Armour at Kursk (TF) £4.45

Barbarossa (SPI) £19.95
Battle for the Factories £24.95
Black Sea. Black Death (PWG) £14.95
Dark Crusade (WWW) £12.95 Drive on Stalingrad (SPI) £19.95 Duel of Kharkov £17.95



Eastern Front Solitaire (Ome) Great Patriotic War (GDW) £17.95 Kanev (PWG) £10.95 Kirovgrad (WWW) £14.95 Kirovgrad (WWW) £14.95
The Last Victory (CoA) £23.95
Lebensraum (SimCan) £14.95
Moscow. 1941 (TSR) £15.95
Ostkreig (SweG) £4.95
Panzerblitz (AH) £22.95
Panzerblitz (AH) £22.95
Panzergruppe Guderian (AH) £16.95
Russian Campaign (AH) £13.95
Russian Front £22.95 Tank Leader (East Front) (WEG) £15.95
To the Wolf's Lair (PWG) £15.95

Magazines

Adventurer (MLP) £1.30
Battleplan £2.95
Fantasy Chronicles £1.10
Sleuth Times £1.55
Nexus £1.60 Nexus 1.1.00
The Space Gamer (SJG) £2.95
The Fantasy Gamer (SJG) £2.95
The Dragon £3.00, 12.9 on £1.30 ⊗
Best of Dragon £4.00 ⊗
Art of Dragon £10.95 ⊗
Dungeon £3.25 ⊗ Forgotten Realms Calendar £5.95 Games & Gaming £2.20 Snarfquest £6.95 Snarfquest £6.95 Imagine £1.25 White Dwarf £1.80 Best of White Dwarf Scenarios III £2.50 Citadel Journal 2 £2.50 Citadel Catalogue 1 £2.30 Battletechnology (PRP) £3.20 Breakout £2.70 Counterattack (PRP) £6.00 Different Worlds £2.60 Games Months £1.35 Games Monthly £1.35 Games Review £1.05
Games International £1.20 G.M. £1.40 G.M. £1.40 Grenadier (PRP) £3.05 Traveller's Journal £1.95 Traveller's Digest £2.55, 11 + £3 Challenge (GDW) £2.30 Best of TJ 1-4 £3.95 ea. Heroes (AH) £2.75 General (AH) £3.50 Miniature Wargames £1.25 Wargames Illustrated £1.30 Adventurer's Club (Hero) £1.95
The Beholder 60p
IDWGBI . . . The Box 70p lmazine 80n Pavic Tales £1.05 J. Senseless Carn Soc **55p** S.E.W.A.R.S. Games Gazette **80p**

ESDEVIUM GAMES (D5)

185 Victoria Road **ALDERSHOT Hants GU11 1JU** Tel: Aldershot 311443 or (evenings) Farnham 722269

These are just some of our games. Our catalogue contains details of virtually all games available in the U.K. Send 20p in stamps & 22p s.a.e. (overseas 4 i.r.c.) for a copy (or free with orders over £6.00)

MAIL ORDER CHARGES: UK/BFPO/Under £14 - Add 60p. £14 and over -- post free
Eire & Overseas Surface Mail - Add 30% (Minimum £1.20). Europe Air Mail - Add 40% (minimum £1.40).
Air mail elsewhere - add 55% minimum £1.80) except AH, HPG, MB & HT. games - add 100%

Payment in Sterling please Overse International Giro/Access/Visa/Mastercard/Eurocard Overseas payment by Bank Draft/UK Bank Cheques/



You may phone orders and pay by ACCESS/VISA



NO POSTAGE ON MANY GAMES FOR REGULAR CUSTOMERS

figure, remember to carry the tension of the lower facial muscles down through it.

These hints about facial expression and body language apply to monsters and natural animals, too. Monsters are usually an amalgam of human intelligence or motivations and a natural entity or force. They come equipped with the human range of emotions and expressions. Animals, on the other hand, are limited by their faces, which cannot express subtle meanings. Their emotional state depends heavily upon their body language. No matter what the subject, a figure often does not have room for all the physical features of emotion that its face can capture. If you capture the most noticeable features of an emotion, it will establish the miniature's mood and help support the concept of the character.

The spectrum of color

Next to touch, our dominant sense is vision. Humans enjoy one of the widest ranges of color sense in the animal kingdom. The human eye can detect thousands of shades, and it is for this reason color is such a powerful and pervasive force in our society. In figure painting, color can make statements in many ways about the character. The color combinations you use should enhance its personality and contribute to the miniature as a work of art.

One aspect of color that can be exploited

is its associative and symbolic qualities. Our western culture has many color associations, such as black for evil, white for purity, yellow for cowardice, etc., that have become hackneyed from overuse, For a distinctive figure, avoid these trite associations or use such color in a limited way, as a shade or in a small area.

For instance, rangers are usually pictured in green because of their relationship with the outdoors. The female ranger in photograph C, however, has an outfit of brown. Although the only green is a teal on the scabbard, she is still dressed in natural colors which indicate her profession and blend in with her surroundings.

Another figure I am working on is a wizard who rides a skeletal dragon. I have reasoned that anyone with a mount like that must be very evil, so I have painted his robe black — but a charcoal-gray black with dull blue accessories that emphasize the gray tones. He also wears a bright red cap. Besides the association with blood, the cap is striking and pulls the viewer's attention to the face, helping the expression to dominate the somber costume.

The largest amount of area to paint on a human figure is the clothing. This is also your chance to make a statement about the character's wealth, status, occupation, and personality through the use of color, A good rule of thumb is: The more wealth or power a figure possesses, the more elabo-

rate and stylish its clothing. This translates into good color detail and coordination. You should limit your palette to four or five colors, including metals. If you have more, the figure's colors will compete with each other for attention, and the viewer cannot concentrate on any one area. If you want variation in the costume, use a shade of one of the main colors.


Clothes designed for work are fairly somber. The brighter color schemes suggest a character who is either on holiday or who needs to make a visual impression (people respond more favorably to those who are well dressed). Almost all 19th-and 20th-century figures need coordinated outfits as a reflection of the modern availability of clothing. If you wish to give an outfit some snap, consider painting a pattern onto the clothes.

In photograph D, the figures (from right to left) are a 1920s flapper, a magic-user, and an Oriental monk. The flapper's outfit painted by my husband, is an example of a well-coordinated costume. There are four colors: lavender, pink, pearl white, and silver. Even the gun fits into the color scheme. He also painted the monk and gave it some interest by adding a yin-yang symbol on the back of its shirt. The magic-user's diamond pattern and bicolored hose are my attempt to suggest an elaborate court costume.

The hair and skin also affect your fig-



It's not just a game. It's an adventure.



The first in a series of modules based on TSR's Avatar Trilogy!


An evil army is marching on Shadowdale, home town of the party of adventurers. Naturally, the adventurers are up for the challenge, but they soon find themselves pawns in an even greater conflict.

All of the known gods, Good and Evil, have fallen. The adventurers are relying on YOU to do something about their problem.

Written by Ed Greenwood, author of the best selling FORGOTTEN REALSM™ novel, Spellfire.

Pick up your copy today . . . at your local toy, book, or hobby store!

FORGOTTEN REALMS and the TSR logo are trademarks owned by TSR, Inc. @1989 TSR, Inc. All Rights Reserved.



Who are they? You've never heard of us!

Well it's not surprising, we don't sell direct to the gaming public. It's a safe bet that you have dealt with us indirectly... if you play any of the following games (or any others) from the companies below. We supply all the shops listed and most other good games shops with all of these plus our own items such as: Games & Gaming, Dice, Gameplan pads and badges.

Advanced Dungeons & Dragons - Rolemaster - Teenage Mutant Ninja Turtles Chivalry & Sorcery . MegaTraveller . Supremacy . Battletech . Runequest Car Wars . Chill . Ghostbusters . The Willow Game . Star Wars . Cry Havoc Lone Wolf Adventures . Tunnels & Trolfs . Living Steel . The Morrow Project Thieves Guild . Harn . Star Fleet Battles Mercenaries, Spies & Private Eves Forgotten Realms . Middle Earth Role Playing . Robotech . . Space Opera Dreamlands - Twilight 2000 - Howling Wilderness - Espionage - Elfquest - Undead Mech Warrior • Star Trek: The Role Playing Game • Dark Emperor • Partisan Central America · Illuminati · Timemaster · Imperium Romanum · Star Warriors Cry Havec . Harnmaster . Highway Holocaust . Cyberg Commando . Paint Dragon Lance Space Master · Beyond The Supernatural · Year of the Phoenix Minas Tirith . Call of Cthulhu . 2300 AD . Harpoon . Legion of Superheroes Renegade Legion: Interceptor • Greyhawk Adventures • Sky Galleons of Mars Mutants Down Under · Invasion · Chieftain · Challenge · Team Yankee · Ninjas

Encounter Games 7 High Street Arcade Cardiff CF1 2BB (0222) 221159

The Model Shop 190-194 Station Road Harrow (01) 863 9788

Game Inc. 9 Frankfurt Gate Plymouth PL1 1QA (0752) 672149

Amazing 6 The Wardwick Derby (0322) 369165

The Model Shop 209 Deansgate Manchester M3 3NN (061) 834 3972

Trains & Things 170/172 Chorley New Road, Horwich BOLTON BL6 5QW

Vandrad 13 South Street Exmouth EX8 2SX (0395) 267734

Paperbook Back Shop Total Fantasy

33North Road Lancaster LA1 INS (0524) 382181 --

Total Fantasy Buckton's Yord Darlington DL3 70 (0325) 381686

Novel Ideas 172 Quarre Street Hamilton Lanarkshire ML3.6QR

Collector's Centre 34 St. Nicholas CHII Scarborough YOU 26'S (0723) 365221

Dungeon Games 78 George Street Hull HU1 3AA (0482) 29923

Pastimes 15 East Street Centre Southampton SO1 1HX (0244) 328802 (0703) 221789

Westgate Games 91 St. Dunstans Street Canterbury CT2 8AD (0227) 457257

Silver Court Shopping 6 Green Street

Centre, Silver Street Stockton Peterborough Role

Games. 135 Dogsthorpe Road Hammersmith Peterborough PET 3AJ London W6 9JC (0733) 312568

Gameskeeper 105 Cowley Road Oxford OX4 1HU (0865) 721348

Games Room 29e Ebn Hill Norwich (0603),628140

Toppers 24 Watergate Street Chester CH1 2LA

Books 'N' Stuff 65 Chinsworth Road Brampton Chesterfield Derby \$40 2AL

Games & Puzzles Cambridge CB2 3JU (0223) 355188

Games World 129 King Street (01) 7/91-4467

Tower Models 44 Cookston Street Blackpool FY1 3ED (0253) 23797

Role & Play (M&Ma Games), 4Bread Street Another World Wolverhampton (0902) 23006

War & Peace 8. Epper Orwell Street Ipswich IP4 1NN (0473) 58356

Ballards 54 Grosvenov Road Tunbridge Wells Kent (0892) 31803

The Roleplayer 2 Lord Byron Street Leicester LE2 6DU (0533) 707206.

Wonderworld 803 Christchurch Road Boscombe Bournemouth (0202) 422964

Medway Games Cntr. 294-6 High St. Chatham Ment ME4 4NR (0634) 814750

23 Silver Street Leicester LE1 5EU (0533) 515266

Swinton Models & Hobbies 207 Chorley Road Swinton M27 2AZ (061) 727 8151

Kings Lynn Model Centre 40 Norfolk Street Kings Lynn Norfolk PE30 1AH (0553)765755

Swansea Models & Hobbies, Plymouth St. Swansea SA1 3QQ (0792) 52877

Spirit Games 98 Station Street Burton-On-Trent Staffs (0283) 511293

The Kings Shilling 11/12 Antique City Market, 98 Wood St., London E17 (01) 520 4032

Fantasy World 10 Market Square Arcade, Hanley Stoke-On-Trent Staffs ST1 1NV (0782) 279294

Guardroom 38 West Street Dunstable Beds LU6 1TA (0582) 606041

Spirit Games 1st Floor, Croydon Indoor Mkt, Park St. Croydon CR0 1YD (01) 760 0078



TRADE ENQUIRIES ONLY

CHRIS HARVEY GAMES, PO Box 38, Bath Street, Walsalf WS1 3BY

FAX: 0922 721644



THIS SUMMER, IT WON'T BE THE WEATHER THAT MAKES YOU HOT.

It may reach the 100's this summer, but that's mild compared to this scorcher from SSI:

CURSE OF THE AZURE BONDS.

It's the sizzling sequel to POOL OF RADIANCE, the best-selling AD&D* roleplaying game from SSI.




Look for Curse or THE AZURE BONDS this summer at a store near you.

Available for most home computers.



ADMANCED DUNCACOPS & DEVICOPS, ADMD.
FORDOTTEN REALMS and the TSH large are trademarks
owned by and used under license from TSR, Inc.
01989 TSR, Inc. 01989 Shallings Simulations, Inc.
RI rights reserved.





ure's outfit and deserve special consideration. Both can have complex and subtle interplays of light and color, and it is impossible to paint in all such nuances. The trick is to capture the important highlights and shadows on the underlying muscles or waves of hair. There is a natural, curving flow to both hair and skin. If you want a natural look, remember that all their shades are rooted in brown. Pure colors are extremely rare (or nonexistent, such as a truly red redhead). It is hard to emulate the sheen of hair. I have found that the best solution is to use a very light shade of the basic color as a highlight. Photograph A shows examples of different skin tones and hair (fur and feathers are painted in the same manner.)

Intricate patterns are often incorporated into the skins or pelts of animals, and can be used to good effect on both natural animals and monsters. I had originally intended to paint the werewolf gray in photograph E. After examining photographs of real wolves, I was surprised to see how many of them have definite markings as opposed to a uniform gray coat. I changed my design, and now the werewolf has a much more interesting face done in black and beige. My husband borrowed the idea of a diamond pattern for the dinosaur's skin in photograph E from one of the newer books dinosaurs.

The paintings in it had been influenced by the incredible patterns found on many modern reptiles.

Colors help establish personality by biasing the viewer's reaction to the figure. Miniatures which have pleasant color schemes are appealing. Those that have garish or clashing color schemes are repulsive. The beholder, in photograph C has a wild mix of green, purple and pink splashed on in seemingly random fashion. This echoes the swirling motion of the appendages and bolsters the feeling of a creature which should not exist. The female elf next to it is easier to look at, though her color scheme is just as bright. This is partly because the colors are placed harmoniously way upon the figure.

This brings us to two other purposes of color: to unify and add balance to the figure. Colors establish the limits of the parts and draw them together into a unit separate from the environment. To accomplish this, I work in triangles of color. The bookcase in photograph F illustrates the technique. It is just a piece of furniture holding many unrelated objects, yet there are at least 10 triangles of color on it: The most noticeable triangle is the one of white. One point is the large white book, another point is the stack of scrolls, and the third is the skull on the black book on the lowest shelf. Another triangle is of blue. Its points are the horn,

Photograph D

the bright blue book on the lower shelf, and the dull blue book in the middle of the higher shelf. A third triangle is of green — and so on.

Colors make areas recede or dominate on the figure, and using this effect correctly gives it balance. In photograph C, the beholder's eye immediately draws attention despite its chaotic color scheme. This is because the iris is the only place where I use bright yellow. The eye provides a central point on which the viewer can focus. Another example is the dark outfit of the female ranger. The light hues of the hose and arms stand out against the brown, and they break up the somber tones. Both areas are more interesting because of the contrast produced. Always use colors to direct attention to the face. Whenever possible, start with lighter colors first. It is easier to paint from light to dark than vice versa if you make a mistake.

The final purpose of color is to create the illusion of light upon the figure and to aid the actual display light. Whatever you do, do not work against the real light. I have grown disenchanted with the quick method of creating shadows by painting the miniature with a diluted wash of black. It works, but it also dulls the colors and cuts down on the reflection of light off the surface. This technique is fine for figures which need to be finished in a hurry. Blacklining is much better for



Photograph F

competition-level figures because it brings out detail and colors. In blacklining, everything that casts a shadow is underlined with black or brown. It is tedious and time consuming, but the result is worth the trouble.

Besides helping the real light, color highlights point up the dominant features of the miniature. In photograph G, the metallic silver on the dragon does most of the reflective work. On the highest points, such as the shoulders and back of the neck, I still painted white to mimic the highlights of metal and help the dragon to appear truly silver. Note that the shadows

on the wings are not actually black, except those close to the bones.

They are blue in order to keep the white pure. Otherwise,



Photograph E





the skin would look gray in those areas. On the female magic-user, I have attempted to create the illusion of light coming from above. There are no shadows on her face, but there are deep shadows under her jaw line and collar bone. The folds of her dress and the top of the base are coated with a very light wash of white. Color highlights add sparkle to the figure's colors and help to make it beautiful.

I consider the blue-green dragon in photograph H my best effort so far at painting an effective figure. The fluid lines of the sculpture and the formal pose suggested to me an Oriental dragon performing a ceremonial dance, and I have tried to enhance this concept.

The palette is limited to ivory, orange, and varying shades of turquoise blue. The colors are placed in long vertical lines to echo the figure's graceful curves. I originally painted the wings orange, but that overbalanced the figure. I changed them to a greener shade of the blue-green. The belly color is reflected in the iris of the eye. The pupil is enormous, and the highlights around the eye are bright in order to enhance the expression of concentration and help the head dominate the belly. This same highlight is used on the scales to point up their pattern. The ivory on the back spikes, claws, and teeth unifies the figure by forming a triangle which is another pointer to the face. I used black on only the pupil and as blacklining in order to keep the colors bright and pure. Finally, the added base not only ensures the safety of the figure, but its diamond shape also moves the body's intensity toward the point on which the dragon's gaze is concentrated.

I find the dancing dragon satisfying because it looks the way I first pictured it in my head. This success in forming a physical version of my mental concept means I am moving up to a new plateau of effective figure painting. With practice, you can do the same.

Photograph H

Reading worth writing for.

The Consumer Information Catalog will enlighten you with over 200 federal consumer-oriented publications. Many are free and all are helpful. Get your free copy by writing—

Consumer Information Center
Dept. RW, Pueblo, Colorado 81009

U.S. General Services Administration







ornwoman crouched behind the skeletal stone outcropping, ignoring behind her the trembling form of Bird, her former childhood companion, and squinted up through the mountain mist. Like most of the Human Beings, neither had been on the mountain

before. Cornwoman had thought on it, had thought there might be valuable knowledge to be gotten here, but had still never made the attempt. She imagined she saw Night hiding there, in the space between the tall black pines, partially hidden by the narrow fingers of white — only a mist so thick and white could hide Night. For many of the Human Beings did not believe Night lived on the mountain, traveling down the rocky face narrowly like a snake, then expanding suddenly like a bat as it came into contact with the warm sky above the valley where the village lay, until it had covered the entire visible world with shadow.

What appeared to be Night between the pines moved. One edge of it glistened. Behind her Bird gasped, and despite herself Cornwoman felt bile coming into her throat. Raven's head peered out of the mist, and for a moment she though perhaps he had seen them. His black feathers were greasy with blood, and bits of entrail still clung to his beak and claws. Fully upright he was enormous, taller than three average-sized Human Beings.

Then as suddenly, Raven had disappeared into the mist again.

"Where was the child? I didn't see the child!" Bird whispered behind her, his voice still hoarse with fear.

Cornwoman silenced him by gripping his wrist roughly. She squeezed, restraining herself so that he would not whimper. He was really still a child himself, she reminded herself. She shouldn't have brought him along, even if he might help negotiating some of the cliffs. Of course, no one else would have gone with her. Only foolish Bird, in his awe and respect for her.

She slipped down to the base of the stones and, thinking of Lizard, let herself flow up the mountain in the stones' narrow shadow. Bird followed with much less skill but well enough that Cornwoman found herself excusing him his recklessness.

The tall trees stirred ahead as Raven — darker than shadow, darker than Night — moved through them. Ravenmocker. Deathkeeper. And somewhere with him, the lovely child, stolen prematurely from her sleep.

It was as much her fault as Bird's that Raven had abducted the child. The child's parents had died in a strange way; they had turned on one another in a delirium and practically torn each other apart. The villagers had wanted to kill the child, thinking the family tainted, but Cornwoman had intervened, and of course no one stopped her.

But she had been careless of her responsibility, too preoccupied with her meditations, her attempts to join with a pure animal past before the Human Beings had gone their separate path, to consider whether Bird was really capable of watching after a child. He'd turned his back briefly, in fact, to talk with some of the young village women. When he turned back the girl was gone, and a dark shadow, darker than anything he had ever seen before — it actu-

Cornwoman

by Steve Rasnic Tem

Illustrations by Kim Walter

ally seemed to soak up the light Bird had said - was drifting swiftly across Cornwoman's hut.

She'd felt the cold chill pass, even while in her meditations. She found herself gasping into wakefulness, then staggered out of the hut already knowing that Raven had taken the child and had a good start.

She'd felt his sharp beak against her cheek, his eye cool upon her. There was no mistaking him.

Cornwoman straightened and began ascending that rocky slope rapidly, the young man trailing behind her. She saw no need for caution now, for surely Raven knew they were following him. It was a measure of his arrogance that he did not lose them, as she knew he was quite capable. Like many of the old Animal People, he was prideful.

The mountain grew colder as they ascended, for not only Night and Raven but many other of the old Animal People lived here, ghosts of themselves — it was late for them. Cornwoman had sensed before that the old Animal People seemed to like the cold over the summers. And the mountain was a cold place. It was as if they linked those summers with an earlier time, when all animals were made large and they were alone in the world, playing or competing for dominion. This was a less active time; few saw them. Most animals now were smaller and lesser creatures than the Human Beings.

A stony ridge appeared to shudder in front of them. Cornwoman stopped and quieted Bird. Her eyes felt hard with seeing this ridge. Then it moved again, the gray stone expanding upwards, the rock ribs breathing out, unmistakable this time.

Cornwoman had started whispering his name when the Uk'ten' raised his gray stone head and began flowing toward them down the mountainside.

"Stone . . . moving like a stream . . ." Bird whispered h o a r s e l y .

As Uk'ten' grew closer his features became more distinct, his legs growing feet with clawed toes, heavy-lidded eyes and scales dissolving out of his rocky face and side.

"Quickly! His touch is deadly!" Cornwoman raced diagonally across the path of the Uk'ten', Bird straining to keep up with her as she leapt into a shallow, narrow ravine.

Bird leaned against the ravine wall, staring at Cornwoman with an animal fear in his features. It disgusted her to see this, and she turned away.

"Wait!" Bird cried. "You have the magic. Stop this dream!"

"But you brought the corn to the Human Beings! You do what others cannot!"

"The knowledge is not magic, nor does it come easy. I worked for it!"

"Stop this dream!" he cried, and Cornwoman saw the beginnings of madness in his eyes. And more than anything, more than Uk'ten' or Raven, madness frightened her.

She looked over the edge of the ravine. The Uk'ten' stood a few feet away, waiting for them. Its great orange tail lashed the ground, its twelve-horned head beat furi-

ously at the trees. And whatever it touched sizzled, smoked, and burned.

She reached into her pouch and began to pull out black feathers, greases.

"Yes, magic!" Bird cried.

"Disguise," she said calmly. She looked up at him with a sad face. "We grew up together. I would have thought . . ." She stopped when he held out his hand. The object was a flimsy knife of bone, crudely and badly made, much too thin to have any strength. "Put your toy away," she said, and began laying the things from her pouch out on the ground.

Cornwoman slipped out of the ravine like an early morning shadow rising with the fog. She knew how she must look to Bird, to Uk'ten' and it gave her satisfaction: her black feathers gleamed, her darkly painted body absorbing the light, killing the day. Bird would be amazed; he would never have recognized her. She seemed to walk with a different presence in her footsteps, the lift of her head. Her body appeared to have expanded, the dark makeup having given her the weight of Night, of the death-sleep itself. Of Raven.

The Uk'ten' stirred but slightly, waving his great head ponderously about. Cornwoman stepped dangerously close to his large, dull eyes, her tread heavy, sounding with more weight than her lithe frame could possibly have borne. The feathers fixed about her head made it appear as if swollen with darkness, with secrets imponderably ancient, great curtains of black between the bird songs of Raven.

Bird would almost be able to see the great orange beak of Raven, Cornwoman thought, speckled with blood and entrail. And the eyes, staring at him, staring at the Uk'ten', taking the entire world into that timeless gaze.

Uk'ten' remained still, as if waiting for some sign from her. She was aware of Bird's terror as she strode even closer, her great masked head seeming small against the Uk'ten's gray flank. She tilted the headmask slightly, then seemed to stare at the Uk'ten' from the short distance.

Then the Uk'ten' turned and crept up the side of the mountain, slumping to rest in its original place, where it again became as if part of the mountainside.

Bird started to run toward Cornwoman but stopped, her Raven visage frightening him. For she stood like Raven, breathed like him, even turned her head to stare silently at Bird as Raven would have done.

"You will never learn, my friend," she said to him quietly, sadly. "It is only magic because you do not understand. It is something which may always be between us, I fear," she said slowly, then began pulling Raven from her body and putting him away in her pouch. She helped Bird to his feet. "Raven does not believe we will succeed in following him. Like many of the old ones he is arrogant, and that will be his downfall."

They made their way up the remaining ridges with relatively little difficulty, their hardships limited to the physical strains imposed by the formidable climb itself. In some places they had to cross deep chasms or wedge their way upward within deep cracks in the monstrous stones. There were many things Bird had to learn in making the climb, but he learned quickly, and Cornwoman felt herself

softening again toward her childhood friend.

They passed Night on its journey down the mountain. It was dark, although not as dark as they had imagined, but very cold so near its home, and Bird shivered violently in its wake.

When they reached the top of the mountain they discovered that Night's departure had left a twilight of gray there, as if the soot of a badly burning campfire had filled the air, making their images fade and dim to the eye. They moved cautiously, pale shadows, to the rocks above a small amphitheater of stones. They heard thundering footsteps below, the snap of many enormous beaks, and the flap and clatter of great bird wings.

The two crept closer to the stones. Bird began to straighten, to look over one of the boulders, but Cornwoman pulled him back down. She pushed him to the side of one of the large stones and they peered around its base.

Great shadows within the amphitheater appeared to circle slowly, occasionally growing long wings which swept the sky above the dancing forms. After a time, Cornwoman could make out traces of an orange beak, a shining eye, and, in the midst of the darkly feathered bulks, the sleeping girl child.

"Are all these Raven?" Bird asked behind her. "There are so many; is this, too, part of his powers?"

"He sometimes has the Crows help him," Cornwoman said. "There are so many of the tribe of Human Beings in the world now, he cannot manage the deaths of all. That, too, will lead to his downfall, I think. His time is swiftly passing." She gestured toward the group of dark figures. "See there; he shows himself."

The great orange beak of Raven had risen out of the dark pool of feathers, followed by his large, dull eye. Bird gasped. Cornwoman started to caution him once again about his carelessness, but had to admit Bird's surprise was understandable. Despite herself, she too had been startled. Raven looked far more frightening than she could remember, even in her dream visions of him. As the dark purple-black feathers of the great Crows spun rapidly beneath him, faster and, faster, his giant head seemed to grow larger, soon rising far above the spinning feathers, his dull eye alight with fire.

"He sees us! He must!" Bird exclaimed beside her.
"No . . . I do not think so. He is blind to all when he dances his death ecstasy."

"Do we get the child now? Perhaps it is too late \dots if he dances?

"The child is safe for a time, I think," Cornwoman replied. "They are not ready yet to take her. Do not lose your courage now, friend."

Below them the Crows had stopped spinning and were slowly spreading out to either side of Raven. He stalked ponderously now the line of great preening birds, his huge neck bending side to side, beak flashing as he opened and closed it with a sharp clacking sound. Although the Crows were several hands taller than any Human Being, Raven was far taller than they.

"Look, the child. . . . How can she still sleep?" Bird pointed toward the small girl sleeping peacefully on several large leaves near the middle of the grouping.

"No ordinary sleep, friend, but the beginning of a sleep

without dream. We will need to move quickly."

The footing about the rim of the summit was loose, so they had to move with care. Below them the Crows were agitated, busily making ready their departure for the land of the dead. Fortunately, the clamor of these great old ones obscured any sound the pair might make as they maneuvered to a point closer in.

Cornwoman crept up beside a broad stone pillar and looked around its base. The Crows, and the child, were mere heartbeats away.

Several of the Crows had brought a basket and kicked it beside the sleeping girl with their large claws.

"That is to be the vessel for the little one's last journey," Cornwoman replied.

"We must do something!"

"Hold . . . " she said. The Crows picked up the child in their beaks, surprisingly gently, and laid her in the basket. Then they turned and began flapping their wings with a loud crying, lifting themselves up and down and turning black and purple heads from side to side in a kind of dance. "Now!" she whispered, and began racing toward the Crows' basket. She could feel Bird at her heels.

Cornwoman slipped into the basket and just as quickly was handing the girl child out to Bird. "Go!" she shouted.

"But you . . ."

"They would notice the loss of weight. Go!"

Bird looked at her solemnly, then thrust his flimsy bone weapon into her hand. "Here! You may need this!" he whispered harshly and, Cornwoman thought, with pride. Satisfied that Bird had turned and was following her orders, Cornwoman closed the lid.



After a few moments, Cornwoman felt the basket begin to move, first tilting up on one side and then the other, until with a wrench it was airborne. She looked beneath her and between the strands of reed could see an endless field of downy black. The Crows were carrying the basket on their overlapping wingtips.

And above her she could see the deeper black of Raven's own feathers, watching.

The basket rocked on its flying support until she was sickened, and sickened further by the stench of the Crows' wings.

She cracked the lid slightly and looked ahead of her. The sky was hazy; they were high above the mountain. Yet the mists here seemed part of their own mountain, a mountain of mists high in the air. The land of the dead.

Suddenly a great dull eye drifted past and Cornwoman eased the lid shut. Through the reeds she could see Raven's large form drifting back and forth a small distance from the basket, his great eye staring, beak clacking slowly.

He knows, she thought to herself.

Suddenly she was tumbling. The lid flew off the basket, and yet she knew instinctively to hold on to the basket itself, keeping herself inside with great difficulty.

She tumbled madly for what seemed hours, as if she were tumbling within one of her dreams, Crow cries surrounding her like a cloud. The Crows apparently did not understand Raven's action, had not as yet seen her, and were instinctively fighting him, keeping him away from the tumbling basket. Sometimes a Crow would slip under the basket to stop her rapid fall, and although they failed in these attempts, her headlong descent was slowed.

Occasionally, Raven's enormous dull eye would come and almost fill the opening of the basket, and she would kick out angrily, risking her leg when his beak was open. But the Crows soon had him away again, as she prepared for his next attack.

The mountainside came up swiftly, and it was only a last swing of the Crows, bumping the underside of the basket roughly, which prevented her being smashed into the rocks. But still she had tumbled out and seen the Crows eyeing her, now realizing their mistake. They flew off in a band, leaving Raven descending toward her in slow, easy spirals.

He glided to a spot a small distance away. His great dull eye seemed to swivel in his head independently before it fixed on her. Raven began to walk forward.

Even as she moved to escape, Raven slashed down with his beak, splintering the rock and making the mountain thunder. She tumbled over several fallen tree trunks, allowing their upright branches to give her some small protection from his wings, now flapping, their hard edges swinging dangerously close. The branches snapped one after the other under the weight of his wings, and Cornwoman was quickly forced to run again, starting back up the mountain slope.

Raven lifted a small distance into the air and flapped slowly, inexorably after her.

She dashed between two boulders as he swung low above her, his gigantic claws catching her hair. She ripped away-from him and squeezed between the walls of rock, only vaguely aware of the painful and bloody rending of hair from scalp. Then Cornwoman turned and faced Raven. An image from her dreams came back to her: facing the dark, slashing out at it with a gleaming weapon of purest white. The confrontation was inevitable then. There seemed no point in running in any case. The child was safe, and she found it distasteful to be ripped apart from behind.

She turned with a stick and jabbed it upwards between the two boulders. It caught Raven in the soft padding near one claw and he screeched, tilting his outstretched wings crazily.

He tumbled forward on the slope and lay still. Cornwoman ran from between the rocks, howling, the stick clutched in both hands raised above her head.

Foolish girl! she thought, even as Raven turned and snapped his beak around the stick, crunching it into several pieces. In her impatience — and fear, she admitted — she'd acted like some young hunter.

Raven's wings pushed back against the earth violently, quickly righting him. He screeched, and the closeness of his garbage-filled mouth sickened her. But she ran, her legs aching with the effort.

She was upon the narrow crevice before she saw it; it had already thrown her off balance. Cursing in an effort to wrest some advantage from the blunder, she twisted her body and fell almost backward into the crack. She immediately pushed herself as deeply as possible into the crack, scraping shoulders and thighs painfully in the process.

Raven's open beak suddenly filled the opening, his comparatively small tongue twirling into a blur as he screeched a high-pitched victory call. Cornwoman shuddered.

The beak, the dull eye, a massive claw inserted into the crack; Raven tried viciously to get at his victim. Cornwoman was scratched but remained safe within.

She felt foolish, She had behaved with no more expertise than her foolish friend Bird.

Cornwoman found herself reaching for his silly, thin bone knife. Gleaming white. Raven's cold, dull eye was above the crack.

She thrust upward with the bone into the soft eye. Cornwoman had to push Raven's body away from the crack to extricate herself. The body was heavy, and she struggled with it for some time. When she looked down at the old one's bloated form, the white bone knife still jutting from his ruined eye, she thought he seemed much smaller than before.

Bird's silly little knife, she thought. But sharp enough to destroy Raven.

"Arrogant One . . ." she whispered. "See where it has gotten you? Soon there will be no more of your kind to bother the weak Human Beings. You will be small, and they will hunt you. . . ."

It was a long trek back to her village, and Cornwoman thought she should begin it soon. But there was much to be learned from Raven's feathers, Raven's eye, and the juices from Raven's body.

She pulled the bone knife out of his eye and began dismembering this dream.

Steve Rasnic Tem recently won a 1988 British Fantasy Award for his short story "Leaks."



Drug smuggling. Gun running. High-tech weapons thefts. Web does it all. And they're doing it from a Caribbean island called San Cristobal. The Web Wars adventure trilogy takes you there.

Web of Deceit, a multiple-component sourcebook, kicks off the Web Wars trilogy. It introduces San Cristobal which boasts a huge Web base, a Communist government, Soviet missile emplacements, a thriving drug trade, piracy, and more.

Find out where Web's hideouts are. Get the inside scoop on the floor plans of "critical" buildings. It's all in this new adventure module from TSR.

Pick up your copy today!

Web of Deceit is available
now at your local toy, book
or hobby store.



CONVENTION CALENDAR

Convention Calendar Policies

This column is a service to our readers worldwide. Anyone may place a free listing for a game convention here, but the following guidelines **must** be observed.

In order to ensure that all convention listings contain accurate and timely information, all material should be either typed double-spaced or printed legibly on standard manuscript paper. The contents of each listing must be short, succinct, and under 150 words long.

The information given in the listing **must** include the following, in this order:

- 1. Convention title and dates held;
- 2. Site and location;
- 3. Guests of honor (if applicable);
- 4. Special events offered;
- 5. Registration fees or attendance requirements; and,
- Address(es) and telephone number(s) where additional information and confirmation can be obtained.

Convention flyers, newsletters, and other mass-mailed announcements will not be considered for use in this column; we prefer to see a cover letter with the announcement as well. No call-in listings are accepted. Unless stated otherwise, all dollar values given for U.S. and Canadian conventions are in U.S. currency.

WARNING: We are not responsible for incorrect information sent to us by convention staff members. Please check your convention listing carefully! Our wide circulation ensures that over a quarter of a million readers worldwide see each issue. Accurate information is your responsibility.

Copy deadlines are the last Monday of each month, two months prior to the onsale date of an issue. Thus, the copy deadline for the August issue is the last Monday of June. Announcements for North American and Pacific conventions must be mailed to: Convention Calendar, DRAGON® Magazine, P.O. Box 111, Lake Geneva WI 53147, U.S.A. Announcements for Europe must be posted an additional month before the deadline to: Convention Calendar, DRAGON® Magazine, TSR Limited, 120 Church End, Cherry Hinton, Cambridge CB1 3LB, United Kingdom.

If a convention listing must be changed because the convention has been cancelled, the dates have changed, or incorrect information has been printed, please contact us immediately. Most questions or changes should be directed to either Robin Jenkins or Roger E. Moore at TSR, Inc., (414) 246-3625 (U.S.A.). Questions or changes concerning European conventions should be directed to TSR Limited, (0223) 212517 (U.K.).

* indicates a Canadian convention.

* indicates a product produced by a company other than TSR, Inc. Most product names are trademarks owned by the companies publishing those products The use of the name of any product without mention of its trademark status should not be construed as a challenge to such status

MISCON 4, May 5-7

Science fiction, fantasy, and gaming will be the subjects of this convention, to be held at the Holiday Inn, 200 South Pattee Street in Missoula, Mont. Room rates are \$32.50 per night for single occupancy; call (406) 721-8550 to make reservations. Vonda McIntvre is author guest of honor; Dan Reeder is artist guest of honor; Glen (Scruffy) Hammer is fan guest of honor; and Ray Beauvais is gaming guest of honor. Events will include an art show, a masquerade party, original Japanimation, dances, SCA events, gaming, videos, writers' workshops, a computer room, an art gallery, a dealers' room, panels, and an auction. Membership rates are \$20 at the door; one-day memberships are \$12 at the door. Children under six years of age get in free with their parents; children 6-12 years of age get in for half price. Dealers' tables (6' × 2') may be purchased for \$40 (membership included). Write to: MISCON, Box 9363, Missoula MT 59807; or call: (406) 549-1435.

AMERICAN GAMES FAIR, date changed

This convention, originally scheduled for May 11-13, has been rescheduled for September 8-10, due to anticipated renovations at Madison Square Gardens.

LINCON 6, May 12-15

This gaming convention is one of the oldest and largest conventions in Sweden. It will be held at the Linköping Institute of Technology. Events include tournaments in the AD&D®, CALL OF CTHULHU*, PARANOIA*, CIVILIZATION*, DIPLOMACY*, and BATTLETECH* games. There will also be a fantasy miniaturespainting contest and dealers' rooms. Registration fees are 13 kronor at the door. Write to: Dragon's Den, P.O. Box 10031, S-58010 Linköping, SWEDEN.

NASHCON '89, May 12-14

Sponsored by HMGS-Midsouth and Games Extraordinaire, this miniatures-gaming convention will take place at the Music City Rodeway Inn in Nashville, Tenn. Special guests include Scott Bowden of Empire Games, Mark Blackmon of Empire Miniatures, Atley Turner of Frontier Miniatures, Richard Houston of Lyzard's Grin, RSM Ltd., Rudy Nelson (author of Garde du Corps), and Mark Campbell (author of Close Action). Historical-miniatures events will include Napoleonics, American Civil War, American Revolution and Colonial-era battles, as well as microarmor, Age of Sail, and ACW naval battles. Alternative gaming will include WARHAMMER* 40,000, WARHAMMER* FANTASY BATTLE, WARHAMMER* SIEGE, BATTLETECH*, and STAR FLEET BATTLES* events. Other features include seminars, a dealers' room, a game

auction, and a gamers' flea market. Registration is \$10 in advance and \$15 at the door. Hotel rates are \$42 a night; accommodations may be arranged through Games Extraordinaire. Write to: NASHCON '89, c/o Games Extraordinaire, 109 Donelson Pike, Nashville TN 37214; or call: (800) 777-GAME, toll-free.

THE INQUISITION, May 13-14

THE INQUISITION is the latest event produced by the Non-Fan Club of Wichita, Kans. It will be held at the Wichita Plaza Hotel (formerly the Holiday Inn Plaza) at 230 East Douglas in Wichita. The theme of THE INQUISITION is "Censorship in the Comic Industry." There will be a panel discussion both days devoted solely to the issue of censorship, pro and con. THE INQUISITION guests include: Donald Simpson, Reed Waller, and Kate Worely. Other activities include a game workshop, a costume contest, and a writing contest. A major city-wide spring celebration will also be starting, so there will be plenty to see and do this weekend. Preregistration is \$8 for both days. Send an SASE to: THE INQUISITION, Non-Fan Club, P.O. Box 8685, Wichita KS 67208.

BEACH TREK '89, May 19-21

This *Star Trek* convention will be held at the Holiday Inn Executive Center in Virginia Beach, Va. Guests include Walter Koenig, A. C. Crispin, and Bjo Trimble. Write to: BEACH TREK '89, c/o VISTA, P.O. Box 62854, Virginia Beach VA 23462.

CON WEST, May 19-21

This gaming convention will be held at St. John's College in Santa Fe, N. Mex. Featured events will include AD&D®, BATTLETECH*, WARHAMMER*, ROLEMASTER*, STAR FLEET BATTLES*, DIPLOMACY*, AIR SUPERIORITY*, RISK*, UP FRONT*, AXIS AND ALLIES*, CIVILIZATION*, SQUAD LEADER*, SUPREMACY*, PARANOIA*, STAR TREK*, PANZER GRUPPE*, and other games. Preregistration is \$9. At-the-door fees are \$13 for two days and \$10 for one. Send an SASE to: Christian Eddleman, 1160 Camino De La Cruz Blanca, Santa Fe NM 87501; or call him at: (505) 984-8554. Gamers may also call Luke Warren at: (505) 984-2063. When writing, please list the games you wish to play.

CON * CEPTION '89, May 20-21

The New England Games and Comics Club is proud to announce its 1989 CON*CEPTION, to be held at the Multi-Purpose Center in Lewiston, Maine. Guests will include Steve Stern Paul Pelletier, and Dan Cote from the internationally circulated Zen Comics. Events will include AD&D®, D&D® TOP SECRET/S.I.®, and MARVEL SUPER HEROES® games, along with TWILIGHT 2000*, VILLAINS AND VIGILANTES*, PLAY-DOH WARS, and many other events. Contests will include art, miniaturespainting, costume, and trivia events, with cash prizes awarded in several. Other features will include an art and game auction, and a large dealers' room. Preregistration is \$5 for NEGACC

STAR WARS

The Roleplaying Game

A Galaxy of ... Breathtaking Adventure

Explosive Confrontations

Daring Escapes

SCAVENGER HUNT

A New Star Wars Adventure!

A funny thing happened on the way to an ambush ... and now the largest pile of garbage in the galaxy stands between a Rebel strike team and the fate of secret Alliance sympathizers in this 40-page action-packed adventure! Includes a full-color, poster-sized map of the Imperial Lambia-class shuttle!

REBEL CHARACTERS

A New Star Wars Miniatures Set!

This boxed set of miniatures features 10 figures based upon character templates from the roleplaying game. These action-posed miniatures of favorite player characters include Minor Jedi. Gambler, Alien Student of the Force, Mon Calamari, Engineer, Kid, Wookiee, and Ewok figures, as well as statistics for use with Star Wars: The Roleplaying Game.

Now Available From

JEND GAMES

Honesdale, PA 18431

West End Games products are available at these and other fine book and hobby stores:

Campaign HQ 145 E. Little Creek Norfolk, VA 23505 804-583-9451

Gamesmanship 3333 Bristol St. Costa Mesa, CA 92626 714/557-2447 Honesdale Hobby & Craft 604 Main Street Honesdale, PA 18431 717/253-2257

The Game Castle 2514 East Chapman Ave. Fullerton, CA 92631 714/871-5800



members and \$7 for nonmembers; at-the-door fees are \$6 for NEGACC members and \$8 for nonmembers. Gaming sessions are \$3 each. Write to: NEGACC, c/o Sheldon T. Hussiere, Star Route Box 160, Poland Spring ME 04274; or call: (207) 998-2682.

ADVENTURE GAMEFEST '89, May 26-28

SKIRMISHES invites you to be their guest at their fifth-annual gaming extravaganza, ADVEN-TURE GAMEFEST '89, to be held over the Memorial Day weekend. This gaming event will be held at the Holiday Inn-Ashley Plaza Hotel in Tampa, Fla. Events will include AD&D®, TRAV-ELLER*, STAR FLEET BATTLES, CAR WARS*, BATTLETECH*, INTERCEPTOR*, and SEA-KRIEG* game, along with board gaming, a KILLER* tournament, dealers' tables, a miniatures-painting contest, and much more. Reservations may be made through the hotel by calling: (813) 223-1351. Room rates are \$50 for single to quad occupancy. Registration for the weekend is \$12 if mailed prior to May 10; otherwise, registration is \$18 at the door. Write to: SKIRMISHES, P.O. Box 2097, Winter Haven FL 33883; or call: (813) 293-7983.

GAMEATHON '89, May 26-28

Join the Schenectady Wargamer's Association for its 10th-annual charity convention held at the Studio of Bridge and Games at 1639 Eastern Parkway in Schenectady, N.Y. Charity-rated RPGA™ Network tournaments will be offered, including a new three-round AD&D® game event. There will be miniatures, role-playing, and board games; a costume contest; a games auction; and a banquet. Basic registration for the weekend is \$20. Write to: The Schenectady

Wargamer's Association, 1639 Eastern Parkway, Schenectady NY 12309; or call: (518) 346-3773.

GAMESCAUCUS II, May 26-29

TriGaming Associates will hold this convention at the Concord Hilton located at 1970 Diamond Boulevard in Concord, Calif. Special guest of honor will be Dave Arneson. Featured events will include AD&D®, D&D®, BATTLETECH*, CHAMPIONS*, TWILIGHT 2000*, WAR-HAMMER* 40,000, TAC AIR*, SEVENTH FLEET*, AXIS AND ALLIES*, and TALISMAN* games. Also featured will be 15mm and 25mm Ancients, Renaissance, World War II, and Modern miniatures events, worldwide DIPLOMACY* games, and more. For hotel reservations, call: (415) 827-2000. Be sure to mention TriGaming Associates or GAMESCAUCUS II to receive a special room rate. Registration for all three days is \$15 before May 1, or \$20 at the door. Singleday memberships are \$10 at the door. For convention registration or more information, write to: TriGaming Associates, P.O. Box 4867, Walnut Creek CA 94596-0867.

INTERDIMENSIONS I, May 26-28

This first science-fiction and gaming convention will be held at the Omni Netherland Hotel in downtown Cincinnati, Ohio. Sponsored by Keepers of the Balance, the events include RPGA™ Network tournaments, a miniaturespainting contest, panels, an art show, a costume contest, a banquet, and more. Guests of honor include Tim Zahn, RPGA™ Network coordinator Jean Rabe, and artist Gary M. Williams. Registration is \$20 at the door. One-day rates will be available. Volunteers and judges are needed. Send an SASE to: INTERDIMENSIONS I, P.O. Box

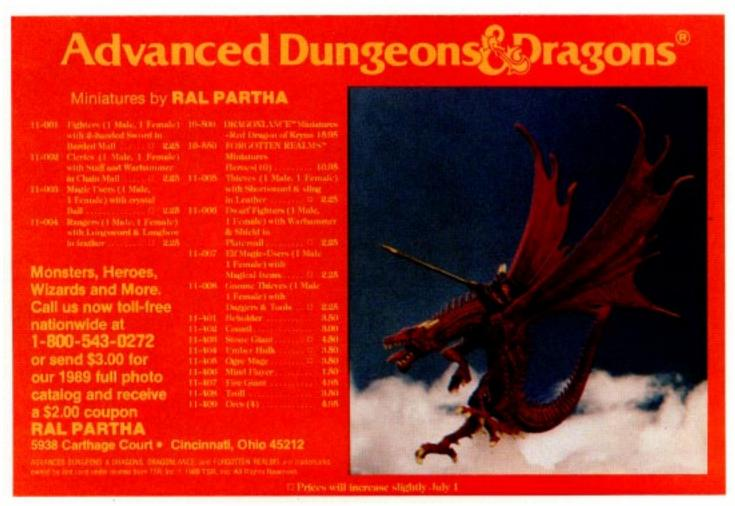
266, Batesville IN 47006-0266; or call: Robert Westerman any time after 7 PM EST at (812) 852-4542

LITTLE WARS '89, May 26-28

LITTLE WARS, one of the premier wargaming conventions, will be held in the Bone Convention Center on the Illinois State University campus in Normal, Ill. All major miniatures lines will be represented, mostly by the manufacturers. There will be over 100 open games, plus a National Team Ancients Championship sponsored by NASAMW. We are also pleased to host the National Pike and Shot Championship. This convention will be hosted by HMGS-Midwest and its affiliate, the Central Illinois Tabletop Warriors. Admission is \$6 per day or \$8 for the weekend. HMGS members receive a \$2 discount off the admission price. Write to: LITTLE WARS, c/o Todd Fisher, 6010 North Marmora, Chicago IL 60646.

V-CON 17, May 26-28

V-CON, Vancouver's annual science-fiction convention, will be held at the University of British Columbia campus in Vancouver, B.C. The theme of this year's convention is "Humor and Satire in Science Fiction." Guests of honor include Spider Robinson Robert Sheckley, and Bob Shaw. Events will include panel discussions, an art show, videos, gaming, a writers' workshop, a costume bacchanal and dance, a dealers' room, and "guerrilla" theater. Membership for the weekend is \$24 Canadian (\$20 U.S.) at the door. One-day memberships will be available at the door at a cost of \$10 Canadian for Friday or Sunday, and \$15 Canadian for Saturday. Room rates at Totem Residence will be \$26 Canadian



for a single and \$40 Canadian for a double. Write to: V-CON 17, PO. Box 48478, Bentall Centre, Vancouver, B.C., CANADA, V7X 1A2.

GLATHRICON '89, June 9-11

The Evansville Gaming Guild proudly presents GLATHRICON '89, which will be held at the Executive Inn in Evansville, Ind. Guests of honor include Greg Costikyan and artist Robert Daniels. RPGA™ Network Coordinator Jean Rabe will also be our guest. This gaming convention's RPGA™ Network games will include: AD&D® Feature, Masters, and Grand Masters tournaments; MARVEL SUPER HEROES® Feature and Masters tournaments; CHILL*, PARANOIA*, RUNEQUEST*, and CHAMPIONS* game events; and more. A special event at this year's convention is the Joe Martin tournament to benefit the American Cancer Society. There will also be an art show and auction, and a masquerade. Registration is \$16; one-day memberships are \$6. Registrations by mail must be received by May 25. Send an SASE to: Evansville Gaming Guild, P.O. Box 15414, Evansville IN 47716.

MOBI-CON '89, June 9-11

Mobile's convention for comic books and science-fiction and fantasy gaming will be held at the Days Inn Hotel at Airport Boulevard and I-65 in Mobile, Ala. Guest artists are Dave Dorman and Lurene Haines. Features include a dealers' room, movies, D&D® and TALISMAN* tournaments, and a games auction. Preregistration is \$12.50 until June 1; thereafter, it is \$15. One-day memberships are \$6 at the door. Write to: MOBI-CON, P.O. Box 161257, Mobile AL 36616; or call: (205) 661-4060.

ORGANIZED KAHN-FUSION I, June 10

This gaming convention will be held at the Central Penn Business School in Summerdale, Pa., across the river from the state capital. Events will run from 9 A.M. to 9 P.M. Activities will include role-playing, board, war, and miniatures games. In addition, there will be a small dealers' room, along with videos and other events. Registration by May 2 is \$3.99 for this one-day event; thereafter, the price is \$4.99. Write to: Games Only, 200 Third Street, New Cumberland PA 17070; or call: (717) 774-6676.

SAN ANTONIO FANFAIR, June 10-11

About 600-800 people will be in attendance for this two-day gaming festival, which will be held at a hotel yet to be announced. Features will include 60 dealers' tables, 15 guests, a video room, Japanimation, programming, gaming, an open con suite, a masquerade, an art show, filksinging, and more. Admission prices are \$5 for Saturday, \$4 for Sunday, or \$6 for both days. Write to: Bulldog Productions, PO. Box 820488, Dallas TX 75382; or call: (214) 349-3367.

KAMP KON ONE, June 16-18

Bring your sleeping roll and tent to a weekend of fun and role-playing games at KAMP KON ONE. Features will include Dealers' Table Avenue, unlimited gaming, costumes, and game demonstrations. Admission is \$7.50 in advance or \$10 at the gate. Bring your costume and your enthusiasm to this weekend of fun. Write to: KAMP KON ONE, c/o Roe's Haven, 11010 41st Drive NE, Marysville WA 98270; or call (206) 659-0502.

MICHICON GAMEFEST '89, June 16-18

About 2,000 gamers are expected to attend this three-day gaming convention, to be held in the Southfield Civic Center in Southfield, Mich.

There will be 60 board-game events, 60 miniatures events, and 25 role-playing events. In addition, there will be 35 dealers' booths, three used-games auctions, and a lot of open gaming. Advance admission is \$12 for all three days and \$7 for one day. Food and beverages will be sold at the convention. Preregistration information includes a list of all events, as well as a map of the convention site and several nearby motels and restaurants. The Southfield Civic Center is accessible via I-96, I-75, U.S. 10, and U.S. 29. Send an SASE to: Metro Detroit Gamers, P.O. Box 656, Wyandotte MI 48192. Call Barry Jensen during the day at: (313) 591-2300, ext. 325; for evening information, call Mike Bartnikowski at: (313) 928-7744; for dealer information, call Joe Tomassi at: (313) 382-1734.

MADISON GAME DAY, June 18

This one-day gaming event will take place at the Ramada Inn, 3841 East Washington Avenue, in Madison, Wis. Featured events will include: miniatures, role-playing, and board games; dealers, such as Pegasus Games, Wargame Room, and others; and other activities. Admission is \$3, with a \$1 charge per game played. Write to: Madison Gamers Association, c/o Nick Klapper, 1909 Heath Avenue, Madison WI 53704; or call him at: (608)249-3264.

NEW ORLEANS SCIENCE FICTION & FAN-TASY FESTIVAL '89, June 22-25

This year's convention will feature Anne Rice as guest of honor and J. K. Potter as artist guest of honor. Other guests will include: George R.R. Martin (producer, Beauty and the Beast), Melinda M. Snodgrass (story editor, Star Trek: The Next Generation), Denny O'Neil (senior editor, D.C. Comics), and many others. This convention will be held at the Bayou Plaza Hotel, 4040 Tulane Avenue, in New Orleans, La. (phone: (800) 421-4335). Events will include: 24-hour gaming, a costume contest, three-track programming, an art show and auction, a Saturday night dance, a 24-hour hospitality suite, a special charity event benefitting the Leukemia Foundation, a Friday night "Meet the Guests" party, movies and videos, and a large dealers' room. Registration is \$17.50 until May 1 and \$20 until June 1, Prices at the door may be slightly higher. Write to: THE NEW ORLEANS SCIENCE FICTION & FANTASY FESTIVAL, P.O. BOX 791089, New Orleans LA 70179-1089; or call: (504) 767-1432 or (504) 835-4314.

DEMICON, June 23-25

The Harford Adventure Society presents its first gaming convention, which will be held at

the Holiday Inn, located off I-95 and Route 22, in Aberdeen, Md. This convention will feature a large variety of games, including AD&D® games, war games, miniatures contests, and other role-playing games. Admission fees are \$15 if mailed before May 1, and \$20 at the door. Send an SASE to: DEMICON, c/o Harford Adventure Society, P.O. Box 1063, Aberdeen MD 21001. Please make checks payable to the Harford Adventure Society.

COLLECTOR'S EXPO, June 24

This collector's show will be held at the Rome Georgia Civic Center on Turner-McCall Boulevard (across from the Village Theatre) in Rome, Ga. Show hours are from 10 A.M. to 6 P.M. Events will include an AD&D® tournament; an ongoing DRAGONLANCE® board game; video showings of Star Trek bloopers, X-Men, and Teenage Mutant Ninja Turtles cartoons; an auction; and a special 50th-anniversary tribute to Batman. Admission to the show is \$1. There will be special workshops for comic-book collectors and baseball-card collectors. A miniatures-painting contest will be one of the show's highlights. Items available from the dealers will include comic books; baseball cards; games; miniatures; Star Trek, Dr. Who, and Blakes 7 memorabilia; Japanese animation; and artwork. Dealers' tables are limited to 15 eight-foot tables at \$30 each. Write to: Amazing World of Fantasy, 2518-C Shorter Avenue, Rome GA 30161; or call Dana Pinkard (show chairperson) at: (404) 235-2179; or Patrick Swinford at: (404) 234-5309.

L.A. ORIGINS '89, June 29-July 2

This gaming convention will feature all types of family, strategy and adventure board, role-playing, miniatures, and computer gaming. L.A. ORIGINS '89 will be held at the Los Angeles Airport Hilton Hotel. Bargains will be available at the flea markets, auctions, and exhibitors' area. Other events will include seminars, demonstrations, and special guests. Write to: STRA-TEGICON, P.O. Box 8399, Long Beach CA 90808; or call Diverse Talents at: (213) 420-3675.


Ω

THE FINAL FRONTIER

LEICESTER'S FINEST INDEPENDENT GAMES SHOP-TSR-Dungeons & Dragons FASA Minifigs Grenadier-Ral Partha Prince August Chaosium Avalon Hill-GDW-Fine Art Castings Metal Magic Verlinden Dice Paints Brushes-Huge stock of miniatures

•Mail Order Service Send SAE for Catalogue 29 St. Nicholas Place Leicester Tel-514347 43/44 Silver Arcade Leicester Tel-510775

DRAGONMIRTH



"You know, there's a lot to be said against progress. . . ."







"Just a quick question. . . . Where did you get that egg we had for breakfast?"







FORUM

Continued from page 8

yet to see a sign-language dictionary which includes signs for "thaumaturge," "necrophage," "Vulcan," or "remote-control guidance system," for example.

In the case of the physically impaired person who is wheelchair-bound but able to talk, acces sibility becomes an issue. Such things as getting into another player's house, apartment, or bathroom can become major obstacles. As in the

case of the blind player, I prefer to use the wheelchair-bound player's home as the meeting place for the gaming sessions. If forced to choose between the blind player's and physically impaired player's home (an unlikely situation, perhaps), I would rather play at the wheelchair-bound player's place; walkways will be well laid out because of the wheelchair, and the blind person should easily adapt to the new

Probably the most difficult person to accomodate is the physically impaired individual who is unable to use speech or sign language to communicate with the rest of the group. In this instance, a communication board or possibly an artificial voice is required. In any event, these

prosthetic communication devices show a wide range of sophistication and technology, ranging from homemade communication books containing commonly used words, phrases, or pictures, to voice-activated switches connected to light boards, where a light indicates the desired item, to computer-aided technology. In order for a disabled person to make use of most of these systems, a thorough understanding of the game to be played is required. The GM can then devise a queuing system that would allow the disabled person to participate. It is difficult to be more specific due to the variety of communication devices available, though I have come up with ways to allow people to play TSR's DUNGEONS & DRAGONS, FASA'S BATTLE-TECH™ and STAR TREK®, Steve Jackson Games' CAR WARS® and GURPS®, and Bard Games' TALISLANTA games by making relatively simple but time-consuming modifications to existing communication systems.

Having dealt with the mechanics of enabling people with a variety of disabilities to play roleplaying games, we come to the hard part - the successful integration of the atypical player into a group of "normal" gamers. With a blind, verbal/hearing impaired, or verbal/physical impaired player, integration is relatively easy because of the new player's ability to use language in a familiar manner when interacting with the other players. Of course, some modifications may be necessary, as in the case of a physically impaired person who wants to do his own dice rolling, for example. I have found it more difficult to have signing people join the group because of the need for an interpreter, and some people have felt uncomfortable because of not being unable to understand what



THE **GAMES SHOP**

Stockists of:

Citadel * Grenadier * Games Workshop * Dungeons & Dragons * Most RPGs & Supplements * Napoleonic * E.C.W. Medieval * Dixons Samurai * SF Figures and Vehicles * Boardgames

818 London Road., LEIGH-ON-SEA, Essex, U.K. Tel. Southend 73308

Open 9:30-1:30 and 2:30-5:30, Mon-Sat, Closed all day Wednesday.



TABLETOP GAMES 53 MANSFIELD ROAD, DAYBROOK. NOTTINGHAM , 16% P&P Min. 16p in U.K. 50p Surface Mail

Overseas: Add 60% for Air Mail

TABLETOP FANTASY A superb range of 25mm FANTASY figures (formerly ASGARD) now

produced by Tabletop. What we show here is only a very small proportion of our vast range of 15 & 25 mm FANTASY AND SCI FI FIGURES that we produce. Send for our free CATALOGUE if you doubt us.

DRAGONS

THE DRAGON 150mm high, 200mm long, 250mm wingspan a giant among Dragons £14.95

SEA DRAGON Sea Dragon holding Trident £4.50

YOUNG DRAGON A baby Dragon with wings spread £5.00

JUGGERNAUT A wingless Dragon Lizard advancing with sword £5.00

NEW NEW NEW NEW SET N° 3 THE MARKET PLACE

ODI II	J THE MARKET TOAK	
MP1	Covered Stall	£1.95
MP2	Open topped Stall	£1.50
MP3	Set of Scales	50 p
MP4	Pig Carcase	30 p
MP5	Sacks of Veg (3)	60p
MP6	Trays of Veg (3)	50 p
MP7	Bowls of Fruit & Onions	
	string	30p
MP8	Meat Joints (4)	30 p
MP9	Wine Merchant (as BR14) 50p
MP10	Apothecary	50p
MP11	Green Grocer	50 p
MP12	Butcher	50p.
MP13	Armourer	50p
MP14	Lord & Lady Strolling	95p
MP15	Dwarf Shopping	50p
MP16	Boy & Girl	50 p
MP17	Hunchback	50p
MP18	Old Woman with Parcel	50 p
MP19	Woman with girl	60p
MP20	One legged beggar	50 p
MP21	Thief	50 p
MP22	Man carrying basket	50p
MP23	Man carrying sack	50 p
MP24	Man carrying firewood	50p
MP25	Dog	30 p
MP26	Butcher chasing Dog	q08
MP27	Fortune teller	q 08

Please in	advancing mentioned about		
MP28 Blacksmith & Anvil 80p MP29 Forge 95p MP30 Deaths Head Fountain £1.95 MP31 Peasant + Pitchfork 50p MP32 Woman with Baby 50p MP33 Orc with child 60p MP34 Female Orc + Pram £1.25 MP35 Orc eating pie 60p MP36 Wagon only £1.95 MP37 Mule for wagon 75p MP38 Wagoneer 50p	M2a Ogre Std. £1.45 M3 Monster Rat 95p M4 Were Rat 95p M5 Young Dragon £5.00 M6 Large Rat 30p M7 Golem 50p M8 Gargoyle 75p	M27 Half Troll Chief £1.25 M31 Vampire 50p M34 Death Demon 95p M37 Frankensteins 75p M40 Troll Champion £2.50 M43 Griffon £2.50 M44 Djin £1.00 M57 Giant Wolf 75p M58 Wyvern £2.25 M59 Ape 95p	
MIN - SETS	M9 Harpy 75p M10 Giant Bat 45p M11 Salamander 40p	M60Weasel50pM62Giant Tick45pM64Land Dragon and	

U	•	M8	Gargoyle	75p	M59	Ape	95p	
Wagoneer	50p	M9	Harpy	75p	M60	Weasel	50p	
		M10	Giant Bat	45p	M62	Giant Tick	45p	
MIN - SETS		M11	Salamander	40p	M64	Land Dragon and		
Wine Merchant	£3.25	M12	Cockatrice	60p		Lizardman rider	£1.50	
Apothecary	£3.25	M13	Owl Bear	£1.25	M65	Flying Reptile with		
Grocer	£3.25	M14	Spectre	50p		Wraith rider	£2.75	
Butcher	£3.25	M15	Minotaur	95p	M66	Troll with club	95p	
The Armourer	£2.50	M16	Unicorn	75p	M69	Troll+Morningstar £1.00		
Blacksmith Shop	£3.95	M17	Basilisk	£1.00	M70	2-headed Ogre	£1.50	
The Dentist	£2.25	M18	Secrom	50p	M74	Water Elemental	£1.50	
Orc Family Outing	£2.25	M20	Sacrificial		M75	Huge Spider	50p	
Wagon Set	£3.95	l	Tree+Victim	£1.25	M77	Spider	30p	
		M21	Centaur	£1.50	M78	Armoured Rat	30p	
TTEMS SUTTABLE		M22	Oriental Ogre	£1.25	M81	Manticore	£3.50	
The Stocks	£1.50	TO	R 14 Whipping I	Post £1.7	5]	M85 Lord of Chaos	75p	
The Pillory	75p	TO	R15 The Slave	Market £2	.50	M86 Mounted Lord	£2.25	
Ducking Stool	£1.95					M92 Mounted Knig	ht£2.25	
	Wine Merchant Apothecary Grocer Butcher The Armourer Blacksmith Shop The Dentist Orc Family Outing Wagon Set ITEMS SUITABLE The Stocks The Pillory	Wagoneer 50p SETS Wine Merchant £3.25 Wine Merchant £3.25 Apothecary £3.25 Butcher £3.25 The Armourer £2.50 Blacksmith Shop £3.95 The Dentist £2.25 Orc Family Outing £2.25 Wagon Set £3.95 ITEMS SUITABLE The Stocks £1.50 The Pillory 75p	Wagoneer 50p M9 M9 M10 M11 M11 Wine Merchant £3.25 M12 Apothecary £3.25 M13 Grocer £3.25 M14 Butcher £3.25 M15 The Armourer £2.50 M16 Blacksmith Shop £3.95 M17 The Dentist £2.25 M18 Orc Family Outing £2.25 M20 Wagon Set £3.95 M21 ITEMS SUITABLE M22 The Stocks £1.50 TO The Pillory 75p TO	Magoneer Magoneer	Magoneer Sop M9 Harpy 75p	Magoneer Sop Magoneer Mag	Magoneer Magoneer	



is being said or signed — definitely a danger if one's character is being plotted against! Also, as mentioned earlier, signing might slow the game somewhat, especially if an interpreter is needed. The most difficult situation is having a nonverbal quadriplegic join the group because of the slowness of communication and the discomfort many people feel when being in the presence of someone so obviously impaired.

When preparing a group of naive players for the addition of a handicapped gamer, it is important to explain beforehand, as much as possible, the changes and adjustments that will have to

be made and why, and to validate the players' feelings, to let them know that it is okay to feel uncomfortable for a while when adjusting to the new player. I also encourage the group to ask the newcomer any questions they might have — they will not offend the new player, and if the question is too personal, it can always be refused. It never hurts to ask.

Personal experience has shown that it is possible, although occasionally difficult, to have atypical players become successful, positive additions to the group. All it takes is some time, forethought, and patience on the parts of all of

the people involved. Never make the assumption that physical inability means mental inability as

Bob Hempel Pullman WA

I was dismayed to find that the AD&D *Oriental Adventures* tome allowed only humans to be multiclassed. This restriction is acceptable for spirit folk and korobokuru, but hengeyokai cannot rise particularly high in level in anything and should be allowed to be multiclassed. This practice creates characters of greater interest and variety. Consider the following:

Shukenjawu jen: This multiclass gives the hengeyokai a broad range of spells. He must avoid killing and has to be chaotic good. All minimum scores and all restrictions regarding codes of conduct must be met. Hit points are good on the average.

Kensai/shukenja: This gives the hengeyokai spells in addition to good fighting abilities. However, the fighting abilities must only be used in self defense. A kensai/shukenja gains one-half normal experience points for killing and one-quarter experience points if his specialized weapon isn't used. The enhanced fighting abilities will probably be employed to subdue. The character must be lawful good; if he becomes a bushi, the shukenja class will be lost.

Armor and weapons for the above multiclasses may be employed freely, and experience is split evenly between the two classes. Again, these multiclasses apply only to hengeyokai.

P. Jones Hanwell, London, England



and

-A Rewarding Experience


••• Can be yours when you enter a true novice-level module for brand new role-playing game fans!!

This new module from TSR, *Gargoyle* gives first-time players a start in the oldest fantasy setting in gaming, the World of Greyhawk™.

The adventure starts as two gargoyles wake up to find that their wings have been stolen. They recruit a band of adventurers to get them back.

Playtested extensively by members of the ROLE-PLAYING GAME ASSOCIATION™ Network, this module comes highly recommended.

Gargoyle is on sale now at your local toy, book, or hobby store. Pick up your copy today!!



by TSR, Inc. ©1989 TSR, Inc. All Rights Reserved.



AMP ING one the 157 logic are housemark, of 130, Inc. #1983197, Inc. At Fights Reserved.


















WE HAVE BAD NEWS. THERE IS A



WELL, BEFORE I CAN RETURN TO MY WORLD AND TIME, WE MUST CHECK OUT THIS SITUATION... HOW COULD THAT STUPID LILLECH HAVE ANY KIND OF KNOWLEDGE? HE DID FAIL ASLEEP ON MY HEAD ONCE AND HE DID ACT VERY DIFFERENT AFTER THAT.



OH, MAN!, WHAT IF IT'S ALL MY FAULT...!'VE SCREWED UP THE PROPER DEVELOPMENT OF A WHOLE WORLD... MAYBE!!


















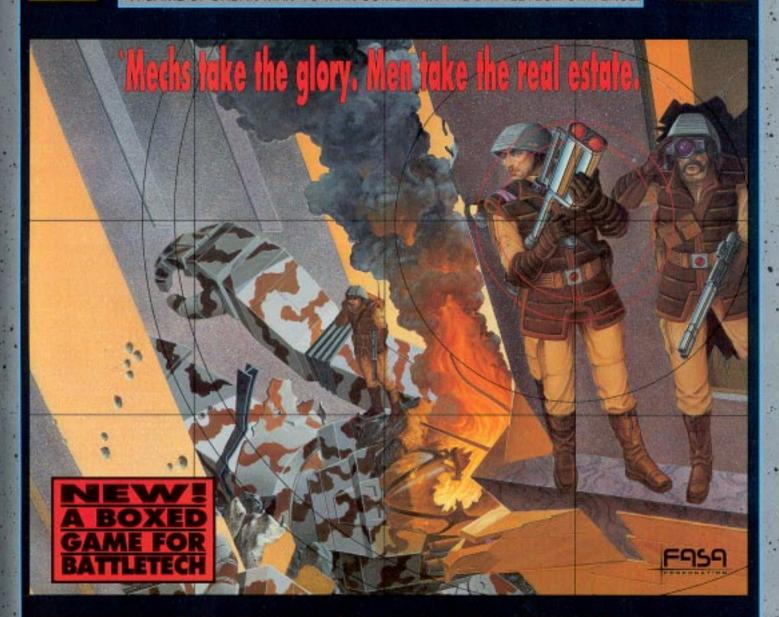
BECAME A FREELANCE ARTIST





ERATTLE TROOPS

A GAME OF URBAN MAN-TO-MAN COMBAT IN THE BATTLETECH UNIVERSE.



'Kick the Can' - slang for ambushing a 'Mech.

BattleTroops is the game of personal combat in the age of the 'Mech. A unique movement and action system can resolve large battles quickly and realistically. The game features all facets of combat in the BattleTech system, including man to man, man to 'Mech, man to vehicle, and the use of normal infantry, jump troops, gun emplacements, and heavy weapons.

Look for BattleTroops where you buy games!

BattleTack, BattleTroops, and 'Mech are trademarks of the FASA Corporation. © 1989 FASA Corporation All rights reserved. FASA Corporation, P.O. Box 6930, Chicago, IL 60680. FASA products are exclusively distributed by TM Games Chart House Station Road East Preston Littlehamton
- West Sussex BN16 3AG - England, and by JEDKO Games + 134 Cochranes Road - Moorobbin, Victoria - Australia 3189

TRUE LEADERS GO BY THE BOOK



with the new ADVANCED DUNGEONS & DRAGONS® 2nd Edition Dungeon Master's Guide from TSR.

After 10 years of player suggestions, along with new design mechanics, we've created the AD&D® 2nd Edition Dungeon Master's Guide that is sure to make you a better leader. It's easier to understand, filled with new information. and adaptable to all your current accessories and modules.

The AD&D 2nd Edition Dungeon Master's Guide is a must for new or experienced role-playing game fans, with dreams of becoming a masterful game leader. And it's a must for expanding the horizons of the AD&D game, the world's favorite role-playing game.

The Dungeon Master's Guide for the AD&D 2nd Edition game is available now, along with the new Player's Handbook at a book, toy or hobby store in your neighborhood.



AVAILABLE NOW!

